# ETSI EN 300 392-12-4 V1.4.1 (2016-07)



Terrestrial Trunked Radio (TETRA);
Voice plus Data (V+D);
Part 12: Supplementary services stage 3;
Sub-part 4: Call Forwarding (CF)

#### Reference

#### REN/TETRA-03229

#### Keywords

CF, late entry, radio, stage 3, supplementary service, TETRA, V+D

#### **ETSI**

650 Route des Lucioles F-06921 Sophia Antipolis Cedex - FRANCE

Tel.: +33 4 92 94 42 00 Fax: +33 4 93 65 47 16

Siret N° 348 623 562 00017 - NAF 742 C Association à but non lucratif enregistrée à la Sous-Préfecture de Grasse (06) N° 7803/88

### Important notice

The present document can be downloaded from: http://www.etsi.org/standards-search

The present document may be made available in electronic versions and/or in print. The content of any electronic and/or print versions of the present document shall not be modified without the prior written authorization of ETSI. In case of any existing or perceived difference in contents between such versions and/or in print, the only prevailing document is the print of the Portable Document Format (PDF) version kept on a specific network drive within ETSI Secretariat.

Users of the present document should be aware that the document may be subject to revision or change of status.

Information on the current status of this and other ETSI documents is available at

<a href="https://portal.etsi.org/TB/ETSIDeliverableStatus.aspx">https://portal.etsi.org/TB/ETSIDeliverableStatus.aspx</a>

If you find errors in the present document, please send your comment to one of the following services: https://portal.etsi.org/People/CommiteeSupportStaff.aspx

### Copyright Notification

No part may be reproduced or utilized in any form or by any means, electronic or mechanical, including photocopying and microfilm except as authorized by written permission of ETSI.

The content of the PDF version shall not be modified without the written authorization of ETSI.

The copyright and the foregoing restriction extend to reproduction in all media.

© European Telecommunications Standards Institute 2016.
All rights reserved.

**DECT**<sup>TM</sup>, **PLUGTESTS**<sup>TM</sup>, **UMTS**<sup>TM</sup> and the ETSI logo are Trade Marks of ETSI registered for the benefit of its Members. **3GPP**<sup>TM</sup> and **LTE**<sup>TM</sup> are Trade Marks of ETSI registered for the benefit of its Members and of the 3GPP Organizational Partners.

GSM® and the GSM logo are Trade Marks registered and owned by the GSM Association.

# Contents

Intelle	ectual Property Rights	9
Forew	vord	9
Moda	ıl verbs terminology	10
Introd	luction	11
1	Scope	12
2	References	12
2.1	Normative references	
2.2	Informative references	
3	Definitions, symbols and abbreviations	14
3.1	Definitions	
3.2	Symbols	
3.3	Abbreviations	
4	Signalling protocol for the support of SS-CF	
4.1	SS-CF description	
4.2	SS-CF services offered over the TNSS-SAP	
4.2.0	General	
4.2.1	ACTIVATE request	
4.2.2	ACTIVATE ACK indication	
4.2.3	DELETE request	
4.2.4	DELETE ACK indication	
4.2.5	DISABLE request	
4.2.6	DISABLE ACK indication	
4.2.7	ENABLE request	
4.2.8	ENABLE ACK indication	
4.2.9	INFORM2 indication	
4.2.10		
4.2.11		
4.2.12		
4.2.13	1	
4.2.14		
4.2.15	1	
4.2.16		
4.2.17	1	
4.2.18		
4.2.19	1	
4.2.20		
4.2.21	1	
4.2.22		
4.3	Parameter description	27
5	Signalling procedures for the support of SS-CF	29
5.1	SS-CF operational requirements	
5.1.1	Requirements on the originating SwMI	29
5.1.2	Requirements on the served user SwMI	
5.1.3	Requirements on the forwarded-to SwMI	
5.1.4	Requirements on the re-routeing SwMI	
5.1.5	Requirements on a forward switching SwMI	
5.1.6	Requirements on the served or authorized user visited SwMI	
5.2	SS-CF Coding requirements	
5.2.1	SS-CF PDUs	
5.2.1.0		
5.2.1.1		
5.2.1.2		
5.2.1.3		

5.2.1.4	DELETE ACK PDU	33
5.2.1.5	DISABLE PDU	33
5.2.1.6	DISABLE ACK PDU	
5.2.1.7	ENABLE PDU	35
5.2.1.8	ENABLE ACK	35
5.2.1.9	INFORM2 PDU	
5.2.1.10	INFORM4 PDU	36
5.2.1.11	INFORM5 PDU	37
5.2.1.12	INFORM8 PDU	38
5.2.1.13	INFORM9 PDU	38
5.2.1.14	INTERROGATE PDU	
5.2.1.15	INTERROGATE ACK PDU	40
5.2.1.16	INTERROGATE2 PDU	40
5.2.1.17	INTERROGATE2 ACK PDU	41
5.2.1.18	REPORT PDU	41
5.2.1.19	CHANGE ACTIVATION PDU	42
5.2.1.20	CHANGE ACTIVATION ACK PDU	42
5.2.1.21	PARAMETERISE PDU	43
5.2.1.22	PARAMETERISE ACK PDU	44
5.2.1.23	INTERROGATE STATUS PDU	44
5.2.1.24	INTERROGATE STATUS ACK PDU	45
5.2.2	TETRA PDU information element coding	45
5.2.2.1	Accept/reject	45
5.2.2.1a	Activated forwarding types and basic services	46
5.2.2.2	Activating/activation changing/deleting/parameterising user type	46
5.2.2.2a	Activation/deactivation	
5.2.2.3	Activation by served user	46
5.2.2.4	Addressing information elements	46
5.2.2.4.1	General on addresses	46
5.2.2.4.2	Address type of the authorized user	
5.2.2.4.3	Address type of the forwarded-to user	
5.2.2.4.4	Address type of the last forwarding user	
5.2.2.4.5	Address type of the originally called user	
5.2.2.4.6	Address type of the served user	
5.2.2.5	Basic service information.	
5.2.2.6	CF-PDU type	49
5.2.2.7	Enabled authorized user definition	
5.2.2.8	External subscriber number	
5.2.2.9	External subscriber number digit	50
5.2.2.10	Forwarded-to definition	
5.2.2.10a	Forwarded-to user address	51
5.2.2.10b	Forwarding types and basic services	52
5.2.2.10c	Forwarding types and basic services present	
5.2.2.11	Forwarding types	52
5.2.2.11a	Interrogating user type	
5.2.2.12	Invoked call forwarding type	
5.2.2.13	Last forwarding type	
5.2.2.14	Number of external subscriber number digits	
5.2.2.15	Original forwarding type	
5.2.2.15a	Parameters addition/removal	
5.2.2.16	Reject cause	
5.2.2.17	Served user definition	
5.2.2.18	SS-CF invocation counter	
5.2.2.19	SS type	
5.2.3	Additional coding requirements over the ISI	
5.3	SS-CF State Definitions	
5.3.1	General on state definitions	
5.3.2	States at the calling user MS	
5.3.3	States at the originating SwMI	
5.3.4	States at the Served User MS	
5.3.5	States at the served user SwMI	
5.3.6	States at the forwarded-to user MS	

5.3.7	States at the forwarded-to SwMI	57
5.3.8	States at the re-routeing SwMI	58
5.3.9	States at the authorized user MS	58
5.3.10	States at the Activating SwMI	58
5.3.11	States at the deactivating user MS	
5.3.12	States at the deactivating SwMI	58
5.3.13	States at the interrogating user MS	
5.3.14	States at the interrogating SwMI	
5.4	SS-CF signalling procedures	
5.4.1	Actions at MSs	
5.4.1.1	Activation requesting user MS	
5.4.1.1.1	Normal operation	
5.4.1.1.2	Exceptional procedures	
5.4.1.2	Deletion requesting user MS	
5.4.1.2.1	Normal operation for served or authorized user MS	
5.4.1.2.2	Exceptional procedures for served or authorized user MS	
5.4.1.2.3	Normal operation for forwarded-to user MS	
5.4.1.2.4	Exceptional procedures for forwarded-to user MS	
5.4.1.3	Interrogation requesting user MS	
5.4.1.3.1	Normal operation of interrogation	
5.4.1.3.2	Exceptional procedures for interrogation services	
5.4.1.4	Interrogation requesting forwarded-to user MS	
5.4.1.4.1	Normal operation of interrogation	
5.4.1.4.2	Exceptional procedures for interrogation	
5.4.1.5	Unsolicited indication to the served user	
5.4.1.6	Invocation and operation at MS	
5.4.1.6.1	General on SS-CF invocation indications	
5.4.1.6.2 5.4.1.6.3	Notification to the calling user	
5.4.1.6.4	Additional indication to the calling user  Notification to the forwarded-to user	
5.4.1.6.4	Additional indication to the forwarded-to user	
5.4.1.6.6	Identification of the forwarded-to user to the calling user	
5.4.1.7	Reminder notification to the served user	
5.4.1.7.1	Normal operation	
5.4.1.7.2	Exceptional procedures.	
5.4.1.8	Parameterise requesting user MS	
5.4.1.8.1	Normal operation.	
5.4.1.8.2	Exceptional procedures.	
5.4.1.9	Change activation requesting user MS	
5.4.1.9.1	Normal operation	
5.4.1.9.2	Exceptional procedures	
5.4.1.10	Disable requesting user MS	
5.4.1.10.1	Normal operation	63
5.4.1.10.2	Exceptional procedures	63
5.4.1.11	Enable requesting user MS	63
5.4.1.11.1	1	
5.4.1.11.2	Exceptional procedures	63
5.4.2	Actions at the originating SwMI	
5.4.2.1	General requirements	
5.4.2.2	Normal Procedure	
5.4.2.3	Exceptional Procedures	
5.4.3	Actions at the served user home SwMI	
5.4.3.1	Normal Procedure	
5.4.3.1.1	Activation	
5.4.3.1.2	Deletion	
5.4.3.1.3	Interrogation	
5.4.3.1.4	Invocation and operation	
5.4.3.1.5	Reminder notification to the served user	
5.4.3.1.6	Parameterise	
5.4.3.1.7	Change activation	
5.4.3.1.8 5.4.3.1.9	Disabling Enabling	
J.4. J. L.Y	E014D11119	

5.4.3.2	Exceptional Procedures	
5.4.3.2.1	Activation	
5.4.3.2.2	Deletion	
5.4.3.2.3	Interrogation	
5.4.3.2.4	Invocation	68
5.4.3.2.5	Parameterise	
5.4.3.2.6	Change activation	
5.4.3.2.7	Disabling	
5.4.3.2.8	Enabling	
5.4.4	Actions at the Forwarding SwMI	
5.4.4.1	Functionalities in the case of call forwarding by re-routeing	
5.4.4.2	Functionalities in the case of call forwarding by forward switching	
5.4.4.3	Normal procedure	
5.4.4.4	Exceptional procedures	
5.4.5	Procedures at the forwarded-to SwMI	
5.4.5.1	Normal procedure on invocation	
5.4.5.2	Exceptional Procedures	
5.4.6	Procedures at the served or authorized user visited SwMI	
5.4.6.1	Normal Procedure	
5.4.6.2	Exceptional Procedures	
5.4.7	Protocol for SS-CF invocation counter	
5.5	Interworking	
5.6	Protocol Interactions between SS-CF and other SSs and ANFs	
5.6.1	Interactions with Ambience Listening (SS-AL)	
5.6.2	Interactions with Call Authorized by Dispatcher (SS-CAD)	
5.6.3	Other protocol interactions of SS-CFU	
5.6.3.1	Interaction with Completion of Call to Busy Subscriber (SS-CCBS)	
5.6.3.1.0	General	
5.6.3.1.1	Originating SwMI procedures for invoking CCBS at a CFU forwarded-to user	
5.6.3.1.2	Originating SwMI procedures if CFU is activated by SS-CCBS user A	
5.6.3.1.3	Terminating SwMI procedures if CFU is activated by user B after CCBS has been invoked	71
5.6.3.2	Interaction with Completion of Calls on No Reply (SS-CCNR)	
5.6.3.2.0	General	
5.6.3.2.1	Originating SwMI procedures for invoking CCNR at a CFU diverted-to user	
5.6.3.2.2	Originating SwMI procedures if CFU is activated by SS-CCNR user A	
5.6.3.2.3	Terminating PINX procedures if CFU is activated by user B after CCNR has been invoked	
5.6.3.3	Interaction with Call Forwarding Busy (SS-CFB)	
5.6.3.4	Interaction with Call Forwarding No Reply (SS-CFNR)	
5.6.4	Protocol interactions of SS-CFB	
5.6.4.1	Interaction with Completion of Calls to Busy Subscriber (SS-CCBS)	
5.6.4.1.0	General	
5.6.4.1.1	Originating SwMI procedures for invoking CCBS at a CFB diverted-to user	
5.6.4.1.2	Originating SwMI procedures if CFB is activated by SS-CCBS user A	
5.6.4.1.3	Terminating SwMI procedures if CFB is activated by user B after CCBS has been invoked	
5.6.4.2	Interaction with Completion of Calls on No Reply (SS-CCNR)	
5.6.4.2.0	General	
5.6.4.2.1	Originating SwMI procedures for invoking CCNR at a CFB diverted-to user	
5.6.4.2.2	Originating SwMI procedures if CFB is activated by SS-CCNR user A	
5.6.4.2.3	Terminating SwMI procedures if CFB is activated by user B after CCNR has been invoked	
5.6.4.3	Interaction with Call Forwarding Unconditional (SS-CFU)	
5.6.4.4 5.6.4.5	Interaction with Call Waiting (SS-CW)	
5.6.5	Protocol interactions of SS-CFNRy	
5.6.5.1	Interaction with Completion of Calls to Busy Subscriber (SS-CCBS)	
5.6.5.1 5.6.5.2	Interaction with Completion of Calls on No Reply (SS-CCNR)	
5.6.5.2.0	General	
5.6.5.2.1	Originating SwMI procedures for invoking CCNR at a CFNR diverted-to user	
5.6.5.2.2	Originating SwMI procedures if CFNR is activated by SS-CCNR user A	
5.6.5.2.3	Terminating SwMI procedures if CFNR is activated by user B after CCNR has been invoked	
5.6.5.3	Interaction with Call Forwarding Unconditional (SS-CFU)	
5.6.5.4	Interaction with Call Forwarding Busy (SS-CFB)	
5.6.5. <del>4</del> 5.6.6	Other protocol interactions of SS_CENRC	/ <del>1</del> 7/1

5.6.6.0	General	74
5.6.6.1	Protocol interactions of SS-CFNRc in the case of early CFNRc	74
5.6.6.2	Protocol interactions of SS-CFNRc in the case of late CFNRc	74
5.6.7	Protocol interactions of SS-CF with ANF-Inter-System-Interface Individual Call (ANF-ISIIC)	75
5.6.7.1	General on interactions	
5.6.7.2	Interactions of SS-CFU with ANF-ISIIC	
5.6.7.3	Interactions of SS-CFNRc with ANF-ISIIC	
5.6.7.4	Interactions of SS-CFB and SS-CFNRy with ANF-ISIIC	
5.6.8	Protocol Interactions of SS-CF with ANF Group Call	
5.6.8.0	General	
5.6.8.1	Protocol interactions of SS-CFU with ANF-ISIGC	
5.6.8.2	Protocol interactions of SS-CFB with ANF-ISIGC	
5.6.9	Protocol Interactions of SS-CF with ANF-SDS	
5.6.10	Protocol interactions of SS-CF with ANF Mobility Management	
5.6.10.0	General	
5.6.10.1	Protocol interactions of SS-CFU, early SS-CFB and early SS-CFNRc with ANF-MM	
5.6.10.2	Protocol interactions of late SS-CFB, SS-CFNRy and SS-CFNRc with ANF-MM	
5.6.10.2.1	5 · · · · · · · · · · · · · · · · · · ·	
5.6.10.2.2 5.6.10.2.3	e e e e e e e e e e e e e e e e e e e	
5.6.10.2.3	Interaction with SS-CF at call restoration	
5.7	SS-CF parameter values (timers)	
5.8	Support of SDS and STATUS	
5.0	Support of SDS and STAT CO	
Annex A	(informative): Interactions of SS-CFB and SS-CFNRy with ANF-ISIIC	82
A.1 Int	teractions of SS-CFB and SS-CFNRy with ANF-ISIIC	92
A.I III	teractions of SS-CFD and SS-CFNRY with ANT-ISHC	02
A.2 Int	teractions	82
A.2.1	Interactions of late SS-CFB and SS-CFNRy with ANF-ISIIC	82
A.2.2	Protocol interactions in cases 1, 10 and 11	85
A.2.2.1	General on cases 1, 10 and 11	
A.2.2.2	Case 1	85
A.2.2.3	Case 10	86
A.2.2.4	Case 11	
A.2.3	Protocol interactions affecting the called/served user	
A.2.3.1	General	
A.2.3.2	Case 2	
A.2.3.3	Case 4	
A.2.3.4	Case 5	
A.2.3.5	Case 7	
A.2.4 A.2.4.1	Protocol interactions affecting the forwarded-to user	
A.2.4.1 A.2.4.2	General	
A.2.4.2 A.2.4.3	Case 6	
A.2.4.4	Case 8	
A.2.4.5	Case 9	
A.2.4.6	Case 12	
11.2	0.450 12	
Annex B	Interworking with other networks	103
B.1 Pr	ocedures for interworking with public ISDNs	103
B.1.1	Actions at an incoming gateway SwMI	
B.1.2	Actions at an outgoing gateway SwMI	
B.1.3	Procedures where a call from the public ISDN is forwarded within or beyond TETRA	
B.1.3.1	Normal operation	
B.1.3.2	Exceptional procedures	
B.1.3.3	Presentation of a forwarded call from a public ISDN to the TETRA network	
B.1.3.3.1	Normal operation	
B.1.3.3.2	Exceptional procedures	
B.1.4	Procedures where a call from the TETRA network is forwarded within or beyond the public ISDN	
B.1.5	Presentation of a forwarded call from a TETRA network to the public ISDN	
B.1.5.1	Normal operation	105

B.1.5.2		dures	
B.1.6		all from the public ISDN is forwarded within or beyond the TETRA network and	
D 1 6 1		tes place in the public ISDN	
B.1.6.1			
B.1.6.2		dures	
B.1.7	Procedures where a c	all from the public ISDN to the TETRA network is forwarded by the public ISDN	1108
B.2 S		working with non-ISDNs	
B.2.1		ng on incoming calls	
B.2.2	Impact of interworking	ng on outgoing calls	109
Annex (	C (normative):	SS-CF profile for mobility management	110
C.1 Pr	ofile exchange		110
C.2 Pr	ofile definitions		110
C.2.1		ofiles	
C.2.1		onics .	
C.2.2.1		JECT PDU	
C.2.2.1		DATE PDU	
C.2.2.3		DATE RESPONSE PDU	
C.2.3		definitions	
C.2.3.1		rofile info	
C.2.3.2		nigration profile (original and temporary)	
C.2.3.3		agration prome (original and temporal)	
C.2.3.4	V 1		
C.2.3.5			
C.2.3.6		sponse	
C.2.3.7		ile (original)	
C.2.3.8		ile response (temporary)	
C.2.3.9		se status	
C.2.3.10		indicator	
C.2.3.11		S	
C.2.3.12	SS-status		115
C.2.3.13			
C.2.3.14			
C.2.3.14.		on original profile	
C.2.3.14.		user migration information PDU	
C.2.3.14.		ll forwarding types information element content	
Annex I	O (informative):	Specification and Description Language (SDL) representation of procedures	118
Annex I	E (informative):	Bibliography	
	F (informative):	Change Requests	
History.			122

# Intellectual Property Rights

IPRs essential or potentially essential to the present document may have been declared to ETSI. The information pertaining to these essential IPRs, if any, is publicly available for **ETSI members and non-members**, and can be found in ETSI SR 000 314: "Intellectual Property Rights (IPRs); Essential, or potentially Essential, IPRs notified to ETSI in respect of ETSI standards", which is available from the ETSI Secretariat. Latest updates are available on the ETSI Web server (https://ipr.etsi.org/).

Pursuant to the ETSI IPR Policy, no investigation, including IPR searches, has been carried out by ETSI. No guarantee can be given as to the existence of other IPRs not referenced in ETSI SR 000 314 (or the updates on the ETSI Web server) which are, or may be, or may become, essential to the present document.

# **Foreword**

This European Standard (EN) has been produced by ETSI Technical Committee TETRA and Critical Communications Evolution (TCCE).

The present document is part 12, sub-part 4 of a multi-part deliverable covering Voice plus Data (V+D), as identified below:

```
ETSI EN 300 392-1:
                       "General network design";
ETSI EN 300 392-2:
                       "Air Interface (AI)";
ETSI EN 300 392-3:
                       "Interworking at the Inter-System Interface (ISI)";
ETSI ETS 300 392-4:
                       "Gateways basic operation";
ETSI EN 300 392-5:
                       "Peripheral Equipment Interface (PEI)";
ETSI EN 300 392-7:
                       "Security";
ETSI EN 300 392-9:
                       "General requirements for supplementary services";
ETSI EN 300 392-10:
                       "Supplementary services stage 1";
ETSI EN 300 392-11:
                      "Supplementary services stage 2";
ETSI EN 300 392-12: "Supplementary services stage 3";
   ETSI EN 300 392-12-1:
                             "Call Identification (CI)";
   ETSI ETS 300 392-12-2:
                             "Call Report (CR)";
   ETSI EN 300 392-12-3:
                             "Talking Party Identification (TPI)";
   ETSI EN 300 392-12-4:
                             "Call Forwarding (CF)";
   ETSI ETS 300 392-12-5:
                             "List Search Call (LSC)";
   ETSI EN 300 392-12-6:
                             "Call Authorized by Dispatcher (CAD)";
   ETSI ETS 300 392-12-7:
                             "Short Number Addressing (SNA)";
   ETSI EN 300 392-12-8:
                             "Area Selection (AS)";
   ETSI ETS 300 392-12-9:
                             "Access Priority (AP)";
   ETSI EN 300 392-12-10:
                            "Priority Call (PC)";
   ETSI ETS 300 392-12-11: "Call Waiting (CW)";
   ETSI EN 300 392-12-12: "Call Hold (HOLD)":
```

```
"Call Completion to Busy Subscriber (CCBS)";
   ETSI EN 300 392-12-13:
   ETSI EN 300 392-12-14:
                             "Late Entry (LE)";
                             "Pre-emptive Priority Call (PPC)";
   ETSI EN 300 392-12-16:
   ETSI EN 300 392-12-17:
                             "Include Call (IC)";
   ETSI EN 300 392-12-18:
                             "Barring of Outgoing Calls (BOC)";
   ETSI EN 300 392-12-19:
                             "Barring of Incoming Calls (BIC)";
   ETSI EN 300 392-12-20:
                             "Discreet Listening (DL)";
   ETSI EN 300 392-12-21:
                             "Ambience Listening (AL)";
   ETSI EN 300 392-12-22:
                             "Dynamic Group Number Assignment (DGNA)";
   ETSI EN 300 392-12-23:
                             "Call Completion on No Reply (CCNR)";
   ETSI ETS 300 392-12-24: "Call Retention (CRT)";
ETSI ETS 300 392-13: "SDL model of the Air Interface (AI)";
ETSI ETS 300 392-14: "Protocol Implementation Conformance Statement (PICS) proforma specification";
ETSI TS 100 392-15:
                       "TETRA frequency bands, duplex spacings and channel numbering";
ETSI TS 100 392-16:
                       "Network Performance Metrics";
ETSI TR 100 392-17:
                      "TETRA V+D and DMO specifications";
ETSI TS 100 392-18:
                      "Air interface optimized applications".
   NOTE 1: Part 3, sub-parts 6 and 7 (Speech format implementation), part 4, sub-part 3 (Data networks gateway),
             part 10, sub-part 15 (Transfer of control), part 13 (SDL) and part 14 (PICS) of this multi-part deliverable
```

are in status "historical" and are not maintained.

NOTE 2: Some parts are also published as Technical Specifications such as TS 100 392-2 and those may be the latest version of the document.

National transposition dates		
Date of adoption of this EN:	12 July 2016	
Date of latest announcement of this EN (doa):	31 October 2016	
Date of latest publication of new National Standard or endorsement of this EN (dop/e):	30 April 2017	
Date of withdrawal of any conflicting National Standard (dow):	30 April 2017	

# Modal verbs terminology

In the present document "shall", "shall not", "should", "should not", "may", "need not", "will", "will not", "can" and "cannot" are to be interpreted as described in clause 3.2 of the <u>ETSI Drafting Rules</u> (Verbal forms for the expression of provisions).

<sup>&</sup>quot;must" and "must not" are NOT allowed in ETSI deliverables except when used in direct citation.

# Introduction

The supplementary service stage 3 description is preceded by the stage 1 [2] and the stage 2 [3] description of the service, according to the method described in Recommendation ITU-T I.130 [i.4]. The stage 1 description specifies the service from the user's point of view. The stage 2 description identifies the functional capabilities of each SS and the information flows needed to support the supplementary service as specified in its stage 1 description. The present stage 3 description specifies the protocols at the air interface and at the various Inter-System Interfaces (ISI) to support each Supplementary Service.

NOTE: According to Recommendation ITU-T I.130 [i.4], the stage 3 description of any telecommunication service addresses the network implementation aspects. Consequently it comprises two steps: the specifications of all protocols at the various reference points involved in any of the service procedures (notably the service operation) are the first step of the stage 3 description, and the specifications of the functions of the corresponding network entities are its second step. The latter have not been provided since they can be derived from the specification of the functional entity actions in the stage 2 description.

The present document adds parameterisation functionality for a later activation.

# 1 Scope

The present document specifies the stage 3 description of the Supplementary Services CFU Call Forwarding Unconditional, CFB Call Forwarding on Busy, CFNRy Call Forwarding on No Reply and CFNRc Call Forwarding on Not Reachable for the Terrestrial Trunked Radio (TETRA).

SS-CFU, SS-CFB, SS-CFNRy and SS-CFNRc are supplementary services which allow a served user to have a TETRA network send all or specific incoming calls addressed to the served user's TETRA number to another number.

Man-Machine Interface and charging principles are outside the scope of the present document.

The present document is applicable to Voice plus Data individual call or group call; some parts of the present document are applicable to SDS (Short Data Service); more specifically to the following entities:

- the MS of either the calling user or the called user during an individual call or a group call;
- the originating Switching and Management Infrastructure (SwMI) in an individual call or a group call;
- the group controlling SwMI for a group call;
- the terminating SwMI in an individual call;
- the interworking SwMI for an individual call.

The present document is based on the latest version of ECMA-174 [i.1]. Contrary to ECMA-174 [i.1], the present document does not define Call Deflection supplementary service and the present document distinguishes between the case of No Reply and the case of Not Reachable. Moreover, the present document defines the protocol in cases of group calls and of mobility not covered by ECMA-174 [i.1].

The present document also specifies additional signalling protocol requirements for the support of interactions at the ISI reference point, other supplementary services and ANFs. The present document is applicable to SwMIs that can interconnect to form a TETRA network.

# 2 References

# 2.1 Normative references

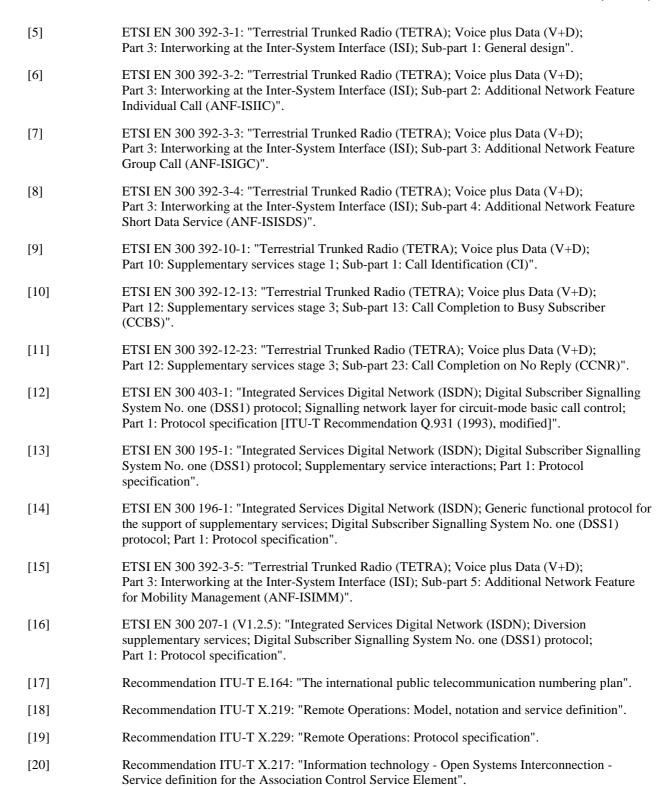
References are either specific (identified by date of publication and/or edition number or version number) or non-specific. For specific references, only the cited version applies. For non-specific references, the latest version of the referenced document (including any amendments) applies.

Referenced documents which are not found to be publicly available in the expected location might be found at <a href="http://docbox.etsi.org/Reference">http://docbox.etsi.org/Reference</a>.

NOTE: While any hyperlinks included in this clause were valid at the time of publication, ETSI cannot guarantee their long term validity.

The following referenced documents are necessary for the application of the present document.

[1]	ETSI EN 300 392-2: "Terrestrial Trunked Radio (TETRA); Voice plus Data (V+D); Part 2: Air Interface (AI)".
[2]	ETSI EN 300 392-10-4: "Terrestrial Trunked Radio (TETRA); Voice plus Data (V+D); Part 10: Supplementary services stage 1; Sub-part 4: Call Forwarding (CF)".
[3]	ETSI EN 300 392-11-4: "Terrestrial Trunked Radio (TETRA); Voice plus Data (V+D); Part 11: Supplementary services stage 2; Sub-part 4: Call Forwarding (CF)".
[4]	ETSI EN 300 392-9: "Terrestrial Trunked Radio (TETRA); Voice plus Data (V+D); Part 9: General requirements for supplementary services".



# 2.2 Informative references

References are either specific (identified by date of publication and/or edition number or version number) or non-specific. For specific references, only the cited version applies. For non-specific references, the latest version of the referenced document (including any amendments) applies.

NOTE: While any hyperlinks included in this clause were valid at the time of publication, ETSI cannot guarantee their long term validity.

The following referenced documents are not necessary for the application of the present document but they assist the user with regard to a particular subject area.

[i.1]	ECMA-174: "Private Integrated Services Network (PISN) - Inter-Exchange Signalling Protocol - Call Diversion Supplementary Services (QSIG-CF)".
[i.2]	Recommendation ITU-T I.210: "Principles of telecommunication services supported by an ISDN and the means to describe them".
[i.3]	Recommendation ITU-T Z.100: "ITU-T Specification and Description Language (SDL)".
[i.4]	Recommendation ITU-T I.130: "Method for the characterization of telecommunication services supported by an ISDN and network capabilities of an ISDN".
[i.5]	Recommendation ITU-T Q.9: "Vocabulary of switching and signalling terms".
[i.6]	ECMA-173: "Private Integrated Services Network (PISN) - Specification, Functional Model and Information Flows - Call Diversion Supplementary Services (CFSD)".

# 3 Definitions, symbols and abbreviations

# 3.1 Definitions

For the purposes of the present document the following terms and definitions apply:

**Additional Network Feature (ANF):** capability, over and above that of a basic service, provided by a SwMI, but not directly to a SwMI user

authorized user: user who is responsible for the management of the service, including parameterisation, activation and deactivation.

NOTE 1: The authorized user may also interrogate the service.

NOTE 2: The served user is also an authorized user.

busy: user is engaged in another telecommunication service

NOTE: TETRA destination is considered to be busy if either a "network determined user busy" NDUB or a "user determined user busy" UDUB condition exists by analogy to ISDN.

call, basic call: instance of the use of a basic service

call forwarding type: reason for call forwarding

NOTE 1: In order to distinguish SS-CFU, SS-CFB, SS-CFNRy and SS-CFNRc, the (invoked call) forwarding type is used; the word "type" instead of "procedure" is used to avoid possible confusions with other use of the word "procedures" e.g. signalling procedure, etc.

NOTE 2: The "call forwarding type" and the "forwarding type" may be used interchangeably.

**forward switching:** network routeing algorithm which performs the redirection by joining together the first connection from user A's node to user B's node and a second, new connection from user B's node to user C's node

NOTE: In TETRA the connections between users may not exist before the user C has answered to the call.

**forward switching SwMI:** SwMI which performs the forwarding of the call by joining together the first connection from user A's node to user B's node and a second, new connection from user B's node to user C's node

NOTE: In TETRA the connections between users may not exist before the user C has answered to the call.

forwarded-to number: number to which a call is forwarded

forwarded-to SwMI: SwMI serving the forwarded-to user

forwarded-to user: user to which a call is forwarded

forwarding: redirection of a call, on behalf of a called user and prior to answer, to a number different from the number of that called user

forwarding number: forwarding number is the number of the served user

forwarding SwMI: forwarding SwMI is the SwMI which executes call forwarding

NOTE: In case of re-routeing, the forwarding SwMI is either the originating SwMI or the incoming gateway SwMI. In case of forward switching, the forwarding SwMI is the terminating SwMI.

forwarding type: reason for the forwarding: CFU, CFB, CFNRy or CFNRc

NOTE 1: The reason for the forwarding is called "forwarding type" in the present document.

NOTE 2: The "forwarding type" and the "call forwarding type" may be used interchangeably.

forwarding user: called user for which the call forwarding is invoked

NOTE: Forwarding user may be the called user first and then any of the successive forwarded-to users (see also last forwarding user).

**last forwarding user:** served user from the point of view of the forwarded-to user for a particular stage of call forwarding

NOTE: In the case of a call subject to a single stage of call forwarding, user B is the last forwarding user from the point of view of user C. In the case of a call subject to multiple stages of call forwarding, user B1 is the last forwarding user from the point of view of user B2, user B2 is the last forwarding user from the point of view of user B3, etc. The served user for the final stage of call forwarding is the last forwarding user from the point of view of user C.

**Mobile Station (MS):** physical grouping that contains all of the mobile equipment that is used to obtain TETRA services

original called number: number of the first called user B in the call (in case of multiple call forwarding user B1)

original called user: first served user of a call which is subject to one or more stages of call forwarding, i.e. user B or B1

**partial re-routeing:** network routeing algorithm which performs the call forwarding by replacing a particular part of the connection from user A's node to user B's node by another connection from user A's node to user C's node

**re-routeing:** network routeing algorithm which performs the call forwarding by replacing the connection from user A's node to user B's node by another connection from user A's node to user C's node

served user: user for which the call forwarding supplementary service concerned has been subscribed

NOTE: When a call is made to a served user and call forwarding is invoked, this user may then also be referred to as the forwarding user or if it is the first call forwarding the (original) called user.

**served user SwMI:** SwMI where the served user is currently registered; it may be served user home SwMI or a visited SwMI

**signalling connection:** connection used to exchange information between peer supplementary service protocol control entities independently of a basic call

**SS-CF invocation counter:** counter for the number of call forwarding involved in a call or signalling connection during the call establishment phase

Supplementary Service (SS): any service provided by a network in addition to its basic service or services

NOTE 1: This is defined in Recommendation ITU-T Q.9 [i.5].

NOTE 2: A supplementary service modifies or supplements a basic telecommunication service. Consequently, it cannot be offered to a customer as a stand alone service. "It must be offered together with or in association with a basic telecommunication service" (excerpt from Recommendation ITU-T I.210 [i.2]).

**Switching and Management Infrastructure (SwMI):** all of the TETRA equipment for a Voice plus Data (V+D) network except subscriber terminals

NOTE: The SwMI enables subscriber terminals to communicate with each other via the SwMI.

SwMI number: SwMI number is a number belonging to a SwMI numbering plan (ITSI or GTSI)

user A: calling user of a call which is subject to call forwarding

user B: served user (or forwarding user) of a call which is subject to call forwarding

user B1, user B2, user B3, etc.: served (forwarding) users of a call which are subject to multiple stages of forwarding

NOTE 1: B1 is the first served user, B2 is the second served user, B3 is the third served user, etc.

NOTE 2: B2 is also the forwarded-to user with respect to the first stage of call forwarding, B3 is also the forwarded-to user with respect to the second stage of call forwarding, etc.

**user C:** forwarded-to user with respect to the final stage of call forwarding

# 3.2 Symbols

For the purposes of the present document, the symbols given in SDL Recommendation ITU-T Z.100 [i.3] apply.

# 3.3 Abbreviations

For the purposes of the present document, the following abbreviations apply:

ACK ACKnowledgement

ACSE Association Control Service Element

AE Application Entity
AI Air Interface

ANF Additional Network Feature

ANF-MM Additional Network Feature Mobility Management

ANF-ISIMM Additional Network Feature InterSystem Interface Mobility Management

APDU Application Protocol Data Unit

CC Call Control

CF-PDU Call Forwarding Protocol Data Unit

CFSD Call Diversion Supplementary Services (F for Forwarding and D for Deflection)

CMCE Circuit Mode Control Entity
CR Change Request, see also SS-CR

DSS1 Digital Subscriber Signalling System No. one

DMO Direct Mode Operation

GC Group Call

GSSI Group Short Subscriber Identity
GTSI Group TETRA Subscriber Identity

IC Individual Call IP Internet Protocol

ISDN Integrated Services Digital Network

ISI Inter-System Interface

ISI-IC Inter-System Interface Individual Call ISI-GC Inter-System Interface Group Call

ISI-MM Inter-System Interface Mobility Management

ISSI Individual Short Subscriber Identity
ITSI Individual TETRA Subscriber Identity

MM Mobility Management MNI Mobile Network Identity

MS Mobile Station

NDUB Network Determined User Busy
OSI Open System Interconnection
OTAR Over The Air Re-keying
PDU Protocol Data Unit

PEI Peripheral Equipment Interface

PICS Protocol Implementation Conformance Statement
PINX Private Integrated Services Network Exchange

PISN Private Integrated Services Network

QSIG-CF Q interface SIGnalling protocol Call Forwarding supplementary service (ECMA standard)

RO Remote Operation

ROSE Remote Operations Service Element RTSE Reliable Transport Service Element

SCK Static Cipher Key

SDL Specification and Description Language

SDS Short Data Service

SDS-TL Short Data Service Transport Layer

SS Supplementary Service

NOTE 1: The abbreviation SS is only used when referring to a specific supplementary service.

SSI Short Subscriber Identity

SwMI Switching and Management Infrastructure

TSI TETRA Subscriber Identity
UDUB User Determined User Busy

V+D Voice Plus Data

#### **Supplementary Service abbreviations**

For the purposes of the present document, the following abbreviations also apply:

SS-AL Ambience Listening SS-AP Access Priority SS-AS Area Selection

SS-BIC Barring of Incoming Calls
SS-BOC Barring of Outgoing Calls
SS-CAD Call Authorized by Dispatcher
SS-CCBS Call Completion on Busy Subscriber
SS-CCNR Call Completion on No Reply

SS-CF Call Forwarding

SS-CFB Call Forwarding on Busy

SS-CFNR Call Forwarding on No Reply (generic for both CFNRy and CFNRc)

SS-CFNRc Call Forwarding on Mobile Subscriber Not Reachable

SS-CFNRy Call Forwarding on No Reply SS-CFU Call Forwarding Unconditional

SS-CI Call Identification

SS-CLIP Calling Line Identification Presentation
SS-CLIR Calling Line Identification Restriction
SS-COLP COnnected Line identification Presentation
SS-COLR COnnected Line identification Restriction

SS-CR Call Report SS-CRT Call Retention SS-CW Call Waiting

SS-DGNA Dynamic Group Number Assignment

SS-DL Discreet Listening
SS-HOLD call HOLD
SS-IC Include Call
SS-LE Late Entry
SS-LSC List Search Call
SS-PC Priority Call

SS-PPC Pre-emptive Priority Call SS-SNA Short Number Addressing SS-TPI Talking Party Identification

NOTE 2: Supplementary service abbreviations are also used without "SS-" preamble e.g. "SS-AL" and "AL" are used as appropriate.

NOTE 3: The supplementary services list contains also abbreviations that are not used in the present document.

# 4 Signalling protocol for the support of SS-CF

# 4.1 SS-CF description

SS-CFU enables a served user to have the SwMI redirect to another user, calls which are addressed to the served user's SwMI number. SS-CFU may operate on all calls or just those associated with specified basic services. The served user's ability to originate calls is unaffected by SS-CFU. After CFU has been activated calls are forwarded independently of the status of the served user. A limited set of SS-CFU functions are optionally available for SDS and STATUS.

SS-CFB enables a served user to have the SwMI redirect to another user, calls which are addressed to the served user's SwMI number and meet busy. SS-CFB may operate on all calls or just those associated with specified basic services. The served user's ability to originate calls is unaffected by SS-CFB. For groups calls the definition of the group busy may limit the applicability of the SS-CFB.

SS-CFNRy enables a served user to have the SwMI redirect to another user, calls which are addressed to the served user's SwMI number, and for which the connection is not established within a predefined period of time. SS-CFNRy may operate on all calls or just those associated with specified basic services. The served user's ability to originate calls is unaffected by SS-CFNRy.

SS-CFNRc enables a served user to have the SwMI redirect to another user, calls which are addressed to the served user's SwMI number and meet Not Reachable. SS-CFNRc may operate on all calls or just those associated with specified basic services. The served user's ability to originate calls is unaffected by SS-CFNRc when the served user becomes reachable again.

These supplementary services are applicable to all individual circuit mode calls defined in ETSI EN 300 392-2 [1]. SS-CFNRy and SS-CFNRc are not applicable to group calls. The maximum number of forwarding to a single call is an implementation option. When counting the number of forwarding, all types of forwarding shall be included.

SS-CF invocation counter defined in clause 5.2.2.18 limits the number of call forwarding invocations.

# 4.2 SS-CF services offered over the TNSS-SAP

# 4.2.0 General

This clause describes SS-CF specific services offered by the Circuit Mode Control Entity (CMCE) at the Supplementary Services service access point (TNSS-SAP) of the TETRA voice plus data layer 3 service boundary in a TETRA Mobile Station (MS). The SS-CF service access point is used in conformance testing as a normative boundary in MSs.

- NOTE 1: As the present document only deals with the SS-CF all the service primitives have been shown without a TNSS-CF-prefix e.g. the TNSS-CF-REQUEST request is shorten into a request.
- NOTE 2: As man-machine interface or MS applications are outside the scope of the present document service primitives are used to define information exchange to and from the standardized part of the MS. Those primitives may be only indirectly accessible.
- NOTE 3: Those primitives apply also to SS-CFU for SDS and STATUS.

The SS-CF service primitives for the served user at the MS TNSS-SAP:

- INFORM8 indication;
- INFORM9 indication;
- ENABLE request;
- ENABLE ACK indication;
- DISABLE request;
- DISABLE ACK indication; and

notification indicator.

The SS-CF service primitives for the authorized user (including the served user) at the MS TNSS-SAP:

- ACTIVATE request;
- ACTIVATE ACK indication;
- CHANGE ACTIVATION request;
- CHANGE ACTIVATION ACK indication;
- DELETE request;
- DELETE ACK indication;
- INTERROGATE request;
- INTERROGATE ACK indication;
- INTERROGATE STATUS request;
- INTERROGATE STATUS ACK indication;
- PARAMETERISE request; and
- PARAMETERISE ACK indication.

The SS-CF service primitives for any forwarded-to user at the MS TNSS-SAP:

- DELETE request;
- DELETE ACK indication;
- CHANGE ACTIVATION request for deactivation;
- CHANGE ACTIVATION ACK indication for deactivation;
- INTERROGATE2 request;
- INTERROGATE2 ACK indication.

NOTE 4: An European Union requirement for public networks.

- INFORM5 indication; and
- notification indicator.

The SS-CF service primitives for the calling user at the MS TNSS-SAP:

- INFORM2 indication; and
- notification indicator.

# 4.2.1 ACTIVATE request

The ACTIVATE request primitive shall be sent by the authorized user MS to the MS CMCE application over TNSS-SAP to activate selected forwarding types for selected basic services.

The ACTIVATE request primitive shall contain the SS-CF parameters listed in table 1.

Table 1: Parameters for the primitive ACTIVATE request

Parameter	Request
Forwarding type	M
Basic service information	M
Forwarded-to user number	M
Served user number	O (see note)
NOTE: This service element is needed in the case of activation by ar	authorized user different from the
served user.	

# 4.2.2 ACTIVATE ACK indication

The ACTIVATE ACK indication primitive shall be sent by the MS CMCE application to the authorized user MS over TNSS-SAP to either confirm or reject activation of the selected forwarding types for selected basic services.

The ACTIVATE ACK indication primitive shall contain the SS-CF parameters listed in table 2.

Table 2: Parameters for the primitive ACTIVATE ACK indication

Parameter	Indication
Forwarding type	M
Basic service information	M
Forwarded-to user number	M
Served user number	M
Activation request result	M
Cause for rejection	O (see note)
NOTE: This parameter shall only be included in case of rejection.	

# 4.2.3 DELETE request

The DELETE request primitive shall be sent by the authorized user MS or forwarded-to user, as appropriate to the MS CMCE application over TNSS-SAP to deactivate and remove parameters of selected forwarding types for selected basic services.

NOTE: The DELETE request is mainly intended to remove activation and SS-CF definition made by an ACTIVATE request. If used on SS-CF defined by a PARAMETERISE request, then it is equivalent to PARAMETERISE(removal) request.

The DELETE request primitive shall contain the SS-CF parameters listed in table 3.

Table 3: Parameters for the primitive DELETE request

Parameter	Request
Forwarding types and basic services	M
Basic service information	M
Served user number	O (see note)
Deleting user type	M
NOTE: This service element shall be included in the case of deletion served user.	by an authorized user different from the

# 4.2.4 DELETE ACK indication

The DELETE ACK indication primitive shall be sent by the MS CMCE application to the authorized or forwarded-to user, as appropriate, MS over TNSS-SAP to either ACK indication or inform deactivation and parameters removal of the selected forwarding types for selected basic services.

The DELETE ACK indication primitive shall contain the SS-CF parameters listed in table 4.

Table 4: Parameters for the primitive DELETE ACK indication

Parameter	Indication
Forwarding types and basic services	M
Basic service information	M
Served user number	O (see note 1)
Deletion request result	M
Cause for rejection	O (see note 2)
Deleting user number	
NOTE 1: This parameter shall be included in the case of deletion by	an authorized user different from the
served user.	
NOTE 2: This parameter shall only be included in case of rejection	

NOTE 2: This parameter shall only be included in case of rejection.

# 4.2.5 DISABLE request

The DISABLE request primitive shall be sent by the served user over TNSS-SAP to disable the capability of activation and deactivation of the forwarding type by one or all authorized user/users.

The DISABLE request primitive shall contain the SS-CF parameters listed in table 5.

Table 5: Parameters for the primitive DISABLE request

Parameter	Request
Forwarding types and basic services	M
Authorized user number	M

# 4.2.6 DISABLE ACK indication

The DISABLE ACK indication primitive shall be sent by the MS CMCE application to the Served User MS over TNSS-SAP to either confirm or reject disabling of the capability to activate call forwarding type.

The DISABLE ACK indication primitive shall contain the SS-CF parameters listed in table 6.

Table 6: Parameters for the primitive DISABLE ACK indication

Parameter	Indication
Forwarding types and basic services	M
Authorized user number	M
Disable request result	M
Cause for rejection	O (see note)
NOTE: This parameter shall only be included in case of rejection.	

# 4.2.7 ENABLE request

The ENABLE request primitive shall be sent by the served user MS to the MS CMCE application over TNSS-SAP to enable activation/deactivation capability of the selected forwarding types for selected basic services by the selected authorized user.

The ENABLE request primitive shall contain the SS-CF parameters listed in table 7.

Table 7: Parameters for the primitive ENABLE request

Parameter	Request
Forwarding types and basic services	M
Authorized user number	M

# 4.2.8 ENABLE ACK indication

The ENABLE ACK indication primitive shall be sent by the MS CMCE application to the served user MS over TNSS-SAP to either confirm or reject activation/deactivation capability of the selected forwarding types for selected basic services.

The ENABLE ACK indication primitive shall contain the SS-CF parameters listed in table 8.

Table 8: Parameters for the primitive ENABLE ACK indication

Parameter	Indication
Forwarding types and basic services	M
Authorized user number	M
Enable request result	M
Cause for rejection	O (see note)
NOTE: This parameter shall only be included in case of rejection.	·

# 4.2.9 INFORM2 indication

The INFORM2 indication primitive may be sent by the MS to the calling user MS application over TNSS-SAP to indicate call forwarding.

The INFORM2 indication primitive shall contain the SS-CF parameters listed in table 9.

NOTE: The INFORM2 indication can be replaced by notification information providing the same information.

Table 9: Parameters for the primitive INFORM2 indication

Parameter	Indication
Forwarding type	M

# 4.2.10 INFORM5 indication

This INFORM5 indication primitive indicates to the forwarded-to user that call forwarding is taking place.

The INFORM5 indication primitive shall contain the SS-CF parameters listed in table 10.

NOTE: Instead of INFORM5 indication notification indicator with value "Call forwarded" may be used.

Table 10: Parameters for the primitive INFORM5 indication

Parameter	Indication
Original forwarding type	M
Original called user number (First served user)	O (see note)
Last forwarding type	O (see note)
Last forwarding user number (Served user number)	O (see note)
NOTE: This parameter shall only be included if allowed by the concerned served user.	

# 4.2.11 INFORM8 indication

The INFORM8 indication primitive shall indicate to the served user that SS-CF has been activated.

The INFORM8 indication primitive shall contain the SS-CF parameters listed in table 11.

Table 11: Parameters for the primitive INFORM8 indication

Parameter	Indication
Forwarding types and basic services	M
Forwarded-to user number	0

# 4.2.12 INFORM9 indication

The INFORM9 indication primitive shall indicate to the served user that SS-CF has been deactivated by an authorized user.

The INFORM9 indication primitive shall contain the SS-CF parameters listed in table 12.

Table 12: Parameters for the primitive INFORM9 indication

Parameter	Indication
Forwarding types and basic services	M
Forwarded-to user number	0

# 4.2.13 INTERROGATE request

The INTERROGATE request primitive shall be sent by the authorized user application over TNSS-SAP to get the activation status for a given user and the corresponding definition of the proper forwarding type with the parameters needed to invoke SS-CF.

The INTERROGATE request primitive shall contain the SS-CF parameters listed in table 13.

Table 13: Parameters for the primitive INTERROGATE request

	Parameter	Request
Served us	ser number	O (see note)
NOTE:	This parameter is needed only in the case of interrogation by served user.	an authorized user different from the

# 4.2.14 INTERROGATE ACK indication

The INTERROGATE ACK indication primitive shall provide to the interrogating user the SS-CF status information it requested.

The INTERROGATE ACK indication primitive shall contain the SS-CF parameters listed in table 14.

Table 14: Parameters for the primitive INTERROGATE ACK indication

Indication
M
M
M
O (see note 3)
O (see note 1)
O (see note 2)
O (see note 2)

- NOTE 1: This service element shall only be included in the case of interrogation by an authorized user different from the served user.
- NOTE 2: This service element shall only be included if call forwarding is activated.
- NOTE 3: This parameter shall only be included in case of rejection.

# 4.2.15 INTERROGATE2 request

The INTERROGATE2 request primitive may be sent by the forwarded-to user application over TNSS-SAP to get the activation status towards himself.

The INTERROGATE2 request primitive shall contain the SS-CF parameters listed in table 15.

Table 15: Parameters for the primitive INTERROGATE2 request

Parameter	Request
Forwarding type	0
Basic service information	0

# 4.2.16 INTERROGATE2 ACK indication

The INTERROGATE2 ACK indication primitive shall provide to the interrogating user the SS-CF status information towards himself.

The INTERROGATE2 ACK indication primitive shall contain the SS-CF parameters listed in table 16.

Table 16: Parameters for the primitive INTERROGATE2 ACK indication

Parameter	Indication
Forwarding type	M
Basic service information	M
Interrogation request result	M
Cause for rejection	O (see note)
Served user number	M
NOTE: This parameter shall only be included in case of rejection.	

# 4.2.17 CHANGE ACTIVATION request

The CHANGE ACTIVATION request primitive shall be sent by the authorized or forwarded-to user MS to the MS CMCE application over TNSS-SAP to activate or deactivate selected forwarding types for selected basic services.

NOTE: In contrary to the previous versions V1.3.1 and earlier "deactivation" in this context does not remove SS-CF definition, but only makes it inactive.

The CHANGE ACTIVATION request primitive shall contain the SS-CF parameters listed in table 17.

Table 17: Parameters for the primitive CHANGE ACTIVATION request

Parameter	Request			
Activation/deactivation	M			
Forwarding types and basic services M				
Served user number O (see note)				
NOTE: This service element is needed in the case of activation or deactivation by an authorized user				
different from the served user.				

# 4.2.18 CHANGE ACTIVATION ACK indication

The CHANGE ACTIVATION ACK indication primitive shall be sent by the MS CMCE application to the authorized or forwarded-to user, as appropriate, MS over TNSS-SAP to either confirm or inform activation or deactivation of the selected forwarding types for selected basic services.

The CHANGE ACTIVATION ACK indication primitive shall contain the SS-CF parameters listed in table 18.

NOTE: The CHANGE ACTIVATION ACK indication is designed for more flexible usage by making most parameters optional than in the ACTIVATE ACK indication. That permits a simple acknowledgement that contains in essence only "done" without any details.

Table 18: Parameters for the primitive CHANGE ACTIVATION ACK indication

Parameter	Indication			
Forwarding types and basic services O (see note 1)				
Served user number O (see notes 1 and 2)				
Activation request result M				
Cause for rejection O (see notes 1 and 3)				
NOTE 1: This service element is an implementation option.				
NOTE 2: This service element is needed in the case of change activation or deactivation by an authorized				
user different from the served user.				
NOTE 3: This parameter shall only be included in case of rejection.				

# 4.2.19 PARAMETERISE request

The PARAMETERISE request primitive shall be sent by the authorized user MS to the MS CMCE application over TNSS-SAP to add or remove parameters of selected forwarding types for selected basic services for a later activation.

NOTE: The PARAMETERISE(removal) request is mainly intended to remove SS-CF definition made by a PARAMETERISE(addition) request. If used on SS-CF defined by an ACTIVATE request, then it is equivalent to DELETE request.

The PARAMETERISE request primitive shall contain the SS-CF parameters listed in table 19.

Table 19: Parameters for the primitive PARAMETERISE request

Parameter	Request		
Parameters addition/removal	M		
Forwarding types and basic services	M		
Forwarded-to user number	M		
Served user number	O (see note)		
NOTE: This service element is needed in the case of activation by an authorized user different from the			
served user.			

# 4.2.20 PARAMETERISE ACK indication

The PARAMETERISE ACK indication primitive shall be sent by the MS CMCE application to the authorized user MS over TNSS-SAP to either confirm or inform addition or removal of parameters of the selected forwarding types for selected basic services for a later activation.

The PARAMETERISE ACK indication primitive shall contain the SS-CF parameters listed in table 20.

Table 20: Parameters for the primitive PARAMETERISE ACK indication

Parameter	Indication		
Parameters addition/removal	0		
Forwarding types and basic services	0		
Forwarded-to user number	0		
Served user number	O (see note 1)		
Parameterise request result	M		
Cause for rejection O (see note 2)			
NOTE 1: This service element is needed in the case of activa	tion by an authorized user different from the		

NOTE 2: This parameter shall only be included in case of rejection.

# 4.2.21 INTERROGATE STATUS request

The INTERROGATE STATUS request primitive shall be sent by the authorized user application over TNSS-SAP to get the activation status for a given user and the corresponding definition of the proper forwarding type with the parameters needed to invoke SS-CF.

The INTERROGATE STATUS request primitive shall contain the SS-CF parameters listed in table 21.

Table 21: Parameters for the primitive INTERROGATE STATUS request

Parameter	Request
Forwarding types and basic services	M
Served user number	O (see note)
NOTE: This parameter is needed only in the case of interrogation by served user.	an authorized user different from the

# 4.2.22 INTERROGATE STATUS ACK indication

The INTERROGATE STATUS ACK indication primitive shall provide to the interrogating user the SS-CF status information it requested.

The INTERROGATE STATUS ACK indication primitive shall contain the SS-CF parameters listed in table 22.

Table 22: Parameters for the primitive INTERROGATE STATUS ACK indication

Parameter	Indication		
Interrogation request result	M		
Cause for rejection	O (see note 2)		
Forwarding types and basic services	M		
Served user number	O (see note 1)		
Forwarded-to user number O			
Authorized users O			
NOTE 1: This service element shall only be included in the ca	ase of interrogation by an authorized user		

NOTE 2: This parameter shall only be included in case of rejection.

# 4.3 Parameter description

#### Activation/deactivation =

- activation;
- deactivation.

### Activation request result =

- accepted;
- rejected.

### Authorized user number =

- ITSI.

#### Authorized users =

- one or several ITSI(s).

#### Basic service information =

- voice;
- circuit mode data;
- SDS;
- STATUS.

### Cause for rejection =

- insufficient information;
- not valid forwarded-to number;
- user not subscribed;
- not available;
- invalid served user number;
- invalid authorized user number;
- resource unavailable;
- special service number not allowed;
- forwarding to served user number;
- temporarily unavailable;
- basic service not subscribed;
- unspecified;
- number of forwarding exceeded;
- not authorized.

# Deleting user number =

- ITSI.

- served user;
- authorized user;
- forwarded-to user;
- external user.

### Deletion request result =

- accepted;
- rejected.

### Disable request result =

- accepted;
- rejected.

# Enable request result =

- accepted;
- rejected.

### Forwarded-to user number =

- ISSI;
- ITSI;
- GSSI;
- GTSI;
- external subscriber number.

NOTE: ISSI and GSSI refer to the home MNI of the message sending user.

### Forwarding type =

- CFU;
- CFB;
- CFNRy;
- CFNRc.

# Forwarding types and basic services =

- combinations of one or more forwarding types and one or more basic services.

# Last forwarding user number (served user number) =

- ITSI;
- GTSI;
- external subscriber number.

### Interrogation request result =

- accepted;
- rejected.

Last forwarding type =
------------------------

- CFU;
- CFB;
- CFNRy;
- CFNRc.

#### Original called user number =

- ITSI;
- GTSI;
- external subscriber number.

#### Original forwarding type =

- CFU;
- CFB;
- CFNRy;
- CFNRc.

#### Parameterise request result =

- accepted;
- rejected.

#### Parameters addition/removal =

- removal;
- addition.

#### Served user number =

- ITSI;
- GTSI.

# 5 Signalling procedures for the support of SS-CF

# 5.1 SS-CF operational requirements

# 5.1.1 Requirements on the originating SwMI

Call establishment procedures for the outgoing side of an ISI link and call release procedures, as specified in ETSI EN 300 392-3-2 [6] for individual calls and ETSI EN 300 392-3-3 [7] in the case of SS-CFU and SS-CFB for group calls, shall apply.

Generic procedures for the call related control of supplementary services, as specified in ETSI EN 300 392-3-1 [5] for an originating SwMI, shall apply. In addition, the generic procedures for notification and transfer of SS PDUs, as specified in ETSI EN 300 392-9 [4] for an originating SwMI, shall apply.

# 5.1.2 Requirements on the served user SwMI

Call establishment for the incoming side of an inter-SwMI link and call release procedures, as specified in ETSI EN 300 392-3-2 [6] for individual calls and ETSI EN 300 392-3-3 [7] in the case of SS-CFU and SS-CFB for group calls, shall apply.

Generic procedures for the call related control of supplementary services, as specified in ETSI EN 300 392-3-1 [5] for a terminating SwMI, shall apply.

Generic procedures for the call independent control (connection orientated) of supplementary services, as specified in ETSI EN 300 392-3-1 [5] for a terminating SwMI, shall apply if the remote activation, deactivation or interrogation procedure is supported.

Generic procedures for the call independent control (connection orientated) of supplementary services, as specified ETSI EN 300 392-3-1 [5] for an originating SwMI, shall apply if the procedure for verification of the forwarded-to number is supported.

In addition, the generic procedures for notification and transfer of SS PDUs, as specified in ETSI EN 300 392-9 [4] for SwMI, shall apply.

# 5.1.3 Requirements on the forwarded-to SwMI

Call establishment for the incoming side of an inter-SwMI link and call release procedures, as specified in ETSI EN 300 392-3-2 [6] for individual calls and ETSI EN 300 392-3-3 [7] in the case of SS-CFU and SS-CFB for group calls, shall apply.

Generic procedures for the call related control of supplementary services, as specified in ETSI EN 300 392-3-1 [5] for a terminating SwMI, shall apply.

Generic procedures for the call independent control (connection orientated) of supplementary services, as specified in ETSI EN 300 392-3-1 [5] for a Terminating SwMI, shall apply if the procedure for verification of the forwarded-to number is supported.

In addition, the generic procedures for notification and transfer of SS PDUs, as specified in ETSI EN 300 392-9 [4] for SwMI, shall apply.

# 5.1.4 Requirements on the re-routeing SwMI

Call establishment for the outgoing and incoming side of an inter-SwMI link and call release procedures, as specified in ETSI EN 300 392-3-2 [6] for individual calls and ETSI EN 300 392-3-3 [7] in the case of SS-CFU and SS-CFB for group calls, shall apply.

Generic procedures for the call related control of supplementary services, as specified in ETSI EN 300 392-3-1 [5] for an end SwMI, shall apply.

In addition, the generic procedures for notification and transfer of SS PDUs, as specified in ETSI EN 300 392-9 [4] for SwMI, shall apply.

# 5.1.5 Requirements on a forward switching SwMI

Basic call procedures for call establishment and call clearing at a forward switching SwMI, as specified in ETSI EN 300 392-3-2 [6] for individual calls.

Generic procedures for the call related control and call independent control (connection oriented) of supplementary services, as specified in ETSI EN 300 392-3-1 [5] for a forward switching SwMI, shall apply. In addition, the generic procedures for notification and sending SS PDUs, as specified in ETSI EN 300 392-9 [4] for a forwarding SwMI, shall apply.

# 5.1.6 Requirements on the served or authorized user visited SwMI

Generic procedures for the call independent control (connection orientated) of supplementary services and sending of SS PDUs, as specified in ETSI EN 300 392-9 [4] for an originating SwMI, shall apply.

# 5.2 SS-CF Coding requirements

### 5.2.1 SS-CF PDUs

#### 5.2.1.0 General

The information contained in the following description tables correspond to the following key:

- Length: length of the sub-argument in bits;

- Type: element type (1, 2 or 3) described in clause 14.7 of ETSI EN 300 392-2 [1];

- C/O/M: conditional/optional/mandatory;

- Remark: comment or reference to note(s).

The PDU coding assumes that the served user and the authorized user are identified by their TETRA identities even, if those users have MS-ISDN numbers allocated.

### 5.2.1.1 ACTIVATE PDU

The ACTIVATE PDU is sent by the authorized user MS application to the served user home SwMI to activate SS-CF.

NOTE 1: It is assumed that both the served user and the authorized user are not external subscribers to TETRA.

ACTIVATE PDU shall contain the SS-CF information elements described in table 23.

NOTE 2: The ACTIVATE PDU adds and/or changes activations on the forwarded-to user, refer to ACTIVATE ACK PDU definition.

Support of ACTIVATE PDU is recommended.

**Table 23: ACTIVATE PDU contents** 

Information element	Length	Туре	C/O/M	Remark
SS type	6	1	M	Defined in ETSI EN 300 392-9 [4]
CF-PDU type	5	1	M	ACTIVATE
Forwarded-to definition	varies	1	M	
Activating user type	2	1	M	
Address type of the served user	2		С	Note 1
Served user SSI	24		С	Note 2
Served user extension	24		C	Note 2

NOTE 1: This information element shall be present only, when the activating user type value is "authorized user", in all other cases the information element shall not be present.

NOTE 2: This information element shall be present as defined by the address type of the served user information element.

### 5.2.1.2 ACTIVATE ACK PDU

The ACTIVATE ACK PDU is sent to the authorized user MS application from the served user home SwMI through the authorized user home SwMI to either accept activation of SS-CF or to reject activation of SS-CF with a reject cause. In the case where the authorized user is the served user, this PDU is sent from the served user SwMI to the served user MS application.

ACTIVATE ACK PDU shall contain the SS-CF information elements described in table 24.

NOTE: The ACTIVATE ACK PDU should define all call forwarding types and basic services activated on the forwarded-to user independently which values were requested in the ACTIVATE PDU.

Support of ACTIVATE ACK PDU is mandatory, if ACTIVATE PDU is supported.

**Table 24: ACTIVATE ACK PDU contents** 

Information element	Length	Type	C/O/M	Remark
SS type	6	1	M	Defined in ETSI EN 300 392-9 [4]
CF-PDU type	5	1	M	ACTIVATE ACK
Forwarded-to definition	varies	1	M	
Activating user type	2	1	M	
Address type of the served user	2		С	Note 1
Served user SSI	24		С	Note 2
Served user extension	24		С	Note 2
Accept/reject	1	1	M	
Reject cause	4		С	Note 3

- NOTE 1: This information element shall be present only, when the Activating user type value is "authorized user", in all other cases the information element shall not be present.
- NOTE 2: This information element shall be present as defined by the Address type of the served user information element.
- NOTE 3: Shall be present if the Accept/reject information element value is "rejected".

#### 5.2.1.3 DELETE PDU

The DELETE PDU is sent by the authorized or forwarded-to MS application to the served user home SwMI to deactivate and remove parameters of SS-CF. In the case where the authorized user is the served user, this PDU is sent to the served user home SwMI.

NOTE: Any forwarded-to user may act as an authorized user for the deletion of call forwarding procedures and for basic services where this user is the forwarded-to user.

DELETE PDU shall contain the SS-CF information elements described in table 25.

Support of DELETE PDU is recommended.

**Table 25: DELETE PDU contents** 

Information element	Length	Туре	C/O/M	Remark
SS type	6	1	М	Defined in ETSI EN 300 392-9 [4]
CF-PDU type	5	1	М	DELETE
Forwarding types for voice calls	4	1	М	Note 1
Forwarding types for circuit mode data calls	4	1	М	Note 1
Forwarding types for SDS	4	1	М	Notes 1 and 2
Dummy address type	2	1	M	
Dummy address	24		С	Note 3
Deleting user type	2	1	M	
Address type of the served user	2		С	Note 4
Served user SSI	24		С	Note 5
Served user extension	24		С	Note 5
Forwarding types for STATUS	4	2	0	Notes 1 and 2

- NOTE 1: The forwarding type indicates which call forwarding types are deactivated. Value "none" indicates that no call forwarding is removed for this information element.
- NOTE 2: In the present document only values "None" and "CFU" are applicable.
- NOTE 3: The Dummy address element is actually a removed address information element that was in the Forwarded to information element. The usage of the address was not properly defined in some earlier versions of the present document.

The dummy address element shall be present as defined by the Dummy address type:

- 00: the dummy address shall not be present;
- 01: the length of the dummy address shall be 24 bits, all zeros recommended;
- 10: the length of the dummy address shall be 48 bits, all zeros recommended; and
- 11: not applicable.

As this information element has no meaning in the protocol it should not be used.

The dummy address type coding uses value "00" that is not normally used in SS-CF.

- NOTE 4: This information element shall not be present, when the deleting user type value is "served user", in all other cases the information element shall be present.
- NOTE 5: This information element shall be present as defined by the Address type of served user information element.

#### 5.2.1.4 DELETE ACK PDU

The DELETE ACK PDU is sent to the authorized or forwarded-to user MS application, as appropriate, from the served user home SwMI to either accept deletion of SS-CF or to reject deletion of SS-CF with a reject cause. In the case where the authorized user is the served user, this PDU is sent from the served user home SwMI to the served user MS application.

DELETE ACK PDU shall contain the SS-CF information elements described in table 26.

Support of DELETE ACK PDU is mandatory, if DELETE PDU is supported.

**Table 26: DELETE ACK PDU contents** 

Information element	Length	Туре	C/O/M	Remark
SS type	6	1	M	Defined in ETSI EN 300 392-9 [4]
CF-PDU type	5	1	M	DELETE
Forwarding types for voice calls	4	1	M	Note 1
Forwarding types for circuit mode data	4	1	M	Note 1
calls				
Forwarding types for SDS	4	1	M	Notes 1 and 2
Dummy address type	2	1	M	
Dummy address	24		С	Note 3
Deleting user type	2	1	M	
Address type of the served user	2		С	Note 4
Served user SSI	24		С	Note 5
Served user extension	24		С	Note 5
Accept/reject	1	1	M	
Reject cause	4		С	Note 6
Forwarding types for STATUS	4	2	0	Notes 1 and 2

- NOTE 1: The forwarding type indicates which call forwarding types are deactivated. Value "none" indicates that no call forwarding is removed for this information element.
- NOTE 2: In the present document only values "None" and "CFU" are applicable.
- NOTE 3: The Dummy address element is actually a removed address information element that was in the Forwarded to information element. The usage of the address was not properly defined in some earlier versions of the present document.

The dummy address element shall be present as defined by the Dummy address type:

- 00: the dummy address shall not be present;
- 01: the length of the dummy address shall be 24 bits, all zeros recommended;
- 10: the length of the dummy address shall be 48 bits, all zeros recommended; and
- 11: not applicable.

As this information element has no meaning in the protocol it should not be used.

The dummy address type coding uses value "00" that is not normally used in SS-CF.

- NOTE 4: This information element shall not be present, when the deleting user type value is "served user", in all other cases the information element shall be present.
- NOTE 5: This information element shall be present as defined by the Address type of the served user information element.
- NOTE 6: Shall be present if the accept/reject information element value is "rejected".

# 5.2.1.5 DISABLE PDU

The DISABLE PDU may be sent by the served user MS to its home SwMI to disable the management capabilities of an authorized user for SS-CF.

- NOTE 1: A served user cannot disable itself and cannot be disabled by another authorized user, a served user can disable either a specific authorized user or all authorized users.
- NOTE 2: If the terminal of the served user is disabled by security actions, then the disabled authorized user may regain controlling power, if the authorized user was not created by the served user by an ENABLE PDU.

DISABLE PDU shall contain the SS-CF information elements described in table 27.

Support of DISABLE PDU is mandatory, if ENABLE PDU is supported.

Table 27: DISABLE PDU contents

Information element	Length	Type	C/O/M	Remark
SS type	6	1	M	Defined in ETSI EN 300 392-9 [4]
CF-PDU type	5	1	M	DISABLE
Forwarding types for voice calls	4	1	M	Defined in clause 5.2.2.11
Forwarding types for circuit mode data	4	1	M	Defined in clause 5.2.2.11
Forwarding types for SDS	4	1	M	Defined in clause 5.2.2.11
Address type of the authorized user	2	2	0	Notes 1, 2, 3 and 4
Authorized user SSI	24		С	Note 5
Authorized user extension	24		С	Note 5
Forwarding types for STATUS	4	2	0	Defined in clause 5.2.2.11

- NOTE 1: DISABLE disables both SS-CF activation and SS-CF deactivation by the authorized user.
- NOTE 2: Only address types "Short Subscriber Identity (SSI)" and "TETRA Subscriber Identity (TSI)" are applicable, refer to ETSI EN 300 392-9 [4], clause 8.4.1.
- NOTE 3: In ECMA-173 [i.6], the disable action corresponds to disabling of activation by a remote user different from the served user.
- NOTE 4: A DISABLE PDU without an authorized user address, shall indicate disabling of all authorized users for the indicated forwarding and those basic services.
- NOTE 5: This information element shall be present as defined by the address type of the authorized user information element.

### 5.2.1.6 DISABLE ACK PDU

The DISABLE ACK PDU may be sent to the Served User MS from its home SwMI to either confirm or reject the disabling of a specific authorized user's management capabilities for SS-CF. This PDU is the expected response to the DISABLE PDU.

DISABLE ACK PDU shall contain the SS-CF information elements described in table 28.

Support of DISABLE ACK PDU is mandatory, if DISABLE PDU is supported.

**Table 28: DISABLE ACK PDU contents** 

Information element	Length	Type	C/O/M	Remark
SS type	6	1	M	Defined in ETSI EN 300 392-9 [4]
CF-PDU type	5	1	M	DISABLE ACK
Forwarding types for voice calls	4	1	M	Defined in clause 5.2.2.11
Forwarding types for circuit mode data	4	1	M	Defined in clause 5.2.2.11
Forwarding types for SDS	4	1	M	Defined in clause 5.2.2.11
Accept/reject	1	1	M	
Reject cause	4		С	Note 1
Address type of the authorized user	2	2	0	Notes 2 and 3
Authorized user SSI	24		С	Note 4
Authorized user extension	24		С	Note 4
Forwarding types for STATUS	4	2	0	Defined in clause 5.2.2.11

- NOTE 1: This information element shall be present in case of rejection of the disable operation as indicated by the information element Accept/reject value "rejected".
- NOTE 2: Only address types "Short Subscriber Identity (SSI)" and "TETRA Subscriber Identity (TSI)" are applicable, refer to ETSI EN 300 392-9 [4], clause 8.4.1.
- NOTE 3: When the authorized user address is not present, then all authorized users for the indicated forwarding type basic service combinations are disabled.
- NOTE 4: This information element shall be present as defined by the Address type of the authorized user information element.

#### 5.2.1.7 ENABLE PDU

The ENABLE PDU may be sent by the served user MS to its home SwMI to enable the management capabilities of a specific authorized user for SS-CF.

NOTE 1: A served user cannot enable itself; a served user is assumed to be always enabled.

NOTE 2: Optionally ENABLE PDU may be used to create an authorized user and enable his management capabilities at the same time.

ENABLE PDU shall contain the SS-CF information elements described in table 29.

Support of ENABLE PDU is optional.

**Table 29: ENABLE PDU contents** 

Information element	Length	Type	C/O/M	Remark
SS type	6	1	М	Defined in ETSI EN 300 392-9 [4]
CF-PDU type	5	1	М	ENABLE
Forwarding types for voice calls	4	1	М	Defined in clause 5.2.2.11
Forwarding types for circuit mode data	4	1	М	Defined in clause 5.2.2.11
Forwarding types for SDS	4	1	M	Defined in clause 5.2.2.11
Address type of the authorized user	2	1	М	Notes 1, 2 and 3
Authorized user SSI	24		С	Note 4
Authorized user extension	24		С	Note 4
Forwarding types for STATUS	4	2	0	Defined in clause 5.2.2.11

- NOTE 1: Only the served user shall be able to enable SS-CF activation by an authorized user.
- NOTE 2: Only address types "Short Subscriber Identity (SSI)" and "TETRA Subscriber Identity (TSI)" are applicable, refer to ETSI EN 300 392-9 [4], clause 8.4.1.
- NOTE 3: ENABLE enables both SS-CF activation and SS-CF deactivation by the authorized user.
- NOTE 4: This information element shall be present as defined by the Address type of the authorized user information element.

#### 5.2.1.8 ENABLE ACK

The ENABLE ACK PDU may be sent to the Served User MS application from its home SwMI to either confirm or reject the enabling of a specific authorized user's management capabilities for SS-CF. This PDU is the expected response to the ENABLE PDU.

ENABLE ACK PDU shall contain the SS-CF information elements described in table 30.

Support of ENABLE ACK PDU is mandatory, if ENABLE PDU is supported.

**Table 30: ENABLE ACK PDU contents** 

Information element	Length	Туре	C/O/M	Remark
SS type	6	1	M	Defined in ETSI EN 300 392-9 [4]
CF-PDU type	5	1	M	ENABLE ACK
Forwarding types for voice calls	4	1	M	Defined in clause 5.2.2.11
Forwarding types for circuit mode data	4	1	M	Defined in clause 5.2.2.11
Forwarding types for SDS	4	1	M	Defined in clause 5.2.2.11
Accept/reject	1	1	M	
Reject cause	4		С	Note 1
Address type of the authorized user	2	1	M	Note 2
Authorized user SSI	24		С	Note 3
Authorized user extension	24		С	Note 3
Forwarding types for STATUS	4	2	0	Defined in clause 5.2.2.11

- NOTE 1: This information element shall be present in case of rejection of the disable operation as indicated by the information element Accept/reject value "rejected".
- NOTE 2: Only address types "Short Subscriber Identity (SSI)" and "TETRA Subscriber Identity (TSI)" are applicable, refer to ETSI EN 300 392-9 [4], clause 8.4.1.
- NOTE 3: This information element shall be present as defined by the Address type of the authorized user information element.

#### 5.2.1.9 INFORM2 PDU

The optional INFORM2 PDU is sent by the forward invoking SwMI to the calling user MS application.

INFORM2 PDU shall contain the SS-CF information elements described in table 31.

- NOTE 1: The content of this PDU could also be sent from any SwMI which supports SS-CF in a call related notification.
- NOTE 2: Notification information element value "Call is forwarded (diverting)", "CFU invoked", "CFB invoked", "CFNRc invoked" or "CFNRy invoked" may be used instead of or in addition to the INFORM2 PDU.
- NOTE 3: Due to multiple call forwarding invocations multiple INFORM2 (or notifications) may be sent to the calling user.

Support of INFORM2 PDU is optional.

Table 31: INFORM2 PDU contents

Information element	Length	Type	C/O/M	Remark
SS type	6	1	М	Defined in ETSI EN 300 392-9 [4]
CF-PDU type	5	1	М	INFORM2
Invoked call forwarding type	2	1	М	

### 5.2.1.10 INFORM4 PDU

The INFORM4 PDU is sent from the forwarding SwMI to the forwarded-to SwMI. Both in the case of call forwarding by re-routeing and of call forwarding by forward switching this PDU shall be sent from the SS-CF invoking SwMI to the forwarded-to SwMI.

INFORM4 PDU shall contain the SS-CF information elements described in table 32.

- NOTE 1: This PDU is not planned to be used to indicate call forwarding due to migration.
- NOTE 2: Presentation restriction overriding mechanisms are outside the scope of the present document.
- NOTE 3: Only ITSI/GTSI addressing is used as this PDU is only used over the ISI.

**Table 32: INFORM4 PDU contents** 

Information element	Length	Type	C/O/M	Remark
SS type	6	1	М	Defined in ETSI EN 300 392-9 [4]
CF-PDU type	5	1	М	INFORM4
Original forwarding type	2	1	M	
Original forwarding user identity	1	1	М	Note 1
presentation				
Original called user ISSI/GSSI	24	1	M	
Original called user extension	24	1	M	
Number of external subscriber number	5	1	M	Note 2
digits of the original called user				
External subscriber number digit of the	4		С	Repeatable, note 3
original called user				
Last forwarding user identity presentation	1	1	М	Note 1
Last forwarding information present	1	1	M	
Last forwarding type	2		С	Note 4
Last forwarding user ISSI/GSSI	24		С	Note 4
Last forwarding user extension	24		С	Note 4

NOTE 1: The value of this information element is repeating equivalent SS-CI information element value as it is not conveyed by the SS-CI, which is carrying the calling user information. This information is provided for subsequent SS-CF invocations for generation INFORM5 PDU.

NOTE 2: Although this information element is always present, its presentation to the forwarded to user is defined by the "Original forwarding user identity presentation" information element and rules in the SS-CI [9].

- NOTE 3: This information element shall be present as many times as indicated by the "Number of the original called user external subscriber number digits" information element.
- NOTE 4: This information element shall be present only if the Last forwarding information present information element has value "identity present". Although this information element may be present, its presentation to the forwarded-to user is defined by the "Last forwarding user identity presentation" information element and rules in the SS-CI.

#### 5.2.1.11 INFORM5 PDU

The INFORM5 PDU is sent by the forwarding SwMI to the user C MS application to indicate that the call it is receiving is a redirected call. Depending upon the subscription option of the last forwarding (served) user, the forwarded-to user shall or shall not receive the last forwarding (served) user number. INFORM5 PDU shall contain the SS-CF information elements described in table 33.

NOTE: The INFORM5 PDU can be replaced by notification indicator information element value "Call is forwarded (diverting)", "CFU invoked", "CFB invoked", "CFNRc invoked" or "CFNRy invoked" especially when no forwarding user information is available.

Support of the INFORM5 PDU is optional.

Table 33: INFORM5 PDU contents

Information element	Length	Type	C/O/M	Remark
SS type	6	1	M	Defined in ETSI EN 300 392-9 [4]
CF-PDU type	5	1	M	INFORM5
Original call forwarding type	2	2	0	
Address type of the originally called user	2	2	0	Notes 1 and 2
Original called user ISSI/GSSI	24		С	Note 3
Original called user extension	24		С	Note 3
Number of external subscriber number	5	2	0	Note 4
digits of the original forwarding user				
External subscriber number digit of the	4		С	Repeatable, note 5
original forwarding user				
Last call forwarding type	2	2	0	
Address type of the last forwarding user	2	2	0	Notes 2 and 6
Last forwarding user ISSI/GSSI	24		С	Note 7
Last forwarding user extension	24		С	Note 7

- NOTE 1: This information element can only be included if no restriction exists at the original called user ITSI/GTSI.
- NOTE 2: Only address types "Short Subscriber Identity (SSI)" and "TETRA Subscriber Identity (TSI)" are applicable, refer to ETSI EN 300 392-9 [4], clause 8.4.1.
- NOTE 3: This information element shall be present as defined by the Address type of the originally called user information element.
- NOTE 4: This information element shall be present only if it is provided by the external network at interworking and the call to the TETRA user is forwarded by the external network call forwarding supplementary service. The call may be considered as well to be a normal incoming call from the external network and no SS-CF is invoked in the TETRA side.
- NOTE 5: This information element shall be present as many times as defined by the Number of the original forwarding user external subscriber number digits information element.
- NOTE 6: This information element shall only be included if no restriction exists at the last forwarding ITSI/GTSI. This information element is valid only in the case of multiple call forwarding invocations in TETRA systems.
- NOTE 7: This information element shall be present as defined by the Address type of the last forwarding user information element.

#### 5.2.1.12 INFORM8 PDU

The INFORM8 PDU may be sent to the served user MS application from its home SwMI to indicate activation of SS-CF.

INFORM8 PDU shall contain the SS-CF information elements described in table 34.

NOTE 1: This PDU may be sent in the case where the activation is done by an authorized user different from the served user.

NOTE 2: Instead INFORM8 PDU a notification information element with value "Forwarding (diversion) activated" may be used.

Support of INFORM8 PDU is optional.

Table 34: INFORM8 PDU contents

Information element	Length	Туре	C/O/M	Remark
SS type	6	1	M	Defined in ETSI EN 300 392-9 [4]
CF-PDU type	5	1	M	INFORM8
Call forwarding types for voice calls	4	1	M	Defined in clause 5.2.2.11
Call forwarding types for circuit mode	4	1	M	Defined in clause 5.2.2.11
data				
Call forwarding types for SDS	4	1	M	Note 1
				Defined in clause 5.2.2.11
Address type of the forwarded-to user	2	2	0	Note 2
Forwarded-to user SSI	24		С	Note 3
Forwarded-to user extension	24		С	Note 3
Number of external subscriber number	5	2	0	
digits of forwarded-to user				
External subscriber number digit	4		С	Note 4
Call forwarding types for STATUS	4	2	0	Note 1
				Defined in clause 5.2.2.11

- NOTE 1: In the present document only values "None" and "CFU" are applicable.
- NOTE 2: Only address types "Short Subscriber Identity (SSI)" and "TETRA Subscriber Identity (TSI)" are applicable, refer to ETSI EN 300 392-9 [4], clause 8.4.1.
- NOTE 3: This information element shall be present as defined by the Address type of the forwarded-to user information element.
- NOTE 4: This information element shall be present as many times as defined by the number of external subscriber number digits of forwarded-to user information element.

#### 5.2.1.13 INFORM9 PDU

The INFORM9 PDU may be sent to the served user MS application from its home SwMI to indicate deactivation of SS-CF.

INFORM9 PDU shall contain the SS-CF information elements described in table 35.

NOTE: This PDU is sent in the case where the deactivation is done by an authorized user different from the served user.

Support of INFORM9 PDU is optional.

Table 35: INFORM9 PDU contents

Information element	Length	Type	C/O/M	Remark
SS type	6	1	M	Defined in ETSI EN 300 392-9 [4]
CF-PDU type	5	1	M	INFORM9
Forwarding types for voice calls	4	1	M	Defined in clause 5.2.2.11
Forwarding types for circuit mode data	4	1	M	Defined in clause 5.2.2.11
Forwarding types for SDS	4	1	M	Note 1
				Defined in clause 5.2.2.11
Address type of the forwarded-to user	2	2	0	Note 2
Forwarded-to user SSI	24		С	Note 3
Forwarded-to user extension	24		С	Note 3
Number of external subscriber number	5	2	0	
digits of forwarded-to user				
External subscriber number digit	4		С	Note 4
Call forwarding types for STATUS	4	2	0	Note 1
				Defined in clause 5.2.2.11

- NOTE 1: In the present document only values "None" and "CFU" are applicable.
- NOTE 2: Only address types "Short Subscriber Identity (SSI)" and "TETRA Subscriber Identity (TSI)" are applicable, refer to ETSI EN 300 392-9 [4], clause 8.4.1.
- NOTE 3: This information element shall be present as defined by the Address type of the forwarded-to user information element.
- NOTE 4: This information element shall be present as many times as defined by the number of external subscriber number digits of forwarded-to user information element.

#### 5.2.1.14 INTERROGATE PDU

The INTERROGATE PDU is sent either by the served user or by the authorized user MS application to the served user home SwMI to interrogate the status of SS-CF.

INTERROGATE PDU shall contain the SS-CF information elements described in table 36.

Support of INTERROGATE PDU is optional.

**Table 36: INTERROGATE PDU contents** 

Information element	Length	Type	C/O/M	Remark
SS type	6	1	M	Defined in ETSI EN 300 392-9 [4]
CF-PDU type	5	1	M	INTERROGATE
Interrogating user type	1	1	M	
Address type of the served user	2		С	Notes 1 and 2
Served user SSI	24		С	Note 3
Served user extension	24		С	Note 3

- NOTE 1: This information element shall be present only, when the interrogating user type value is "authorized user".
- NOTE 2: Only address types "Short Subscriber Identity (SSI)" and "TETRA Subscriber Identity (TSI)" are applicable, refer to ETSI EN 300 392-9 [4], clause 8.4.1.
- NOTE 3: This information element shall be present as defined by the Address type of the served user information element.

#### 5.2.1.15 INTERROGATE ACK PDU

The INTERROGATE ACK PDU is sent to the interrogating user MS application by the home SwMI of the served user as the response to the interrogation.INTERROGATE ACK PDU shall contain the SS-CF information elements described in table 37.

Support of INTERROGATE ACK PDU is mandatory, if INTERROGATE PDU is supported.

**Table 37: INTERROGATE ACK PDU contents** 

Informa	ation element	Length	Туре	C/O/M	Remark	
SS type		6	1	М	Defined in ETSI EN 300 392-9 [4]	
CF-PDU type		5	1	M	INTERROGATE ACK	
Accept/reject		1	1	М		
Reject cause		4		С	Note 1	
Number of forward	ded-to users	4		С	Note 2	
Forwarded-to defi	nition	varies		С	Note 3	
Number of enable	d authorized users	4		С	Note 2	
Enabled authorize	ed user definition	varies		С	Notes 4 and 5	
	NOTE 1: This information element shall be present when the Accept/reject information value is "Rejected".					
NOTE 2: This inf	NOTE 2: This information element shall be present when the Accept/reject information value is "Accepted".					
NOTE 3: This information element shall be present as many times as defined by the number of forwarded-to users' information element.						
NOTE 4: This information element shall be present as many times as defined by the number of enabled authorized users' information element.						

Interrogation of disabled authorized users is outside the scope of the present document.

#### 5.2.1.16 INTERROGATE2 PDU

NOTE 5:

The INTERROGATE2 PDU is sent by the forwarded-to user MS application to the served user home SwMI to interrogate the status of SS-CF on him.

INTERROGATE2 PDU shall contain the SS-CF information elements described in table 38.

Support of INTERROGATE2 PDU is optional.

**Table 38: INTERROGATE2 PDU contents** 

Information element	Length	Туре	C/O/M	Remark	
SS type	6	1	М	Defined in ETSI EN 300 392-9 [4]	
CF-PDU type	5	1	М	INTERROGATE2	
Call forwarding type	4	1	М	Note	
Basic service information	4	1	М	Note	
NOTE: These information elements shall define which basic services for indicated call forwarding types are interrogated.					

#### 5.2.1.17 INTERROGATE2 ACK PDU

The INTERROGATE2 ACK PDU is sent to the forwarded-to user MS application by the served user home SwMI as the response to the interrogation of the status of SS-CF activations towards him.

INTERROGATE2 ACK PDU shall contain the SS-CF information elements described in table 39.

Support of INTERROGATE2 ACK PDU is mandatory, if INTERROGATE2 PDU is supported.

**Table 39: INTERROGATE2 ACK PDU contents** 

Information element	Length	Type	C/O/M	Remark
SS type	6	1	M	Defined in ETSI EN 300 392-9 [4]
CF-PDU type	5	1	M	INTERROGATE2 ACK
Accept/reject	1	1	M	
Reject cause	4		С	Note 1
Number of served user definitions	4		С	Note 2
Served user definition	varies		С	Note 3

- NOTE 1: This information element shall be present only, if the accept/reject information element has value "Rejected".
- NOTE 2: This information element shall be present only, if the accept/reject information element has value "Accepted".
- NOTE 3: This information element shall be present as many times as defined by the number of served user definitions information element.

#### 5.2.1.18 REPORT PDU

The REPORT PDU is sent to the served user home SwMI from the served user visited SwMI to report on invocation of SS-CF by the served user and for which service with which forwarded-to user.

- NOTE 1: The periodicity of the emission of this PDU is outside the scope of the present document and is implementation dependent; when not sent at each invocation of SS-CF, the REPORT PDU may be repeated to report each invocation which occurred since the last reporting.
- NOTE 2: Whether the REPORT PDU is sent at periodic intervals of time or is sent on request from the home SwMI is also implementation dependent.

REPORT PDU shall contain the SS-CF information elements described in table 40.

The support of REPORT PDU is optional.

**Table 40: REPORT PDU contents** 

Information element	Length	Type	C/O/M	Remark
SS type	6	1	M	Defined in ETSI EN 300 392-9 [4]
CF-PDU type	5	1	M	REPORT
Invoked call forwarding type	2	1	M	
Served user ITSI	48	1	M	
Basic service information	4	1	M	
Forwarded-to user ITSI	48	1	M	
Number of external subscriber number	5	1	M	
digits				
External subscriber number digit	4	1	С	Repeatable, note 1
External subscriber number parameters	9	2	0	Note 2

NOTE 1: This information element shall be present as defined by the number of external subscriber number digits information element.

NOTE 2: This information element may be present, when the forwarded-to user is external.

#### 5.2.1.19 CHANGE ACTIVATION PDU

The CHANGE ACTIVATION PDU is sent by the authorized or forwarded-to user MS application to the served user home SwMI to either activate or deactivate SS-CF as defined by a previous PARAMETERISE PDU or by other means.

- NOTE 1: It is assumed that both the served user and the authorized user are not external subscribers to TETRA.
- NOTE 2: Any forwarded-to user may act as an authorized user for the change activation function of call forwarding types and basic services where this user is a forwarded-to user.
- CHANGE ACTIVATION PDU shall contain the SS-CF information elements described in table 41.

NOTE 3: The CHANGE ACTIVATION PDU has no add and/or change activation definitions functionality on the forwarded-to user contrary to the ACTIVATE PDU, refer to clause 5.2.1.1.

Support of CHANGE ACTIVATION PDU is recommended.

Table 41: CHANGE ACTIVATION PDU contents

Information element	Length	Type	C/O/M	Remark
SS type	6	1	M	Defined in ETSI EN 300 392-9 [4]
CF-PDU type	5	1	M	CHANGE ACTIVATION
Activation/deactivation	1	1	M	
Forwarding types and basic services	16	1	M	Note 1
Activation changing user type	2	1	M	
Address type of the served user	2		С	Notes 2 and 3
Served user SSI	24		С	Note 4
Served user extension	24		С	Note 4

- NOTE 1: In the present document only values "None" and "CFU" are applicable to SDS and STATUS.
- NOTE 2: This information element shall be present only, when the activation changing user type value is:
  - Authorized user (other than the served user);
  - In all other cases the information element shall not be present.
- NOTE 3: Only address types "Short Subscriber Identity (SSI)" and "TETRA Subscriber Identity (TSI)" are applicable, refer to ETSI EN 300 392-9 [4], clause 8.4.1.
- NOTE 4: This information element shall be present only if the Address type of the served user is present and as defined in that information element.

## 5.2.1.20 CHANGE ACTIVATION ACK PDU

The CHANGE ACTIVATION ACK PDU is sent to the authorized or forwarded-to user, as appropriate, MS application from the served user home SwMI through the authorized user home SwMI to either accept activation of SS-CF or to reject activation of SS-CF with a reject cause. In the case where the authorized user is the served user, this PDU is sent from the served user SwMI to the served user MS application.

CHANGE ACTIVATION ACK PDU shall contain the SS-CF information elements described in table 42. If there are more than one forwarded-to user and that is informed to the activating user, then multiple CHANGE ACTIVATION ACK PDUs shall be sent.

NOTE: The CHANGE ACTIVATION ACK PDU defines call forwarding types and basic services that are either activated or deactivated on the forwarded-to user due to the CHANGE ACTIVATION PDU.

Support of CHANGE ACTIVATION ACK PDU is mandatory, if CHANGE ACTIVATION PDU is supported.

Table 42: CHANGE ACTIVATION ACK PDU contents

Information element	Length	Type	C/O/M	Remark
SS type	6	1	М	Defined in ETSI EN 300 392-9 [4]
CF-PDU type	5	1	M	CHANGE ACTIVATION ACK
Accept/reject	1	1	M	
Reject cause	4		С	Note 1
Activation/deactivation	1	1	М	
Forwarding types and basic services	1	1	M	
present				
Forwarding types and basic services	16		С	Note 2
Activation changing user type	2	1	M	
Address type of the served user	2		С	Note 3
Served user SSI	24		С	Note 4
Served user extension	24		С	Note 4

- NOTE 1: Shall be present, if the Accept/reject information element value is "rejected".
- NOTE 2: This information element shall be only present, when the Forwarding types and basic services present information element value is "Present".
- NOTE 3: This information element shall be present only, when the Activation changing user is:
  - Authorized user (other than served user);
  - In all other cases the information element shall not be present.
- NOTE 4: This information element shall be present only if the Address type of the served user is present and as defined in that information element.

#### 5.2.1.21 PARAMETERISE PDU

The PARAMETERISE PDU is sent by the authorized user MS application to the served user home SwMI to parameterise SS-CF or to remove parameters. Only those parameters that are indicated (set to "1") in the forwarding types and basic services information element shall be modified. All other existing parameters shall remain untouched.

NOTE 1: It is assumed that both the served user and the authorized user are not external subscribers to TETRA.

PARAMETERISE PDU shall contain the SS-CF information elements described in table 43.

NOTE 2: The PARAMETERISE PDU defines, adds or removes parameters for a later activation on the forwarded-to user.

Support of PARAMETERISE PDU is recommended.

**Table 43: PARAMETERISE PDU contents** 

Information element	Length	Туре	C/O/M	Remark
SS type	6	1	M	Defined in ETSI EN 300 392-9 [4]
CF-PDU type	5	1	M	PARAMETERISE
Forwarding types and basic services	16	1	M	
Parameters addition/removal	1	1	M	
Forwarded-to user address	varies	1	С	Note 1
Parameterising user type	2	1	M	
Address type of the served user	2		С	Note 2
Served user SSI	24		С	Note 3
Served user extension	24		С	Note 3

- NOTE 1: This information element shall be present, if the Parameter addition/removal information element value is "addition".
- NOTE 2: This information element shall be present only, if the parameterising user is:
  - authorized user (different to the served user).
- NOTE 3: This information element shall be present only if the Address type of the served user is present and as defined in that information element.

#### 5.2.1.22 PARAMETERISE ACK PDU

The PARAMETERISE ACK PDU is sent to the authorized user MS application from the served user home SwMI through the authorized user home SwMI to either accept parametrising of SS-CF or to reject parametrising of SS-CF with a reject cause. In the case where the authorized user is the served user, this PDU is sent from the served user SwMI to the served user MS application.

PARAMETERISE ACK PDU shall contain the SS-CF information elements described in table 44.

Support of PARAMETERISE ACK PDU is mandatory, if PARAMETERISE PDU is supported.

**Table 44: PARAMETERISE ACK PDU contents** 

Information element	Length	Туре	C/O/M	Remark
SS type	6	1	М	Defined in ETSI EN 300 392-9 [4]
CF-PDU type	5	1	М	PARAMETERISE ACK
Accept/reject	1	1	М	
Reject cause	4		С	Note 1
Forwarding types and basic services	16		М	
Parameters addition/removal	1	1	M	
Forwarded-to user address	varies		С	Note 2
Parameterising user type	2	1	M	
Address type of the served user	2		С	Note 3
Served user SSI	24		С	Note 4
Served user extension	24		С	Note 4

- NOTE 1: This information element shall be present, if the Accept/reject information element value is "rejected".
- NOTE 2: This information element shall be present, if the Parameter addition/removal information element value is "addition".
- NOTE 3: This information element shall be present only, when the Parameterising user type has value "authorized user" (other than the served user).
- NOTE 4: This information element shall be present only if the Address type of the served user is present and as defined in that information element.

## 5.2.1.23 INTERROGATE STATUS PDU

The INTERROGATE STATUS PDU is sent either by the served user or by the authorized user MS application to the served user home SwMI to interrogate the status of SS-CF.

INTERROGATE STATUS PDU shall contain the SS-CF information elements described in table 45.

NOTE: Some care may be needed, when parameters for an interrogation are set as the potential acknowledgement can be quite long.

Support of INTERROGATE STATUS PDU is optional.

**Table 45: INTERROGATE STATUS PDU contents** 

Information element	Length	Type	C/O/M	Remark
SS type	6	1	M	Defined in ETSI EN 300 392-9 [4]
CF-PDU type	5	1	M	INTERROGATE STATUS
Forwarding types and basic services	16	1	M	
Interrogating user type	1	1	M	
Address type of the served user	2		С	Note 1
Served user SSI	24		С	Note 2
Served user extension	24		С	Note 2

NOTE 1: This information element shall be present only, when the interrogating user type value is "authorized user".

NOTE 2: This information element shall be present as defined by the Address type of the served user information element.

#### 5.2.1.24 INTERROGATE STATUS ACK PDU

The INTERROGATE STATUS ACK PDU is sent to the interrogating user MS application by the home SwMI of the served user as the response to the interrogation.INTERROGATE STATUS ACK PDU shall contain the SS-CF information elements described in table 46.

NOTE: The INTERROGATE STATUS ACK PDU informs which forwarding type and basic service combinations are parameterised and which of those are also activated.

Support of INTERROGATE STATUS ACK PDU is mandatory, if INTERROGATE PDU is supported.

**Table 46: INTERROGATE STATUS ACK PDU contents** 

Information element	Length	Type	C/O/M	Remark		
SS type	6	1	М	Defined in ETSI EN 300 392-9 [4]		
CF-PDU type	5	1	M	INTERROGATE STATUS ACK		
Accept/reject	1	1	M			
Reject cause	4		С	Note 1		
Interrogating user type	1	1	M			
Address type of the served user	2		С	Note 2		
Served user SSI	24		С	Note 3		
Served user extension	24		С	Note 3		
Number of forwarded-to user sets	4		С	Note 4		
Parameterised forwarding types and	16		С	Note 5		
basic services						
Activated forwarding types and basic	16		С	Note 5		
services						
Forwarded-to user address	varies		С	Note 5		
Number of enabled authorized users	4	2	0			
Forwarding types and basic services	16		С	Note 6		
allocated to the enabled authorized user						
Enabled authorized user definition	varies		С	Notes 6 and 7		
NOTE 1: This information element shall be present when the Accept/reject information value is						
"Rejected".						
NOTE 2: This information element shall be present only, when the interrogating user type value in the						
related INTERROGATE STATUS PDU was "authorized user".						

- NOTE 3: This information element shall be present as defined by the Address type of the served user information element.
- NOTE 4: This information element shall be present when the Accept/reject information value is "Accepted".
- NOTE 5: These information elements as a set shall be present as many times as defined by the number of forwarded-to users' information element.
- NOTE 6: This information element shall be present as many times as defined by the number of enabled authorized users' information element.
- NOTE 7: Interrogation of disabled authorized users is outside the scope of the present document.

# 5.2.2 TETRA PDU information element coding

## 5.2.2.1 Accept/reject

Accept/reject Information element is common to a number of PDU responses and shall be coded as defined in table 47.

Table 47: Accept/reject information element contents

Information element	Length	Value	Remark
Accept/reject	1	02	Accepted
		12	Rejected

## 5.2.2.1a Activated forwarding types and basic services

The activated forwarding types and basic services information element shall be encoded as defined to the forwarding types and basic services information element defined in clause 5.2.2.10b.

## 5.2.2.2 Activating/activation changing/deleting/parameterising user type

Activating/activation changing/deleting/parameterising user type information element shall define who is requesting the service. It shall be encoded as defined in table 48.

Table 48: Activating/activation changing/deleting/parameterising user type information element contents

Information element	Length	Value	Remark		
Activating/activation	2	002	Served user		
changing/deleting/parameterising user		012	Authorized user		
type		102	Forwarded-to user, note 1		
		112	External user, notes 1 and 2		
NOTE 1: This information element is not valid for an activating/parameterising user.					
NOTE 2: The use of this information element is outside the scope of the present document.					

NOTE: The activating/parameterising user type information element is encoded using the same values as in the activation changing/deleting user type information element although one bit could have been used for the activating/parameterising user type.

#### 5.2.2.2a Activation/deactivation

Activation/deactivation indicates whether the command is for activation or deactivation and shall be coded as defined in table 48a.

Table 48a: Activation/deactivation information element content

Information element	Length	Value	Remark
Activation/deactivation	1	02	Activation
		12	Deactivation

#### 5.2.2.3 Activation by served user

Activation by served user information element indicates whether the activation/deactivation/interrogation is requested by the served user or not and shall be coded as defined in table 49.

Table 49: Activation by served user information element content

Information element	Length	Value	Remark
Activation by served user	1	02	No
		12	Yes

#### 5.2.2.4 Addressing information elements

#### 5.2.2.4.1 General on addresses

Several information elements are related to subscriber numbers; a generic user number information element text is specified ahead of all other information elements; specific user number such as activating user number information element will refer to that generic user number text unless otherwise noted and/or when not applicable.

Table 50 lists the different user numbers used in the present document in full length. Also shorter addresses are possible as defined by the address type information element.

NOTE: In the present document any TETRA individual subscriber is addressed using its full ITSI (Extension + SSI) and any TETRA group is addressed using its full GTSI (Extension + SSI), when that information is needed by any other than home SwMI of the indicated user. This is line with ETSI EN 300 392-3-1 [5], clause 8.3.1 where ISTI/GTSI are to be used when TETRA end users need to be addressed. PISNs are used for inter SwMI cases.

Table 50: Call forwarding list of information element relating to user numbers

Information element	Length	Туре	C/O/M	Remark
Served user ITSI	48	1		Note 5
Original called user ITSI	48	1		Note 5
Authorized user ITSI	48	1		Note 5
Last forwarding user ITSI	48	1		Note 5
Forwarding user ITSI	48	1		Note 5
Forwarded-to user ITSI	48	1		Note 5
Number of external subscriber number digits of the forwarded to user	5	1	М	Notes 3 and 5
External subscriber number digit for the forwarded to user	4	1	С	Repeatable, notes 1, 3 and 5
External subscriber number parameters of the forwarded to user	9	1	С	Notes 2, 3 and 5
Calling user ITSI	48	1		Note 5
Connected user ITSI	48	1		Note 5
Number of external subscriber number digits of the connected user	5	1	М	Notes 4 and 5
External subscriber number digit of the connected user	4	1	С	Repeatable, notes 1 and 4
External subscriber number parameters of the connected user	9	1	С	Notes 2 and 4

- NOTE 1: Shall be repeated when number of external subscriber number digit non zero.
- NOTE 2: Shall be present when number of external subscriber number digit non zero.
- NOTE 3: Applies when Forwarded-to user is external.
- NOTE 4: Applies when connected user is external.
- NOTE 5: Used as defined in the relevant PDU(s).

#### 5.2.2.4.2 Address type of the authorized user

Definition in ETSI EN 300 392-9 [4], clause 8.4.1 shall apply with the exception that the short number address is not applicable.

#### 5.2.2.4.3 Address type of the forwarded-to user

Definition in ETSI EN 300 392-9 [4], clause 8.4.1 shall apply with the exception that the short number address is not applicable.

#### 5.2.2.4.4 Address type of the last forwarding user

Definition in ETSI EN 300 392-9 [4], clause 8.4.1 shall apply with the exception that the short number address is not applicable.

## 5.2.2.4.5 Address type of the originally called user

Definition in ETSI EN 300 392-9 [4], clause 8.4.1 shall apply with the exception that the short number address is not applicable.

## 5.2.2.4.6 Address type of the served user

Definition in ETSI EN 300 392-9 [4], clause 8.4.1 shall apply with the exception that the short number address is not applicable.

## 5.2.2.5 Basic service information

Basic service information element is a condensed form of the general basic service used in the basic TETRA call and shall be coded as defined in table 51.

Table 51: Basic service information element contents

Information element	Length	Value	Remark
Basic service information	4	00002	None
		00012	Speech
		00102	Circuit mode data
		00112	Speech and circuit mode data
		01002	SDS
		01012	SDS and speech
		01102	SDS and circuit mode data
		01112	SDS, speech and circuit mode data
		10002	STATUS
		10012	STATUS and Speech
		10102	STATUS and Circuit mode data
		10112	STATUS, Speech and circuit mode data
		11002	STATUS and SDS
		1101 <sub>2</sub>	STATUS, SDS and speech
		1110 <sub>2</sub>	STATUS, SDS and circuit mode data
		11112	STATUS, SDS, speech and circuit mode data

# 5.2.2.6 CF-PDU type

CF-PDU type indicates the type of the CF-PDU as defined in table 52.

Table 52: CF-PDU type information element contents

Information element	Length	Value	Remark
CF-PDU type	5	000002	See ETSI EN 300 392-9 [4]
		000012	See ETSI EN 300 392-9 [4]
		000102	See ETSI EN 300 392-9 [4]
		000112	See ETSI EN 300 392-9 [4]
		001002	See ETSI EN 300 392-9 [4]
		001012	ACTIVATE
		001102	ACTIVATE ACK
		001112	DELETE
		010002	DELETE ACK
		010012	DISABLE
		010102	DISABLE ACK
		010112	ENABLE
		011002	ENABLE ACK
		011012	INTERROGATE2
		011102	INTERROGATE2 ACK
		01111 <sub>2</sub>	Reserved
		100002	INFORM2
		100012	INFORM4
		100102	INFORM5
		10011 <sub>2</sub>	CHANGE ACTIVATION
		101002	CHANGE ACTIVATION ACK
		10101 <sub>2</sub>	INFORM8
		10110 <sub>2</sub>	INFORM9
		10111 <sub>2</sub>	INTERROGATE
		110002	INTERROGATE ACK
		11001 <sub>2</sub>	REPORT
		110102	PARAMETERISE
		11011 <sub>2</sub>	PARAMETERISE ACK
		111002	INTERROGATE STATUS
		11101 <sub>2</sub>	INTERROGATE STATUS ACK
		11110 <sub>2</sub>	Reserved
		11111 <sub>2</sub>	Reserved

#### 5.2.2.7 Enabled authorized user definition

The enabled authorized user definition shall contain information elements as defined in table 53.

Table 53: Enabled authorized user definition information element contents

Information element	Length	Type	C/O/M	Remarks
Forwarding types for voice calls	4	1	M	Note 3
-				Defined in clause 5.2.2.11
Forwarding types for circuit mode data	4	1	M	Note 3
				Defined in clause 5.2.2.11
Forwarding types for SDS	4	1	M	Notes 3 and 4
				Defined in clause 5.2.2.11
Address type of the authorized user	2	1	M	Note 1
Authorized user SSI	24		С	Note 2
Authorized user extension	24		С	Note 2
Call forwarding types for STATUS	4	2	0	Notes 3 and 4
				Defined in clause 5.2.2.11

- NOTE 1: Only address types "Short Subscriber Identity (SSI)" and "TETRA Subscriber Identity (TSI)" are applicable, refer to ETSI EN 300 392-9 [4], clause 8.4.1.
- NOTE 2: This information element shall be present as defined by the Address type of the forwarded-to user information element.
- NOTE 3: This information element shall indicate those call forwarding types for which the enabled authorized user has activating/deactivating authorizations.
- NOTE 4: In the present document only values "None" and "CFU" are applicable.

#### 5.2.2.8 External subscriber number

Where an external subscriber number is to be indicated in an SS-CF PDU, e.g. an external party identification, it shall be constructed as defined in ETSI EN 300 392-9 [4], clause 8.4.3. The external subscriber number may be also extended with a qualifier.

## 5.2.2.9 External subscriber number digit

The external subscriber number digit may be also extended with a qualifier e.g. "external subscriber number digit of the last forwarding user". The external subscriber number digit information element shall be encoded as defined in ETSI EN 300 392-9 [4], clause 8.4.3 or more precisely in ETSI EN 300 392-2 [1], clause 14.8.20.

#### 5.2.2.10 Forwarded-to definition

The forwarded-to definition shall contain information elements as defined in table 54.

Table 54: Forwarded-to definition information element contents

Information element	Length	Type	C/O/M	Remarks
Forwarding types for voice calls	4	1	M	Note 1
Forwarding types for circuit mode data	4	1	M	Note 1
Forwarding types for SDS	4	1	М	Notes 1 and 2
Address type of the forwarded-to user	2	1	M	Note 3
Forwarded-to user SSI	24		С	Note 4
Forwarded-to user extension	24		С	Note 4
Number of external subscriber number	5	2	0	Note 5
digits of forwarded-to user				
External subscriber number digit	4		С	Note 6
Forwarding types for STATUS	4	2	0	Notes 1 and 2

- NOTE 1: As the CFU for a basic service type overrides all the other forwarding types for that basic service, its addition to an activation request with the other forwarding types in effect activates only SS-CFU. In deactivation/deletion request CFU for a basic service type is applicable to the CFU only.
- NOTE 2: In the present document only values "None" and "CFU" are applicable.
- NOTE 3: Only address types "Short Subscriber Identity (SSI)" and "TETRA Subscriber Identity (TSI)" are applicable, refer to ETSI EN 300 392-9 [4], clause 8.4.1.
- NOTE 4: This information element shall be present as defined by the Address type of the forwarded-to user information element.
- NOTE 5: When an external subscriber number is used the Forwarded-to user address information elements shall indicate the related gateway number.
- NOTE 6: This information element shall be present as many times as defined by the number of external subscriber number digits of forwarded-to user information element.

#### 5.2.2.10a Forwarded-to user address

The forwarded-to user address definition shall contain information elements as defined in table 55.

Table 55: Forwarded-to user address definition information element contents

Information element	Length	Туре	C/O/M	Remarks
Address type of the forwarded-to user	2	1	M	Note 1
Forwarded-to user SSI	24		С	Note 2
Forwarded-to user extension	24		С	Note 2
Number of external subscriber number	5	2	0	Note 3
digits of forwarded-to user				
External subscriber number digit	4		С	Note 4

- NOTE 1: Only address types "Short Subscriber Identity (SSI)" and "TETRA Subscriber Identity (TSI)" are applicable, refer to ETSI EN 300 392-9 [4], clause 8.4.1.
- NOTE 2: This information element shall be present as defined by the Address type of the forwarded-to user information element.
- NOTE 3: When an external subscriber number is used the Forwarded-to user address information elements shall indicate the related gateway number.
- NOTE 4: This information element shall be present as many times as defined by the number of external subscriber number digits of forwarded-to user information element.

## 5.2.2.10b Forwarding types and basic services

The forwarding types and basic services shall contain information elements as defined in table 56. This information element encoding is also used for "Activated forwarding types and basic services", "Parameterised forwarding types and basic services", "Forwarding types and basic services allocated to the enabled authorized user".

Table 56: Forwarding types and basic services information element contents

Information element	Length	Туре	C/O/M	Remarks	
Forwarding types for voice calls	4	1	М		
Forwarding types for circuit mode data	4	1	М		
Forwarding types for SDS	4	1	М	Note	
Forwarding types for STATUS	4	1	М	Note	
NOTE: In the present document only values "None" and "CFU" are applicable.					

## 5.2.2.10c Forwarding types and basic services present

The forwarding types and basic services present information element shall be coded as defined in table 57.

Table 57: Forwarding types and basic services present information element contents

Information element	Length	Value	Remark
Forwarding types and basic services	1	02	Not present
present		12	Present

## 5.2.2.11 Forwarding types

The forwarding types information element shall identify the specific invocation of one of the four forwarding types. It shall be encoded as defined in table 58. The values forms a bit map and multiple combinations can be formed by adding the values of each selected type together e.g. for indication for CFB and CFNRc the value is  $1010_2$  (10).

NOTE 1: As the CFU overrides all the other types its addition to an activation request with the other forwarding types in effect activates only SS-CFU, but due to potential parameterisation also other call forwarding types can be applicable after deactivation/deletion/removal of the CFU.

NOTE 2: In the present document "forwarding types" is used to cover also SDS and STATUS messages. "Invoked call forwarding type" is used to highlight that the type and instance is related to a call.

Table 58: Forwarding type information element content

Information element	Length	Value	Remark
Forwarding types	4	00002	None
		00012	CFU
		00102	CFB
		01002	CFNRy
		1000 <sub>2</sub>	CFNRc
		1001 <sub>2</sub>	CFU and CFNRc
		etc.	etc.
		1111 <sub>2</sub>	CFU, CFB, CFNRy and CFNRc

## 5.2.2.11a Interrogating user type

The interrogating user type information element shall be encoded as defined in table 59.

Table 59: Interrogating user type information element contents

Information element	Length	Value	Remark
Interrogating user type	1	02	Served user
		12	Authorized user

## 5.2.2.12 Invoked call forwarding type

The invoked call forwarding type information element shall identify the specific forwarding type of the forwarded call. It shall be encoded as defined in table 60.

Table 60: Invoked call forwarding type information element content

Information element	Length	Value	Remark
Invoked call forwarding type	2	002	CFU
		012	CFB
		102	CFNRy
		112	CFNRc

## 5.2.2.13 Last forwarding type

The last forwarding type information element shall identify the last forwarding type of the forwarded call. It shall be encoded as defined for invoked call forwarding type information element in table 60.

## 5.2.2.14 Number of external subscriber number digits

Number of external subscriber number digits information element is also used in format e.g. Number of external subscriber number digits of the original forwarding user, when needed. The Number of external subscriber number digits shall be encoded as defined in ETSI EN 300 392-9 [4], clause 8.4.3, table 19.

## 5.2.2.15 Original forwarding type

The original forwarding type information element shall identify the specific last forwarding type of the forwarded call. It shall be encoded as defined for invoked call forwarding type information element in table 60.

#### 5.2.2.15a Parameters addition/removal

Parameters addition/removal information element indicates whether parameters added or removed and shall be coded as defined in table 61.

Table 61: Parameters addition/removal information element content

Information element	Length	Value	Remark
Parameters addition/removal	1	02	Removal
		12	Addition

## 5.2.2.16 Reject cause

The reject cause information element is a generic information element which regroups reject causes common to several PDUs; some of the values may not apply to some PDUs. Reject cause information element shall be encoded as defined in table 62.

Table 62: Reject cause information element contents

Information element	Length	Value	Remarks
Reject cause	4	00002	Rejected for any cause (unspecified)
		00012	User not subscribed to any CFx service
		00102	User not subscribed to the specified CFx service
		00112	No SS-CFx available
		01002	Specified SS-CFx not available
		01012	Invalid served user number
		01102	CFx not provided for speech service
		0111 <sub>2</sub>	CFx not provided for data service
		10002	Invalid forwarded-to user number
		1001 <sub>2</sub>	Temporarily unavailable
		10102	Not authorized, note 2
		1011 <sub>2</sub>	Invalid authorized user number
		11002	Special service number not allowed, note 1
		1101 <sub>2</sub>	CFx not provided for SDS
		11102	No SS-CF parameterised
		1111 <sub>2</sub>	CFx not provided for STATUS

NOTE 1: Call forwarding may not be allowed to certain numbers such as gateway or emergency numbers. NOTE 2: Typical reasons could be "Not authorized to request the service", "User identity not confirmed".

## 5.2.2.17 Served user definition

The served user definition shall contain information elements as defined in table 63.

Table 63: Served user definition information element contents

Information element	Length	Туре	C/O/M	Remarks
Forwarding types for voice calls	4	1	М	Note 1
				Defined in clause 5.2.2.11
Forwarding types for circuit mode data	4	1	M	Note 1
				Defined in clause 5.2.2.11
Forwarding types for SDS	4	1	М	Notes 1 and 2
				Defined in clause 5.2.2.11
Address type of the served user	2	1	M	Note 3
Served user SSI	24		С	Note 4
Served user extension	24		С	Note 4
Forwarding types for STATUS	4	2	0	Notes 1 and 2
				Defined in clause 5.2.2.11

NOTE 1: This information element shall indicate for which call forwarding types are activated on the served user.

NOTE 2: In the present document only values "None" and "CFU" are applicable.

NOTE 3: Only address types "Short Subscriber Identity (SSI)" and "TETRA Subscriber Identity (TSI)" are applicable, refer to ETSI EN 300 392-9 [4], clause 8.4.1.

NOTE 4: This information element shall be present as defined by the Address type of the forwarded-to user information element.

#### 5.2.2.18 SS-CF invocation counter

The SS-CF invocation counter information element shall identify the successive number of forwarding invocation that a call has encountered. It shall be used to limit the number of call forwarding invocations of a call e.g. to avoid infinite loops. It shall be encoded as defined in table 64.

NOTE: The maximum value of the SS-CF invocation counter is network dependent and is outside the scope of the present document.

Table 64: SS-CF invocation counter information element content

Information element	Length	Value	Remark
SS-CF invocation counter	5	000002	No forwarding
		00001 to 11101 <sub>2</sub>	Normal number of call forwarding (1-29)
		11110 to 11111 <sub>2</sub>	Reserved

## 5.2.2.19 SS type

SS type indicates the type of supplementary service to which the PDU belongs. The coding of the information element SS type shall be as defined in table 5 of ETSI EN 300 392-9 [4].

NOTE: All four SS-CF (CFU, CFB, CFNRy and CFNRc) use the same SS-type; they can be distinguished by the (invoked call) forwarding type information element.

## 5.2.3 Additional coding requirements over the ISI

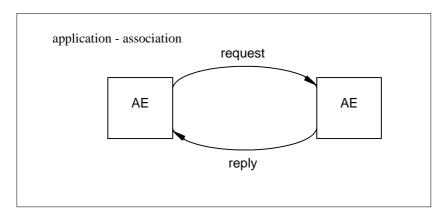
Remote operations protocol and application association control.

The Remote Operations (RO) protocol is defined in Recommendations ITU-T X.219 [18] and X.229 [19]. The generic procedures defined in the present document provide an encoding mechanism for the transport and use of this RO protocol in the PISN environment for the provision of supplementary services or additional network features.

In the OSI environment, communication between application processes is represented in terms of communication between a pair of Application Entities (AEs). Communication between application entities is inherently interactive. Typically, one entity requests that a particular operation be performed; the other entity attempts to perform the operation and then reports the outcome of the attempts. The concept of Remote Operations is a vehicle for supporting interactive applications of this type.

The generic structure of an operation is an elementary request/reply interaction. Operations are carried out within the context of an application-association.

Figure 1 models this view.



**Figure 1: Remote Operations Model** 

Operations invoked by one AE (the invoker) are performed by the other AE (the performer). Operations may be classified according to whether the performer of an operation is expected to report its outcome:

- in the case of success or failure (a result reply is returned if the operation is successful, an error reply is returned if the operation is unsuccessful);
- in case of failure only (no reply is returned if the operation is successful, an error reply is returned if the operation is unsuccessful);
- in case of success only (a result reply is returned if the operation is successful, no reply is returned if the operation is unsuccessful);
- or not at all (neither a result nor an error reply is returned, whether the operation was successful or not).

Operations may also be classified according to two possible operation modes: synchronous, in which the invoker requires a reply from the performer before invoking another operation; and asynchronous, in which the invoker may continue to invoke further operations without awaiting a reply.

The following Operation Classes are defined:

- Operation Class 1: Synchronous, reporting success or failure (result or error);

- Operation Class 2: Asynchronous, reporting success or failure (result or error);

- Operation Class 3: Asynchronous, reporting failure (error) only, if any;

Operation Class 4: Asynchronous, reporting success (result) only;

- Operation Class 5: Asynchronous, outcome not reported.

The Operation Class of each operation is agreed to be Operation Class 3 between application entities for this SS-CF Application Protocol.

An application association defines the relationship between a pair of AEs, and is formed by the exchange of application (in this case supplementary services) Protocol Control information through the use of the services of underlying layers. The AE that initiates an association is called the association initiating AE, or the association initiator, while the AE that responds to the initiation of an application association by another AE is called the association responding AE, or the association responder.

NOTE 1: In the application of ROSE for the support of supplementary services in PSS1 the underlying services used by ROSE are those provided by GFT-Control or those provided by the Association Control Service Element (ACSE). No use is made of the services of the Reliable Transport Service Element (RTSE).

Application associations are classified by which application-entity is allowed to invoke operations:

- Association Class 1: Only the association-initiating application-entity can invoke operations;
- Association Class 2: Only the association-responding application-entity can invoke operations;
- Association Class 3: Both the association-initiating and the association-responding application-entities can invoke operations.

The present document assumes Application associations of Association Class 3.

The explicit control of an application-association (establishment, release and abort) is performed by the Association Control Service Element (ACSE) defined in Recommendation ITU-T X.217 [20].

The following shall apply with the exception noted below for the PSS1 facility information element carrying an APDU of the ROSE operation used by ANF-ISISS for SS-CF PDUs:

- both the sourceEntity and destinationEntity data elements in the Network Facility Extension of this PSS1 facility information element shall contain the value endPINX;
- no interpretation APDU shall be included in this PSS1 facility information element.

- NOTE 2: In the case of multiple call forwarding, the sourceEntity and destinationEntity data elements in the Network Facility Extension of this PSS1 facility information element does not contain the value endPINX but the served user home SwMI PINX value excepted in the case of Facility.
- NOTE 3: This last note gives served user SwMI the role of anchor; not all SS-CF signalling goes back to the originating SwMI.

TETRA PDUs such as ACTIVATE shall be encoded in the IsiArgument tetraMessage IMPLICIT OCTET STRING of the ROSE Invoke APDU in support of TETRA encoding PDU as defined in clause 8.4.1 of ETSI EN 300 392-3-1 [5]. The expected TETRA reply PDU ACTIVATE ACK shall be encoded in the IsiArgument tetraMessage IMPLICIT OCTET STRING of another ROSE Invoke APDU (in the opposite direction) defined in the same clause.

In the case of unconfirmed information flows such as INFORMn, the TETRA PDU such as INFORMn shall be encoded in the IsiArgument tetraMessage IMPLICIT OCTET STRING of the ROSE Invoke APDU in support of TETRA encoding PDU as defined in clause 8.4.1 of ETSI EN 300 392-3-1 [5].

NOTE 4: The actions resulting from reception of ERRORS in reply to the ROSE Invoke APDU such as retry, time-out are outside the scope of the present document.

## 5.3 SS-CF State Definitions

## 5.3.1 General on state definitions

The state definitions are used in the present document for protocol definition purposes. Implementations may not apply those states and the states are not normative.

The chosen states of the protocol or actually stateless protocol supports a single action request and a response or responses to it without an explicit reference between the request and response or responses. A side-effect of this is that if the user sends another request for the same service, then the received response may be either a response to the first or second request. The service requesting user should wait a response or a suitable time allowing responding entity perform the requested action before sending a new request.

Possible timers and timer values for completion of requested services are outside the scope of the present document.

# 5.3.2 States at the calling user MS

For SS-CF procedures a single state idle is used.

# 5.3.3 States at the originating SwMI

The SS-CF procedures for the originating SwMI are presented using only a single SS-CF state idle.

#### 5.3.4 States at the Served User MS

The SS-CF procedures use a single state idle.

#### 5.3.5 States at the served user SwMI

The SS-CF procedures for the served user SwMI are written using a single state idle.

## 5.3.6 States at the forwarded-to user MS

The SS-CF is presented using a single state idle.

#### 5.3.7 States at the forwarded-to SwMI

The SS-CF procedures for the forwarded-to SwMI are written using a single state idle.

# 5.3.8 States at the re-routeing SwMI

The SS-CF procedures for the forwarding SwMI are written using a single state idle.

#### 5.3.9 States at the authorized user MS

The SS-CF procedures are presented using a single state idle.

## 5.3.10 States at the Activating SwMI

The SS-CF procedures for the activating SwMI are written using a single state idle.

## 5.3.11 States at the deactivating user MS

The SS-CF procedures are presented using a single state idle.

## 5.3.12 States at the deactivating SwMI

The SS-CF procedures for the deactivating SwMI are written using a single state idle.

## 5.3.13 States at the interrogating user MS

The SS-CF procedures are presented using a single state idle.

## 5.3.14 States at the interrogating SwMI

The SS-CF procedures for the interrogating SwMI are written using a single state idle.

# 5.4 SS-CF signalling procedures

## 5.4.1 Actions at MSs

#### 5.4.1.1 Activation requesting user MS

## 5.4.1.1.1 Normal operation

There are two different activation requests: ACTIVATE request that defines all parameters and activate the call forwarding, and CHANGE ACTIVATION request that activates call forwarding using previously stored parameters defined by a PARAMETERISE request, refer to clauses 5.4.1.8 and 5.4.1.9.

Upon reception of an ACTIVATE request from user application the authorized user (including the served user) MS shall send an ACTIVATE PDU to the SwMI using the procedure described in ETSI EN 300 392-9 [4]. The PDU shall contain information elements as defined in clause 5.2.1.

The basic service information and forwarding type information elements shall indicate which activations are added or replaced by a new activation to the indicated forwarded-to user.

NOTE 1: There can be only a single forwarded-to user for a forwarding type and basic service, but each forwarding type and basic call combination may have different forwarded-to user.

SwMI should return result of the latest activation request in an ACTIVATE ACK PDU and the MS shall pass the result to the user application.

NOTE 2: The ACTIVATE ACK PDU contains only the result of the latest activation to the forwarded-to user and there may be other valid activations due to the previous activations to same or other forwarded-to users.

#### 5.4.1.1.2 Exceptional procedures

If a SwMI is unable to activate the call forwarding supplementary service forwarding type and basic service combination or combinations requested by ACTIVATE PDU, then it sends an ACTIVATE ACK PDU to the authorized user (including served user) indicating a reject reason. The MS shall pass that information to the user application.

When activation of multiple instances (multiple basic services and/or call forwarding types) of a call forwarding supplementary service is requested, and if at least one instance is activated, but one or more instance cannot be activated, or reactivated, then those shall be rejected using an independent message with suitable rejection reason in addition to the accepting message.

#### 5.4.1.2 Deletion requesting user MS

#### 5.4.1.2.1 Normal operation for served or authorized user MS

Upon reception a delete request from the user application the authorized user (including the served user) MS shall send a DELETE PDU to the SwMI using the procedure described in ETSI EN 300 392-9 [4]. The PDU shall contain information elements as defined in clause 5.2.1.

The basic service information and forwarding type information elements shall indicate which existing or non-existing activations and parameters are removed independently of the forwarded-to user.

Upon reception of a DELETE ACK PDU the MS shall pass it to the user application.

#### 5.4.1.2.2 Exceptional procedures for served or authorized user MS

If SwMI is unable to deactivate the call forwarding supplementary service forwarding type and basic service combination or combinations, then it sends a DELETE ACK PDU to the authorized user (including served user) indicating reject reason. The MS shall pass that information to the user application.

When deletion of multiple instances (multiple basic services and/or call forwarding types) of a call forwarding supplementary service is requested, and if at least one instance is deleted, but one or more instances cannot be deleted, then those shall be rejected using an independent message with suitable rejection reason in addition to the accepting message.

## 5.4.1.2.3 Normal operation for forwarded-to user MS

Upon reception of a delete request from user application the forwarded-to user MS shall send a DELETE PDU to the SwMI using the procedure described in ETSI EN 300 392-9 [4]. The PDU shall contain information elements as defined in clause 5.2.1.

The basic service information and forwarding type information elements shall indicate which existing or non-existing activations are removed on the forwarded-to user. The forwarded-to user can try to delete all or specific set of call forwarding activations towards him.

Upon reception of a DELETE ACK PDU the MS shall pass it to the user application.

Support of the deletion by the forwarded-to user is optional.

NOTE: In addition of deletion the forwarded-to user may use deactivation that keeps the parameters for another activation, refer to clause 5.4.1.9.

## 5.4.1.2.4 Exceptional procedures for forwarded-to user MS

If SwMI is unable to delete the call forwarding supplementary service, then it sends a DELETE ACK PDU to the forwarded-to user indicating reject reason. The MS shall pass that information to the user application.

When deletion of multiple instances (multiple basic services and/or call forwarding types) of a call forwarding supplementary service is requested SwMI may send multiple DELETE ACK PDUs indicating the accepted deactivations in a DELETE ACK PDU and indicating a reason for failure in another.

## 5.4.1.3 Interrogation requesting user MS

## 5.4.1.3.1 Normal operation of interrogation

Upon reception an interrogate request from user application the authorized user (including the served user) MS shall send either corresponding INTERROGATE PDU or corresponding INTERROGATE STATUS PDU to the SwMI using the procedure described in ETSI EN 300 392-9 [4]. The INTERROGATE PDU shall contain information elements as defined in clause 5.2.1 and the INTERROGATE STATUS PDU shall contain information elements as defined in clause 5.2.1.23.

NOTE: INTERROGATE PDU requests full information of settings of SS-CF of that served user.

INTERROGATE STATUS PDU may also request a sub-set information of settings of SS-CF of that served user.

Upon reception of INTERROGATE ACK PDU or INTERROGATE STATUS ACK PDU the MS shall pass that to the user application.

#### 5.4.1.3.2 Exceptional procedures for interrogation services

If SwMI is unable to return interrogation result, then it sends an INTERROGATE ACK or INTERROGATE STATUS ACK PDU as appropriate to the authorized user (including served user) indicating reject reason. The MS shall pass that information to the user application.

## 5.4.1.4 Interrogation requesting forwarded-to user MS

#### 5.4.1.4.1 Normal operation of interrogation

Upon reception an interrogate request from user application the forwarded-to user MS shall send corresponding INTERROGATE2 PDU to the SwMI using the procedure described in ETSI EN 300 392-9 [4]. The PDU shall contain information elements as defined in clause 5.2.1.

Upon reception of INTERROGATE2 ACK PDU and the MS shall pass that to the user application.

#### 5.4.1.4.2 Exceptional procedures for interrogation

If SwMI is unable to return interrogation result, then it sends an INTERROGATE2 ACK to the forwarded-to-user indicating reject reason. The MS shall pass that information to the user application.

#### 5.4.1.5 Unsolicited indication to the served user

SwMI may inform served user at any time that an authorized user has activated call forwarding by INFORM8 PDU or by a basic call PDU with notification indicator information element set to "Forwarding (diversion) activated", or deactivated call forwarding by INFORM9 PDU. Upon reception of that information MS shall pass it to the user application.

#### 5.4.1.6 Invocation and operation at MS

#### 5.4.1.6.1 General on SS-CF invocation indications

All the procedures, as described in clauses 5.4.1.6.2 and 5.4.1.6.4 at the calling user are provided as part of the basic call control and subscription to any specific forwarding supplementary services is not required at the MS.

In addition there are optional supplementary service based indications described in clauses 5.4.1.6.3, 5.4.1.6.5 and 5.4.1.6.6.

#### 5.4.1.6.2 Notification to the calling user

When the first call forwarding after the call request is invoked the forwarding SwMI may send an appropriate message to the calling user with the notification indicator information element value "call is forwarded", "CFU invoked", "CFB invoked", "CFNRc invoked" or "CFNRy invoked" and the calling user MS shall pass it to the user/or (or neither) INFORM2 PDU. No other information concerning the forwarding will be included at this time.

Upon subsequent SS-CF invocations the forwarding SwMI may send another notification indicator to the calling user as in the first case and the calling user MS shall pass it to the user.

#### 5.4.1.6.3 Additional indication to the calling user

Due to the invocation of SS-CF the calling user MS may receive INFORM2 PDU. If the MS supports this PDU it shall pass inform 2 indication to the user application.

#### 5.4.1.6.4 Notification to the forwarded-to user

Due to the invocation of SS-CF the forwarded-to user MS may receive a notification indicator value "Call is forwarded (diverting)", "CFU invoked", "CFB invoked", "CFNRc invoked" or "CFNRy invoked" in D-SETUP PDU and shall pass it to the user application.

#### 5.4.1.6.5 Additional indication to the forwarded-to user

Due to the invocation of SS-CF the forwarded-to user MS may receive INFORM5 PDU. If the MS supports this PDU it shall pass inform 5 indication to the user application.

#### 5.4.1.6.6 Identification of the forwarded-to user to the calling user

Identification of the forwarded-to (final destination) user to the calling user may be provided by SS-CI [9] independently of the SS-CF. In the case of multiple call forwarding invocations the intermediate forwarded-to user identify presentation is outside the scope of the present document.

## 5.4.1.7 Reminder notification to the served user

#### 5.4.1.7.1 Normal operation

If the served user has activated a call forwarding supplementary service and e.g. performs power-up registration or makes an outgoing call, the network may send at suitable time INFORM8 PDU or include a notification indicator information element with a notification indicator value of "forwarding activated" in one of the first call control messages for that call sent from the network to the served user. Upon reception of the INFORM8 or notification indicator MS shall pass it to the user application.

#### 5.4.1.7.2 Exceptional procedures

Not applicable.

#### 5.4.1.8 Parameterise requesting user MS

## 5.4.1.8.1 Normal operation

Upon reception of a parameterise request from user application the authorized user (including the served user) MS shall send a PARAMETERISE PDU to the SwMI using the procedure described in ETSI EN 300 392-9 [4]. The PDU shall contain information elements as defined in clause 5.2.19.

In the case of parameters addition the basic service and forwarding type information combinations shall indicate which parameters are added or replaced to the indicated forwarded-to user. The value "none" in the basic service information element shall indicate that this parameterise request is not adding any forwarding types to the specified forwarding-to user for this basic service. When one or more forwarding types are parameterised for a basic service and there is already one or more forwarding types parameterised to another forwarded-to user for that basic service, then the previous forwarded-to user is removed for that basic service and forwarding type combination and replaced by the one in the latest parameterise request. Those basic services and forwarding combinations that are not indicated in the PARAMETERISE PDU shall not be affected.

NOTE 1: If different forwarded-to users are needed in addition for different basic services and forwarding types, then multiple PARAMETERISE PDUs are used as a single one contains only a single forwarded-to user.

SwMI should return result of the parameterise request in a PARAMETERISE ACK PDU and the MS shall pass the result to the user application.

In the case of parameters removal the basic service and forwarding type information combinations shall indicate which parameters are removed to any forwarded-to user. The value "none" in the basic service information element shall indicate that this parameterise removal request is not modifying any forwarding types to any forwarded-to user for this basic service.

SwMI should return PARAMETERISE ACK PDU and the MS shall pass the result to the user application.

In the case of removal SwMI should consider a request of removal of forwarding types and basic services combinations to be successful although it is not subscribed or supported as the end result is the same.

When the resulting successful PARAMETERISE ACK PDU contains details of call forwarding types and basic services, then those shall be only those ones, which were added or removed, as appropriate, due to the requesting PARAMETERISE PDU.

NOTE 2: A PARAMETERISE PDU and PARAMETERISE ACK PDU or PDUs deal with only those call forwarding type and basic service combinations that are used in the PARAMETERISE PDU. There can be defined other SS-CF forwarding type and basic service combination parameters to the same or to different forwarded-to user. A more detailed state of call forwarding parameters can be requested by interrogation, refer to clause 5.4.1.3.

#### 5.4.1.8.2 Exceptional procedures

If some SS-CF types or basic services cannot be added or removed e.g. those were not subscribed or not supported, but at least one addition or removal was successful, then SwMI may return two or more PARAMETERISE ACK PDUs one or more for successful and one or more PARAMETERISE ACK PDUs for rejected forwarding types and basic services combinations indicating a reject reason. The MS shall pass that information to the user application.

#### 5.4.1.9 Change activation requesting user MS

#### 5.4.1.9.1 Normal operation

Upon reception of a change activate request from user application the authorized user (including the served user) or the forwarded-to user MS shall send a CHANGE ACTIVATION PDU to the SwMI using the procedure described in ETSI EN 300 392-9 [4]. The PDU shall contain information elements as defined in clause 5.2.1.

The forwarding types and basic services information elements shall indicate which previously parameterised call forwarding type and basic service combinations are activated or deactivated to previously defined forwarded-to user or users, refer to PARAMETERISE PDU, clause 5.2.1.21.

SwMI should return result of the latest change activation request in a CHANGE ACTIVATION ACK PDU and the MS shall pass the result to the user application.

When the resulting CHANGE ACTIVATION ACK PDU contains details of call forwarding types and basic services, then those shall be only those ones, which were activated or deactivated, as appropriate, due to the requesting CHANGE ACTIVATION PDU.

NOTE: The CHANGE ACTIVATION ACK PDU contains only the result of the latest activation/deactivation and there may be other valid activations due to the previous activations. If user wishes to get a full picture including forwarded-to user or users, then an interrogation can be used, refer to clause 5.2.1.23.

## 5.4.1.9.2 Exceptional procedures

If some SS-CF types or basic services cannot be activated e.g. those were not subscribed or not supported or not parameterised, but at least one activation was successful, then SwMI should return two or more CHANGE ACTIVATION ACK PDUs indicating successful activations or deactivations in a single one and failed ones in one or more additional CHANGE ACTIVATION ACK PDUs with rejection reason.

If a SwMI is unable to activate or deactivate any call forwarding supplementary service, then it sends a CHANGE ACTIVATION ACK PDU to the authorized user (including served user) indicating a reject reason.

The MS shall pass the change activation result information to the user application.

## 5.4.1.10 Disable requesting user MS

## 5.4.1.10.1 Normal operation

Upon reception of a disable request from user application the served user MS shall send a DISABLE PDU to the SwMI using the procedure described in ETSI EN 300 392-9 [4]. The PDU shall contain information elements as defined in clause 5.2.1.

The basic service information and forwarding type information elements shall indicate which existing or non-existing activations/deactivation capabilities are removed from the authorized user.

Upon reception of a DISABLE ACK PDU the MS shall pass it to the user application.

#### 5.4.1.10.2 Exceptional procedures

If SwMI is unable to remove the activations/deactivation capabilities from the authorized user for a forwarding type and basic service combination or combinations, then it sends a DISABLE ACK PDU to the served user indicating a reject reason. The MS shall pass that information to the user application.

When disabling of multiple instances (multiple basic services and/or call forwarding types) of a call forwarding supplementary service is requested, and if at least one instance is disabled, but one or more instances cannot be disabled, then those shall be rejected using an independent message with suitable rejection reason in addition to the accepting message.

## 5.4.1.11 Enable requesting user MS

#### 5.4.1.11.1 Normal operation

Upon reception of a enable request from user application the served user MS shall send a ENABLE PDU to the SwMI using the procedure described in ETSI EN 300 392-9 [4]. The PDU shall contain information elements as defined in clause 5.2.1.

The basic service information and forwarding type information elements shall indicate which existing or non-existing activations/deactivation capabilities are enabled for the authorized user.

Upon reception of a ENABLE ACK PDU the MS shall pass it to the user application.

#### 5.4.1.11.2 Exceptional procedures

If SwMI is unable to enable the activations/deactivation capabilities for the authorized user for a forwarding type and basic service combination or combinations, then it sends a ENABLE ACK PDU to the served user indicating a reject reason. The MS shall pass that information to the user application.

When enabling of multiple instances (multiple basic services and/or call forwarding types) of a call forwarding supplementary service is requested, and if at least one instance is enabled, but one or more instances cannot be enabled, then those shall be rejected using an independent message with suitable rejection reason in addition to the accepting message.

## 5.4.2 Actions at the originating SwMI

## 5.4.2.1 General requirements

When an originating SwMI also provides forwarding SwMI functionality, in support of call forwarding by re-routeing, the joint requirements of clauses 5.4.2 (for an originating SwMI) and 5.4.4 (for a forwarding SwMI) shall apply, with the exception that any communication between the originating SwMI functionality and the forwarding SwMI functionality will be an intra-SwMI matter. The messages specified for sending from the originating SwMI towards the forwarding SwMI or vice versa will not appear on any inter-SwMI link.

NOTE: The originating SwMI can act also as forwarding SwMI in all cases where call forwarding by re-routeing is appropriate.

#### 5.4.2.2 Normal Procedure

The originating SwMI shall set up the call towards the home SwMI of the called user using basic call procedures. The value of the SS-CF invocation counter shall not be incremented by the originating SwMI. Normally it is set to zero unless the originating SwMI for TETRA is in fact a SwMI gateway which receives the call from another network and the interworking signalling contains an equivalent value, refer to annex B.

On receipt of an INFORM2 PDU or equivalent notification indicator information element value in a message the originating SwMI should provide a notification of forwarding to the calling user as received.

On receipt of a CONNECT message, the originating SwMI shall consider SS-CF completed.

NOTE: SS-CF is invoked only after the completion of SS-CAD and the CONNECT message, which completes the SS-CF, is related to the forwarded-to user connection.

## 5.4.2.3 Exceptional Procedures

SS-CF does not set any additional exceptional procedures for originating SwMI as those defined in ETSI EN 300 392-3-2 [6] and ETSI EN 300 392-3-3 [7].

#### 5.4.3 Actions at the served user home SwMI

#### 5.4.3.1 Normal Procedure

#### 5.4.3.1.1 Activation

On receipt of an ACTIVATE PDU (as specified in ETSI EN 300 392-9 [4]), the served user home SwMI shall check that the activation is authorized to the requesting user.

The procedures used by the served user home SwMI for verifying that the forwarded-to user's number is valid are outside the scope of the present document.

If the activation request is acceptable, the served user home SwMI shall activate forwarding of the type indicated by the element type, answer to the authorized user with an ACTIVATE ACK PDU. If the activation requesting user (authorized user) is different from the served user, the served user home SwMI should send a notification to the served user in the INFORM8 PDU or sending notification indicator information element set to value "Forwarding (diversion) activated" in a D-INFO PDU.

While SwMI activates accepted forwarding type and basic services combinations towards the forwarded-to user defined in the ACTIVATE PDU, SwMI shall replace existing forwarding type and basic services combinations with new ones and keep other existing combinations intact.

NOTE: Existing activations may be defined by earlier ACTIVATE and PARAMETERISE PDUs.

#### 5.4.3.1.2 Deletion

On receipt of a DELETE PDU (as specified in ETSI EN 300 392-9 [4]), the served user SwMI shall check that the deletion is authorized to the requesting user.

If the deletion request is valid, the served user SwMI shall delete appropriate forwarding type - basic service combinations, answer with a deletion result DELETE ACK PDU and should convey an appropriate notification to the served user in the INFORM9 PDU in the case where the served user is different from the authorized user.

When forwarded-to user requests a deletion, it is up to the SwMI whether it in addition to deactivation deletes parameters or keeps parameters for a new activation. The corresponding DELETE ACK PDU shall indicate a successful deletion in both cases.

When deletion of multiple instances (multiple basic services and/or call forwarding types) of a call forwarding supplementary service is requested, and if at least one instance is deleted, but one or more instance cannot be deleted, then SwMI shall reject those using an independent message with suitable rejection reason in addition to the accepting message.

#### 5.4.3.1.3 Interrogation

On receipt of an INTERROGATE PDU or an INTERROGATE STATUS PDU (as specified in ETSI EN 300 392-9 [4]), the Served User SwMI shall check the interrogation request and answer with a return result INTERROGATE ACK PDU or an INTERROGATE STATUS PDU as appropriate. Refer to clause 5.4.1.3.

#### 5.4.3.1.4 Invocation and operation

#### 5.4.3.1.4.1 General

In the context of invocation, when a served user SwMI also provides forwarding SwMI functionality, in support of call forwarding by forward switching, the joint requirements of served user SwMI and forwarding SwMI shall apply, with the exception that any communication between the served user SwMI functionality and the forwarding SwMI functionality will be an intra-SwMI matter. The messages specified for sending from the served user SwMI towards the forwarding SwMI or vice versa will not appear on any inter-SwMI link.

NOTE: The served user SwMI can act also as forwarding SwMI e.g. in cases where call forwarding by re-routeing has been rejected or where forward switching is appropriate according to implementation specific causes (e.g. the forwarded-to user is located in the served user SwMI).

#### 5.4.3.1.4.2 CFU invocation and operation

Upon reception of a call set-up the served user SwMI shall invoke SS-CFU, start call set-up to the forwarded to user optionally with notification indicator information element set to "Call is forwarded (diverting)" and/or including INFORM5 PDU into the set-up message. The SwMI should inform the forwarded-to SwMI that the call is a forwarded call including INFORM4 PDU in the case of ISI into the basic call set-up message. In addition SwMI may inform the calling user by either sending INFORM2 PDU, or setting notification information element to value to "Call forwarded" or "CFU invoked" in an appropriate basic call PDU and sending it, or sending both to the calling user (or originating SwMI).

NOTE: The INFORM5 is sent directly to the destination MS, refer to ETSI EN 300 392-9 [4], clause 10.3.1, table 26 and the INFORM4 is sent to the forwarded-to SwMI in the case it may need that information for another SS-CF invocation.

The call set-up to the forwarded to user may be an intra-SwMI call inside the served user SwMI, invocation of forward switching or call re-routeing. Refer to ETSI EN 300 392-3-2 [6] and ETSI EN 300 392-3-3 [7] for the basic call procedures for ISI.

On receipt of a CONNECT message, the served user SwMI shall consider SS-CF completed.

When a call to the served user is forwarded unconditionally SwMI shall not notify the served user of the SS-CFU invocation and the served user cannot answer the call that is forwarded unconditionally.

#### 5.4.3.1.4.3 CFB invocation and operation on Network Determined User Busy (NDUB)

The same procedures as defined in clause 5.4.3.1.4.2 shall apply except that the "CFU invoked" shall be replaced by "CFB invoked". If the called user busy indication originates from the forwarded-to SwMI, then the served user SwMI shall disconnect the call attempt towards the forwarded-to SwMI using basic call procedures.

When a call to the served user is forwarded on network determined user busy the forwarding network shall not send to the served user any forwarding information and the served user cannot answer the call that is forwarded due to network determined user busy condition.

#### 5.4.3.1.4.4 CFB invocation and operation on User Determined User Busy (UDUB)

If the called user disconnects the offered call before answering it and the called user indicates disconnection cause "Called party busy" or "No idle CC entity", CFB should be invoked and the same procedures as defined in clause 5.4.3.1.4.2 shall apply except that the "CFU invoked" shall be replaced by "CFB invoked". If the called user indicates any other disconnection reason such as "Cause not defined or unknown", "User requested disconnect" or "Call rejected by the called party", then the call should be disconnected without CFB invocation. If the called user busy indication originates from the forwarded-to SwMI, then the served user SwMI shall disconnect the call attempt towards the forwarded-to SwMI using basic call procedures.

When a call to the served user is forwarded on UDUB the forwarding network shall not send to the served user any forwarding information and obviously the served user cannot answer the call any more.

#### 5.4.3.1.4.5 CFNRc invocation and operation on early invocation

Early invocation of CFNRc happens, if the home SwMI has information that the called user is detached. The same procedures as defined in clause 5.4.3.1.4.2 shall apply except that the "CFU invoked" shall be replaced by "CFNRc invoked". If the called user not reachable indication originates from the forwarded-to SwMI, then the served user SwMI shall disconnect the call attempt towards the forwarded-to SwMI using basic call procedures.

When a call to the served user is forwarded on early user not reachable the forwarding network shall not send to the served user any forwarding information and the served user cannot answer the call that is forwarded due to early user not reachable condition.

#### 5.4.3.1.4.6 CFNRc invocation and operation on late invocation

Late invocation of CFNRc happens, if the polled user does not respond to the D-SETUP PDU. Determination where the user should be polled is outside the scope of the present document. The same procedures as defined in clause 5.4.3.1.4.2 shall apply except that the "CFU invoked" shall be replaced by "CFNRc invoked". If the called user not reachable indication originates from the forwarded-to SwMI, then the served user SwMI shall disconnect the call attempt towards the forwarded-to SwMI using basic call procedures.

When a call to the served user is forwarded on late user not reachable the forwarding network shall not send to the served user any forwarding information and the served user cannot answer the call that is forwarded due to late user not reachable condition.

NOTE: The served user MS may have received the D-SETUP PDU and the user may have accepted the call, but that signalling is not received at the base station.

#### 5.4.3.1.4.7 CFNRy invocation and operation

If the CFNRy supplementary service is active for the basic service requested by the offered call, then the network shall start CFNRy timer on receipt of the first ALERT PDU. The value of the CFNRy time is a network provider option. The network shall stop the CFNRy timer on the reception of a CONNECT PDU from the called user and shall not forward the call.

If call clearing is initiated by the calling or called user while the CFNRy timer is running, the network shall stop the CFNRy timer and shall not forward the call and proceed with the normal clearing procedures according to clause 14 of ETSI EN 300 392-2 [1].

If the CFNRy timer expires before the network receives a CONNECT PDU from the called user, the network shall forward the call to the forwarded-to address and the same procedures as defined in clause 5.4.3.1.4.2 shall apply except that the "CFU invoked" shall be replaced by "CFNRy invoked".

When a call to the served user is forwarded on no reply the forwarding network shall clear the call attempt to the served user and may indicate "SS-specific disconnection" as the disconnect reason.

#### 5.4.3.1.5 Reminder notification to the served user

If the served user has activated a call forwarding supplementary service and makes an outgoing call, the network may include a notification indicator information element with a notification description value of "forwarding activated" in one of the first call control messages for that call sent from the network to the served user. The inclusion may depend on the basic service type and the network may decide how often the reminder is sent. The SDS and STATUS basic service should not invoke a reminder sending to the served user.

#### 5.4.3.1.6 Parameterise

On receipt of a PARAMETERISE PDU (as specified in ETSI EN 300 392-9 [4]), the served user home SwMI shall check that the parameterise request is authorized to the requesting user.

The procedures used by the served user home SwMI for verifying that the forwarded-to user's number is valid are outside the scope of the present document.

If the parameterise request is acceptable, the served user home SwMI shall store the parameters and answer to the authorized user with a PARAMETERISE ACK PDU.

The new parameters shall replace those existing forwarding type and basic service combinations that where defined in the PARAMETERISE PDU and leave other existing parameters intact. That replacement shall mean that the existing activations on those forwarding type and basic service combinations that were defined in the PARAMETERISE PDU shall be deactivated independently whether the forwarded-to user is the same or not.

NOTE: As a result of an accepted parameterising the status of the concerned forwarding type and basic service combinations are considered to be deactivated. This is in line with the separation of parameterising and activation. If both parameterising and activation is wanted as a single action, then ACTIVATE PDU can be used.

### 5.4.3.1.7 Change activation

On receipt of a CHANGE ACTIVATION PDU (as specified in ETSI EN 300 392-9 [4]), the served user home SwMI shall check that the change activation request is authorized to the requesting user.

The procedures used by the served user home SwMI for verifying that the forwarded-to user's number is valid are outside the scope of the present document.

The forwarding types and basic services information elements shall indicate which previously parameterised call forwarding type and basic service combinations are activated or deactivated to previously defined forwarded-to user or users, refer to PARAMETERISE PDU, clause 5.2.1.21. If the change activation request is acceptable, the served user home SwMI shall store the activations or deactivations as appropriate and answer to the authorized user with a CHANGE ACTIVATION ACK PDU.

When the resulting CHANGE ACTIVATION ACK PDU contains details of call forwarding types and basic services, then those shall be only those ones, which were activated or deactivated, as appropriate, due to the requesting CHANGE ACTIVATION PDU.

NOTE: The CHANGE ACTIVATION ACK PDU contains only the result of the latest activation/deactivation and there may be other valid activations due to the previous activations.

The new activation states shall modify those existing forwarding type and basic service combinations that where defined in the CHANGE ACTIVATION PDU and leave other existing activation states intact. Deactivations shall not remove call forwarding parameters only changes activation state.

#### 5.4.3.1.8 Disabling

On receipt of a DISABLE PDU (as specified in ETSI EN 300 392-9 [4]), the served user home SwMI shall check that the disabling is authorized to the requesting user.

The procedures used by the served user home SwMI for verifying that the disabling is valid are outside the scope of the present document.

If the disabling request is acceptable, the served user home SwMI shall disable the authorized user capabilities for the indicated authorized user, and answer to the served user with a DISABLE ACK PDU.

## 5.4.3.1.9 Enabling

On receipt of an ENABLE PDU (as specified in ETSI EN 300 392-9 [4]), the served user home SwMI shall check that the enabling is authorized to the requesting user.

The procedures used by the served user home SwMI for verifying that the enabling is valid are outside the scope of the present document.

If the enabling request is acceptable, the served user home SwMI shall enable the authorized user capabilities for the indicated authorized user, and answer to the served user with an ENABLE ACK PDU.

#### 5.4.3.2 Exceptional Procedures

#### 5.4.3.2.1 Activation

If the served user SwMI does not accept the activation request by an ACTIVATE PDU, the served user SwMI shall send to the activating user an ACTIVATE ACK PDU with an appropriate reject cause value.

If the activating user is different from the served user and the SwMI cannot reach the served user in order to inform him about the activation, then the further actions are outside the scope of the present document.

#### 5.4.3.2.2 Deletion

If the served user SwMI does not accept the deletion request, the served user SwMI shall send a DELETE ACK PDU with an appropriate reject cause value.

NOTE: When a forwarded-to user requests a deletion, but SwMI instead only deactivates the call forwarding, it is not considered to be an exceptional case, refer to clause 5.4.3.1.2.

If the deleting user is different from the served user and the SwMI cannot reach the served user in order to inform him about the deletion, then the further actions are outside the scope of the present document.

## 5.4.3.2.3 Interrogation

If the served user SwMI does not accept the interrogation request, the served user SwMI shall send an INTERROGATE ACK PDU or INTERROGATE STATUS PDU containing an appropriate reject cause value.

## 5.4.3.2.4 Invocation

When SS-CF is invoked, but the call set-up cannot be sent to the forwarding SwMI (e.g. if the number of forwarding has exceeded the maximum value), then the served user SwMI shall release the call according to ETSI EN 300 392-3-1 [5], ETSI EN 300 392-3-2 [6] and ETSI EN 300 392-3-3 [7].

If a specific incoming call is received (e.g. from the forwarded-to user to the served user), the served user SwMI may not invoke SS-CF, but instead offer the call to the served user.

#### 5.4.3.2.5 Parameterise

If the served user SwMI does not accept the parameterise request, the served user SwMI shall send to the requesting user a PARAMETERISE ACK PDU with an appropriate reject cause value.

#### 5.4.3.2.6 Change activation

If the served user SwMI does not accept activation or deactivation request as appropriate by a CHANGE ACTIVATION PDU, the served user SwMI shall send to the activating user a CHANGE ACTIVATION ACK PDU with an appropriate reject cause value. Refer to clause 5.4.1.9.2.

If the activating user is different from the served user and the SwMI cannot reach the served user in order to inform him about the activation, then the further actions are outside the scope of the present document.

#### 5.4.3.2.7 Disabling

If the served user SwMI does not accept the disabling request, the served user SwMI shall send to the requesting user a DISABLE ACK PDU with an appropriate reject cause value.

## 5.4.3.2.8 Enabling

If the served user SwMI does not accept the enabling request, the served user SwMI shall send to the requesting user an ENABLE ACK PDU with an appropriate reject cause value.

# 5.4.4 Actions at the Forwarding SwMI

## 5.4.4.1 Functionalities in the case of call forwarding by re-routeing

The forwarding SwMI functionality is incorporated in the originating SwMI in the case of re-routeing. In the case of call re-routeing, the communication between the forwarding SwMI functionality and the originating SwMI functionality will be an intra-SwMI matter. The related messages specified for sending from the forwarding SwMI to the originating SwMI and vice-versa will not appear on any inter SwMI link.

The originating SwMI shall follow basic call procedures for the re-routing, refer to ETSI EN 300 392-3-2 [6] and ETSI EN 300 392-3-3 [7].

## 5.4.4.2 Functionalities in the case of call forwarding by forward switching

The forwarding SwMI functionality is incorporated in the served user SwMI in the case of call forwarding by forward switching. In the case of forward switching the communication between the forwarding SwMI functionality and the served user SwMI functionality will be an intra-SwMI matter. The related messages specified for sending from the forwarding SwMI to the served user SwMI and vice versa will not appear on any inter-SwMI link.

#### 5.4.4.3 Normal procedure

Invocation and operation shall be performed as defined in clause 5.4.3.1.4 for served user SwMI.

#### 5.4.4.4 Exceptional procedures

There is no specific SS-CF related exceptional procedures and the basic call exceptional procedures shall apply.

#### 5.4.5 Procedures at the forwarded-to SwMI

## 5.4.5.1 Normal procedure on invocation

On receipt of a SETUP message with an INFORM4 and with notification and/or INFORM5 PDU the forwarded-to SwMI shall set-up call to the forwarded-to user including the INFORM5 into the call set-up signalling.

If the forwarded-to SwMI invokes another SS-CF on that call, then the procedures defined for the served user SwMI, clause 5.4.3, or the forwarding SwMI, clause 5.4.4, as appropriate shall apply.

When it is known whether presentation restriction applies to the forwarded-to number, the forwarded-to SwMI shall use SS-CI procedures to inform the originating SwMI. This information shall indicate whether the presentation of the forwarded-to number is restricted.

## 5.4.5.2 Exceptional Procedures

There is no specific SS-CF related exceptional procedures and the forwarded-to SwMI shall behave as defined for the basic call.

#### 5.4.6 Procedures at the served or authorized user visited SwMI

#### 5.4.6.1 Normal Procedure

On receipt of an ACTIVATE, DEACTIVATE, DISABLE, ENABLE, INTERROGATE or INTERROGATE2 PDU from the user, the visited SwMI shall send it to the served user home SwMI using a call independent signalling connection. The call independent signalling connection shall be established (or used, if an appropriate connection is already available) in accordance with the procedures specified in ETSI EN 300 392-9 [4]. On receipt of an ACTIVATE ACK, DEACTIVATE ACK, DISABLE ACK, ENABLE ACK, INTERROGATE ACK or INTERROGATE2 ACK PDU, the visited SwMI shall send it to the requesting user.

#### 5.4.6.2 Exceptional Procedures

There are no exceptional procedures caused by activation, deactivation or interrogation in the visited SwMI. Normal air interface and ISI signalling procedures in the case of failed transmission shall apply.

#### 5.4.7 Protocol for SS-CF invocation counter

The signalling protocol for SS-CF invocation counter functionality operates in association with the signalling protocols for basic circuit switched call control (as specified in ETSI EN 300 392-2 [1] or ETSI EN 300 392-3-2 [6]) and call independent (connection oriented) signalling connections (as specified in ETSI EN 300 392-9 [4]) as a result of SS-CF invocations.

Where a reference is made to procedures specified in ETSI EN 300 392-2 [1] or ETSI EN 300 392-3-2 [6] and ETSI EN 300 392-9 [4], the interpretation of such reference should be made according to whether the call concerned is a basic call or a call independent signalling connection.

The originating SwMI shall set the SS-CF invocation counter to an initial value, which shall be zero unless another value is available due to the interworking, refer to annex B.

Each forward invoking SwMI shall increment the SS-CF invocation counter for each invocation of any SS-CF.

- NOTE 1: In the case of call forwarding by re-routeing the re-routeing SwMI does not increment the SS-CF invocation counter as it is already incremented by the forwarding SwMI.
- NOTE 2: ETSI EN 300 392-3-2 [6] uses also transit counter information element in the ISI-SETUP PDU. That information element is intended for the same purpose over Inter-System Interface as the SS-CF invocation counter, which is also applicable inside a single SwMI. Both are intended to prevent infinite loops. The transit counter and the SS-CF invocation counter are independent of each other.

# 5.5 Interworking

Annex B describes optional call forwarding interworking with other networks.

# 5.6 Protocol Interactions between SS-CF and other SSs and ANFs

# 5.6.1 Interactions with Ambience Listening (SS-AL)

The SS-AL takes precedence to any SS-CF and no SS-CFU shall be invoked in the set up of SS-AL calls.

The ambience listened user may be considered to be busy during an ambience listening call and normal SS-CFB invocation is performed or the new call to the ambience listened user may pre-empt the ambience listening call and no SS-CFB invocation is needed.

## 5.6.2 Interactions with Call Authorized by Dispatcher (SS-CAD)

The SS-CAD takes precedence to the SS-CF and it will be invoked on the CAD conditions defined for the calling user and the (original) called user before invocation of SS-CF. The SS-CAD is considered to be completed before the invocation of the SS-CF.

Invocation of SS-CAD due to the CAD conditions defined for the served user and the forwarded-to user for the first and any subsequent invocation of SS-CF are outside the scope of the present document.

## 5.6.3 Other protocol interactions of SS-CFU

#### 5.6.3.1 Interaction with Completion of Call to Busy Subscriber (SS-CCBS)

#### 5.6.3.1.0 General

The interaction defined in clauses 5.6.3.1.1 to 5.6.3.1.3 shall apply if SS-CCBS is supported in accordance with ETSI EN 300 392-12-13 [10].

#### 5.6.3.1.1 Originating SwMI procedures for invoking CCBS at a CFU forwarded-to user

NOTE: In this case the originating SwMI with regard to CCBS is also the originating SwMI with regard to CFU.

If CCBS is to be invoked at a busy diverted-to user, the originating PINX shall store the content of element Nominated user number, if received in the ISI-REDIRECT PDU, and use it:

- as element number B in the argument of any CCBS operation which requires this element;
- as Called party number information element in the SETUP message of any call independent signalling procedure;
- as Called party number information element in the SETUP message of the CCBS Call.

The address of the originally called user shall not be used for CCBS.

If element Nominated user number is not available, a CCBS request received from SS-CCBS user A shall be rejected.

#### 5.6.3.1.2 Originating SwMI procedures if CFU is activated by SS-CCBS user A

No protocol interaction.

- NOTE 1: In this case the originating SwMI with regard to CCBS is the served user SwMI with regard to CFU.
- NOTE 2: If SS-CCBS user A, having a CCBS request outstanding against user B, has activated CFU and the connection release option of CCBS applies, an arriving call independent signalling connection (conveying a CCBS RECALL PDU or a CCBS CANCEL PDU) is not an incoming call and will therefore not be diverted.

# 5.6.3.1.3 Terminating SwMI procedures if CFU is activated by user B after CCBS has been invoked

No protocol interaction.

## 5.6.3.2 Interaction with Completion of Calls on No Reply (SS-CCNR)

#### 5.6.3.2.0 General

The interaction defined in clauses 5.6.3.2.1 to 5.6.3.2.3 shall apply if SS-CCNR is supported in accordance with ETSI EN 300 392-12-23 [11].

#### 5.6.3.2.1 Originating SwMI procedures for invoking CCNR at a CFU diverted-to user

NOTE: In this case the originating SwMI with regard to CCNR is also the originating SwMI with regard to CFU.

If CCNR is to be invoked at a diverted-to user who does not answer, the originating PINX shall store the content of element Nominated user number, if received in the ISI-REDIRECT PDU, and use it:

- as element number B in the argument of any CCNR operation which requires this element;
- as Called party number information element in the SETUP message of any call independent signalling procedure;
- as Called party number information element in the SETUP message of the CCNR Call.

The address of the originally called user shall not be used for CCNR.

If element Nominated User Number is not available, a CCNR request received from SS-CCNR user A shall be rejected.

## 5.6.3.2.2 Originating SwMI procedures if CFU is activated by SS-CCNR user A

No protocol interaction.

- NOTE 1: In this case the originating SwMI with regard to CCNR is the served user PINX with regard to CFU.
- NOTE 2: If SS-CCNR user A, having a CCNR request outstanding against user B, has activated CFU and the connection release option of CCNR applies, an arriving call independent signalling connection (conveying a CCNR RECALL PDU or a CCNR CANCEL PDU) is not an incoming call and will therefore not be diverted.

# 5.6.3.2.3 Terminating PINX procedures if CFU is activated by user B after CCNR has been invoked

No protocol interaction.

## 5.6.3.3 Interaction with Call Forwarding Busy (SS-CFB)

Protocol interactions are specified in clause 5.4.

## 5.6.3.4 Interaction with Call Forwarding No Reply (SS-CFNR)

Protocol interactions are specified in clause 5.4.

#### 5.6.4 Protocol interactions of SS-CFB

#### 5.6.4.1 Interaction with Completion of Calls to Busy Subscriber (SS-CCBS)

#### 5.6.4.1.0 General

The interaction defined in clauses 5.6.4.1.1 to 5.6.4.1.3 shall apply if SS-CCBS is supported in accordance with ETSI EN 300 392-12-23 [11].

## 5.6.4.1.1 Originating SwMI procedures for invoking CCBS at a CFB diverted-to user

NOTE: In this case the originating SwMI with regard to CCBS is also the originating SwMI with regard to CFB.

The procedures of clause 5.6.3.3.1 shall apply.

#### 5.6.4.1.2 Originating SwMI procedures if CFB is activated by SS-CCBS user A

No protocol interaction.

## 5.6.4.1.3 Terminating SwMI procedures if CFB is activated by user B after CCBS has been invoked

No protocol interaction.

## 5.6.4.2 Interaction with Completion of Calls on No Reply (SS-CCNR)

#### 5.6.4.2.0 General

The interaction defined in clauses 5.6.4.2.1 to 5.6.4.2.3 shall apply if SS-CCNR is supported in accordance with ETSI EN 300 392-12-23 [11].

#### 5.6.4.2.1 Originating SwMI procedures for invoking CCNR at a CFB diverted-to user

NOTE: In this case the originating SwMI with regard to SwMI is also the originating PINX with regard to CFB.

The procedures of clause 5.6.3.2.1 shall apply.

## 5.6.4.2.2 Originating SwMI procedures if CFB is activated by SS-CCNR user A

No protocol interaction.

## 5.6.4.2.3 Terminating SwMI procedures if CFB is activated by user B after CCNR has been invoked

No protocol interaction.

## 5.6.4.3 Interaction with Call Forwarding Unconditional (SS-CFU)

Protocol interactions are specified in clause 5.4.

## 5.6.4.4 Interaction with Call Forwarding No Reply (SS-CFNRy)

Protocol interactions are specified in clause 5.4.

## 5.6.4.5 Interaction with Call Waiting (SS-CW)

In a SwMI supporting SS-CFB and SS-CW the called user can first invoke SS-CW for an incoming call and then decide to disconnect with "user determined user busy disconnect" cause. Called user SwMI shall then invoke SS-CFB.

## 5.6.5 Protocol interactions of SS-CFNRy

## 5.6.5.1 Interaction with Completion of Calls to Busy Subscriber (SS-CCBS)

No protocol interaction.

## 5.6.5.2 Interaction with Completion of Calls on No Reply (SS-CCNR)

#### 5.6.5.2.0 General

The following interaction defined in clauses 5.6.3.2.1 to 5.6.3.2.3 shall apply if SS-CCNR is supported in accordance with ETSI EN 300 392-12-13 [10].

## 5.6.5.2.1 Originating SwMI procedures for invoking CCNR at a CFNR diverted-to user

The procedures of clause 5.6.3.2.1 shall apply.

## 5.6.5.2.2 Originating SwMI procedures if CFNR is activated by SS-CCNR user A

No protocol interaction.

## 5.6.5.2.3 Terminating SwMI procedures if CFNR is activated by user B after CCNR has been invoked

No protocol interaction.

## 5.6.5.3 Interaction with Call Forwarding Unconditional (SS-CFU)

Protocol interactions are specified in clause 5.4.

## 5.6.5.4 Interaction with Call Forwarding Busy (SS-CFB)

Protocol interactions are specified in clause 5.4.

## 5.6.6 Other protocol interactions of SS-CFNRc

## 5.6.6.0 General

Those protocol interactions apply only to the case of individual calls. Interactions of SS-CFNRc are divided into two sub classes:

- Case of "early" CFNRc;
- Case of "late" CFNRc.

"Early" CFNRc is defined as the called/served user home SwMI knows at the call setup time that the called/served user is not reachable.

"Late" CFNRc is defined as the called/served user home SwMI is not aware of the fact that the called/served user is not reachable at the time of the call set-up.

## 5.6.6.1 Protocol interactions of SS-CFNRc in the case of early CFNRc

Clause 5.6.1 shall apply identical to SS-CFU.

#### 5.6.6.2 Protocol interactions of SS-CFNRc in the case of late CFNRc

Clause 5.6.3 shall apply.

## 5.6.7 Protocol interactions of SS-CF with ANF-Inter-System-Interface Individual Call (ANF-ISIIC)

#### 5.6.7.1 General on interactions

In the case of SS-CFU and SS-CFNRc (in the case where the not reachable indication has reached the user B home SwMI which will be called "early" CFNRc) user B home SwMI can determine immediately the need to invoke SS-CFU or SS-CFNRc. In the case of SS-CFB, SS-CFNRy and "late" SS-CFNRc (in the case where user B home SwMI not reachable indication has not yet reached user B home SwMI), the home SwMI is not able to determine the actual condition of the called user B; only the visited SwMI can; there will therefore be two different interactions between ANF-ISIIC and SS-CFU and "early" SS-CFNRc on one side and between ANF-ISIIC and SS-CFB, SS-CFNRy and "late" SS-CFNRc on the other side.

#### 5.6.7.2 Interactions of SS-CFU with ANF-ISIIC

Interactions of SS-CFU with ANF-ISIIC are outside the scope of the present document. Interactions will be presented in ETSI EN 300 392-3-2 [6].

#### 5.6.7.3 Interactions of SS-CFNRc with ANF-ISIIC

In the case where the called user B SwMI is able to immediately determine that user B is not reachable and that SS-CFNRc has been activated for user B, e.g. "early" NRc condition, the situations will be identical to the case of invocation of SS-CFU.

In the case where the called user B SwMI has not yet determined that user B is in a not reachable condition (user B is not in its home SwMI) e.g. "late" NRc condition, the invocation of SS-CFNRc shall take place in the user B visited SwMI and clause 5.6.5.3 shall apply.

## 5.6.7.4 Interactions of SS-CFB and SS-CFNRy with ANF-ISIIC

Examples of interaction of SS-CFB and SS-CFNRy with ANF-ISIIC are presented in annex A.

## 5.6.8 Protocol Interactions of SS-CF with ANF Group Call

#### 5.6.8.0 General

Only SS-CFU and SS-CFB are applicable in that case.

## 5.6.8.1 Protocol interactions of SS-CFU with ANF-ISIGC

SS-CFU is applicable for group calls if the call is forwarded unconditionally from one group call to another.

ANF-ISIGC shall interact with SS-CFU when a group call is forwarded to a group located in a SwMI other than the called group home SwMI. The call shall be re-routed to the new group home SwMI.

NOTE 1: SS-CFU can change the service of the call from a group call to an individual call and vice versa.

ANF-ISIGC shall interact with SS-CFU when a group call is forwarded to a group located in a SwMI other than the called group's home SwMI.

When the called group's home SwMI does not coincides with the forwarded to group's home SwMI, then an ISI-REROUTE SETUP PDU as defined in table 51 in ETSI EN 300 392-3-3 [7] shall be sent in a PSS1 RELEASE COMPLETE message back to the originating SwMI. To re-route the call, the ANF-ISIGC entity in the originating SwMI shall initiate a new call establishment, using the group home SwMI MNI received in the ISI-REROUTE SETUP PDU.

NOTE 2: If the calling user and the called group have the same home SwMI and the calling user has not migrated, the call will be an intra-TETRA call. In such cases, if SS-CFU is activated for the called group and if the forwarded-to group is registered in a different SwMI, SS-CFU will invoke an ANF-ISIGC for the establishment of the call.

NOTE 3: When SS-CFU is invoked for a call, i.e. for a group, the SS-CFU notification information is transported transparently between group home SwMI(s) or between the group home SwMI and the originating SwMI.

When a group call request is forwarded unconditionally to an individual, then the group home SwMI shall invoke ANF-ISIIC. ANF-ISIIC shall then consider the ISI-ORIGINATING SETUP PDU sent from the originating SwMI as an individual call set-up indication.

A possible interaction between ANF-ISIC and ANF-ISIGC shall be through SS Call Forwarding Unconditional.

When a group call request is forwarded unconditionally to an individual, ANF-ISIGC shall invoke ANF-ISIIC and hereafter become IDLE.

#### 5.6.8.2 Protocol interactions of SS-CFB with ANF-ISIGC

ANF-ISIGC shall interact with SS-CFB when a group call found to be busy is forwarded to a group located in a SwMI other than the called group's home SwMI.

NOTE 1: Definition of a busy group is outside the scope of the present document.

When the called group's home SwMI does not coincide with the forwarded to group's home SwMI, then an ISI-REROUTE SETUP PDU as defined in table 51 in ETSI EN 300 392-3-3 [7] shall be sent in a PSS1 RELEASE COMPLETE message back to the originating SwMI. To re-route the call, the ANF-ISIGC entity in the originating SwMI shall initiate a new call establishment, using the group home SwMI MNI received in the ISI-REROUTE SETUP PDU.

- NOTE 2: If the calling user and the called group have the same home SwMI and the calling user has not migrated, the call will be an intra-TETRA call. In such cases, if SS-CFB is activated for the called group and if the forwarded-to group is registered in a different SwMI, SS-CFB will invoke an ANF-ISIGC for the establishment of the call.
- NOTE 3: When SS-CFB is invoked for a call, i.e. for a group, the SS-CFU notification information is transported transparently between group home SwMI(s) or between the group home SwMI and the originating SwMI.

When a group call request is forwarded unconditionally to an individual, then the group home SwMI shall invoke ANF-ISIIC. ANF-ISIIC shall then consider the ISI-ORIGINATING SETUP PDU sent from the originating SwMI as an individual call set-up indication.

## 5.6.9 Protocol Interactions of SS-CF with ANF-SDS

Only the interaction of SS-CFU with ANF-SDS is applicable in the present document.

- NOTE 1: The term SS-CFU for SDS and STATUS will in fact mean SDS user data message and STATUS message forwarding unconditional.
- NOTE 2: The same principle for interaction between SS-CFU and ANF-SDS could be applied to the interaction between SS-CFNRc and ANF-SDS especially, when the served user SwMI knows that the served user MS is not reachable (explicit detachment from the system).

The SDS user data message and STATUS message will be carried through ISI in the same type of TETRA ROSE Invoke APDU as the supplementary services; the SDS message and STATUS message transfer shall use a call unrelated signalling connection, refer to ETSI EN 300 392-3-4 [8].

The served user SwMI shall modify the STATUS and SDS-DATA PDUs replacing the destination address by the forwarded-to user address. No indication that the STATUS or SDS-DATA PDU is forwarded will be added into the PDU.

NOTE 3: As neither the sending nor receiving user receives any indication about message forwarding, especially the sending user should be prepared that potential responses to a sent message may be received from another entity than where the original message were sent. In the SDS-TL protocol the sending user may utilize the message reference information element for that purpose, refer to ETSI EN 300 392-2 [1], clause 29.3.3.2.

## 5.6.10 Protocol interactions of SS-CF with ANF Mobility Management

#### 5.6.10.0 General

This clause presents interactions of SS-CF with ANF Mobility Management as understood before actual definition of ANF-ISIIC or ANF-ISIGC and may contain material that is no more valid. In the case of inconsistency the ANF-ISIC ETSI EN 300 392-3-2 [6] and ANF-ISIGC ETSI EN 300 392-3-3 [7] shall take precedence.

The mobility management in the case of SS-CF ensures that:

- no loop should occur in the call due to call forwarding;
- no undue ISI-IC or ISI-GC resources are assigned to calls that are in fact "local" within the same SwMI;
- the forwarded-to user shall be different from the original served user.

While several successive call forwarding may occur for the same call, the description of the protocol interactions of SS-CF and ISI-MM shall be given in terms of the three users involved in the call forwarding process for a single call forwarding. The extension to multiple call forwarding can be obtained by substitution of the successive roles of the served user and the forwarded-to user.

It is assumed in what follows (at least for clarity) in that clause that:

- each of the involved user is not involved in an active call at the time of their migration;
- each of the involved user migration process is completed at the time a new call is started;
- each of the involved user has its subscription options stable and defined at the time of migration, e.g. at the time of migration, any user is not in the process of activation, deactivation, enabling, disabling, interrogation;
- only one user migrates at a time.

At the time of its migration, a user may be defined as forwarded-to user for several different SS-CF invocations; in the same manner, a served-user for one invocation of SS-CF may be forwarded-to user for another invocation of SS-CF.

Due to the different involvement of the called user home SwMI B in the interactions defined below, the protocol interactions of SS-CF with ISI-MM shall be specified in two types:

- interaction of SS-CFU and SS-CFNRc (early) with ISI-MM;
- interaction of SS-CFB, SS-CFNRy and SS-CFNRc (late) with ISI-MM.

Within those two types and unless otherwise noted, SS-CF generic term shall be used not distinguishing CFU and CFNRc (early) in the first type and CFB, CFNRy and CFNRc (late) in the second type. The migration of a user found to be not reachable at the time of its migration will not be covered since as long as the user is not reachable, its migration towards another SwMI is not identifiable.

The protocol interactions of SS-CF with ANF-MM will be specified for each of the users involved in SS-CF, e.g.:

- the calling user;
- the called/served user;
- the forwarded-to user.

The identified different cases are listed in table 65.

NOTE: Those different cases are similar to the cases described in the interaction with the ANF-ISIIC.

Table 65: Different cases of migration

Case #	Home SwMI			Initial SwMI			Visited SwMI		
	Calling User A	Called/	Forwarded-to	Calling	Called/	Forwarded-	Calling	Called/	Forwarded-to User C
		Served User B	User C	User A	Served User B	to User C	User A	Served User B	
1	SwMI A	SwMI A	SwMI A	SwMI A	SwMI A	SwMI A	SwMI B	SwMI A	SwMI A
2	SwMI A	SwMI A	SwMI A	SwMI A	SwMI A	SwMI A	SwMI A	SwMI B	SwMI A
3	SwMI A	SwMI A	SwMI A	SwMI A	SwMI A	SwMI A	SwMI A	SwMI A	SwMI B
4	SwMI A	SwMI B	SwMI A	SwMI A	SwMI B	SwMI A	SwMI A	SwMI A	SwMI A
5	SwMI A	SwMI B	SwMI A	SwMI A	SwMI B	SwMI A	SwMI A	SwMI C	SwMI A
6	SwMI A	SwMI B	SwMI B	SwMI A	SwMI B	SwMI B	SwMI A	SwMI B	SwMI C
7	SwMI A	SwMI B	SwMI C	SwMI A	SwMI B	SwMI C	SwMI A	SwMI C	SwMI C
8	SwMI A	SwMI B	SwMI C	SwMI A	SwMI B	SwMI C	SwMI A	SwMI B	SwMI B
9	SwMI A	SwMI B	SwMI C	SwMI A	SwMI B	SwMI C	SwMI A	SwMI B	SwMI A
10	SwMI A	SwMI B	SwMI C	SwMI A	SwMI B	SwMI C	SwMI B	SwMI B	SwMI C
11	SwMI A	SwMI B	SwMI C	SwMI A	SwMI B	SwMI C	SwMI C	SwMI B	SwMI C

## 5.6.10.1 Protocol interactions of SS-CFU, early SS-CFB and early SS-CFNRc with ANF-MM

Once SS-CF activated, the invocation of SS-CF for a given user B is immediate in the case of SS-CFU, "early" SS-CFB and "early" SS-CFNRc. This invocation shall take place in user B home SwMI where all the data concerning user B is stored in home SwMI data bases. The different cases of migration will be similar to the cases of interactions of SS-CF and ANF-ISIIC. The migration cases of calling user A may be assimilated to normal subscriber migration and will not be detailed here. In the same manner, the migration of the forwarded-to user C, as long as this user does not become the forwarding user, is the normal called user migration.

- NOTE 1: Early SS-CFB means that the home SwMI of the (served) user B detects that the user B is busy and the priority of incoming call does not cause a pre-emption.
- NOTE 2: Early SS-CFNRc means that the home SwMI of the (served) user B detects that the user B is detached from the system.

Due to the fact that the invocation of SS-CF can be immediate in this case, all information concerning the called/served user will be available in the user B home SwMI, which will control the operation of SS-CF. For this operation, the originating SwMI or the SwMIs where the called user B may have migrated do not need to support SS-CF; only user B home SwMI needs to support SS-CF.

The operation of the interaction between SS-CF and ANF-ISIMM is specified in ANF-ISIC [6] and in ANF-ISIGC [7] as a part of the basic call as a user migration by also informing that the call set-up is modified due to the invocation of SS-CF.

In the case where user B home SwMI and user C home SwMI coincide, the ANF-ISIIC procedure from user A SwMI to user B home SwMI shall apply in simply replacing the called user by the forwarded-to user.

NOTE 3: If the calling and the called users had the same home SwMI and neither had migrated, clearly the call would have been an intra-TETRA call. If in such a case, SS-CFU has been activated for the called user and if the forwarded-to user is registered in a different SwMI, SS-CFU will invoke an ANF-ISIIC for the establishment of the call. The same may hold if the forwarded-to user is registered in the same SwMI as the calling and the called users but its home SwMI is a different SwMI.

## 5.6.10.2 Protocol interactions of late SS-CFB, SS-CFNRy and SS-CFNRc with ANF-MM

## 5.6.10.2.1 Protocol interactions affecting the calling user

In the cases where the calling user is migrating to a SwMI different from its home SwMI, no specific SS-CF profile needs to be transferred since the calling user is not the served user of SS-CF. The normal mechanism of migration of a MS is to be used. The SwMI where the calling user is migrating to needs only to be able to transfer the notifications resulting from invocation of call forwarding.

Cases 1, 10 and 11 describe in interactions of SS-CFB with ANF-ISIIC, refer to clause A.2.2.

The contents of the basic migration profile for an individual subscriber is defined in ETSI EN 300 392-3-5 [15], clause 33.39.1 and is not repeated here.

#### 5.6.10.2.2 Protocol interactions affecting the called/served user

In those cases where the served user migrates away from its home SwMI, there may be the need to provide the SwMI to which user B is migrating with the profile of user B for SS-CF. That profile transfer is done in two steps by ISI-MM; the first step is to request the visited SwMI to indicate its support of SS-CF; a second step is to provide the visited SwMI with all the profile information needed for that SwMI to support SS-CF for user B (e.g. the information known to user B home SwMI about SS-CF activation by user B in its home SwMI).

The description in this clause is general for any case where the served user migrates outside its home SwMI; it shall apply to cases below.

Described in general steps, the migration can be decomposed as follow:

- step 1: The served user visited SwMI shall inform served user home SwMI that the served user has migrated;
- step 2: The served user home SwMI shall be informed by the visited served user SwMI of the new location of the served user;
- step 3: The served user home SwMI sends the original migration profile to the served user visited SwMI with the list of supplementary services that need to be supported for that user including SS-CF;

NOTE 1: At this point, it is generic request for SS-CF not yet specifying which instance of SS-CF (SS-CFB for example) is activated.

- step 4: The served user visited SwMI replies its capabilities in terms of each supplementary service support;
- step 5: The served user home SwMI sends to the served user visited SwMI the SS-CF migration profile with the specific activation(s) of (a) particular SS-CF instance(s) (for example SS-CFB) in case the visited SwMI supports SS-CF;

NOTE 2: In this profile, will be included the authorization given to the served user to modify his profile while outside of his home SwMI.

- step 6: The served user visited SwMI replies with the SS-CF migration profile response which will be identical to the SS-CF migration profile in case all parameters, for the specific activation(s) of (one) instance(s) of SS-CF (SS-CFB for example), are accepted by the visited SwMI.

At that point, migration is considered to be completed.

The SS-CF profile exchanges shall take place as defined in ETSI EN 300 392-3-5 [15].

SS-CF profiles are described in annex C.

For the description of cases 2, 4, 5 and 7, clause 5.5.7.3.2 shall apply.

#### 5.6.10.2.3 Protocol interactions affecting the forwarded-to user

In the cases where the forwarded-to user is migrating to a SwMI different from its home SwMI, no specific SS-CF profile needs to be transferred since the forwarded-to user is not the served user of SS-CF. The normal mechanism of migration of a MS is to be used. The SwMI where the forwarded-to user is migrating to needs only to be able to transfer the notifications resulting from invocation of call forwarding.

Cases 3, 6, 8 and 9 are described in interactions of SS-CFB with ANF-ISIIC clause 5.6.7.4.

The contents of the basic migration profile for an individual subscriber is defined in ETSI EN 300 392-3-5 [15], clause 33.39.1 and is not repeated here.

#### 5.6.10.3 Interaction with SS-CF at call restoration

There shall be no interaction between ANF-ISIIC with SS-CF at call restoration, i.e. when a user migrates and registers in a new SwMI during an individual inter-TETRA call established with or more call forwarding, the call restoration procedure shall be the same as that described in clause 6.5.2.3 of ANF-ISIIC.

This holds notably when the new SwMI coincides with a SwMI on the call path, i.e. either some forward switching SwMI if the call has been forward switched or the other end SwMI (terminating or originating SwMI).

- NOTE 1: There is however a difference between call restoration of an individual inter-TETRA call established with or without call forwarding: for the latter only a trombone connection could result when the new SwMI coincides with a SwMI on the call path in the absence of trombone or loop detection by ANF-ISIIC, while a genuine loop connection may occur if many call forwarding has been invoked and more than one has been operated has been forward switched. Such a case will arise when e.g. the connected user migrates either in an "upstream" forward switching SwMI (on the call path) or in the originating SwMI.
- NOTE 2: In the case where call restoration happens for the connected user in the originating SwMI, or for the calling user, in the terminating SwMI, the possible loop connection will be detected and avoided by the trombone or loop connection detection ensured by ANF-ISIIC.

- NOTE 3: In the case where call restoration happens for the calling user in the forward switching SwMI just after the originating SwMI on the call path, the possible trombone connection will be detected and avoided by the trombone or loop connection detection ensured by ANF-ISIIC.
- NOTE 4: Unfortunately, ANF-ISIIC will not be capable to detect a trombone or loop connection resulting from migration when the new SwMI coincides with any other forward switching SwMI on the call path, including the case of call restoration for the connected user in the forward switching SwMI just before the terminating SwMI. The reason for this is that neither the originating nor the terminating SwMIs are informed about all (forward switching) SwMIs on the call path.

## 5.7 SS-CF parameter values (timers)

The SS-CF protocols do not use any defined timers. Basic call timers apply as they are defined in the air interface and ISI protocols. SwMIs involved into the SS-operation may extend values of the basic call timers as defined in the air interface and ISI protocols.

## 5.8 Support of SDS and STATUS

The present document provides a limited support of SDS and STATUS messaging for call forwarding unconditional supplementary service SS-CFU. Activation, deactivation, interrogation and operation by forward switching processes are optionally valid for SDS and STATUS, refer to. There is no indication to the sending user nor receiving user that the SDS or STATUS is forwarded. Also no reminder is sent to the served user that the forwarding is activated, when the served user sends SDS or STATUS messages. The served user may send SDS or STATUS messages independently of the activation of SS-CFU for SDS and STATUS.

NOTE: As neither the sending nor receiving user receives any indication about message forwarding, especially the sending user should be prepared that potential responses to a sent message may be received from another entity than where the original message were sent. In the SDS-TL protocol the sending user may utilize the message reference information element for that purpose, refer to ETSI EN 300 392-2 [1], clause 29.3.3.2.

# Annex A (informative): Interactions of SS-CFB and SS-CFNRy with ANF-ISIIC

# A.1 Interactions of SS-CFB and SS-CFNRy with ANF-ISIIC

FORWARD and FORWARD ACK PDUs in the SDL presentations are basic call PDUs and are now re-named in the basic call protocol to ISI-REDIRECT and ISI-FORWARD SWITCH PDUs. Those will be sent only when the basic call requires information exchange. SS-CF specific information without basic call actions will use SS-CF PDUs without the FORWARD or FORWARD ACK PDUs (ISI-REDIRECT and ISI-FORWARD SWITCH PDUs).

In the case there is a conflict between the present annex and ANF-ISIIC ETSI EN 300 392-3-2 [6] or ANF-ISIGC ETSI EN 300 392-3-3 [7] then the latter ones take precedence.

## A.2 Interactions

## A.2.1 Interactions of late SS-CFB and SS-CFNRy with ANF-ISIIC

Unless otherwise noted, abbreviation SS-CF is in short used to refer to either SS-CFB, SS-CFNRy or SS-CFNRc indifferently.

NOTE 1: Late SS-CFB is the case where the user B state is detected after some signalling towards the user B. It happens especially, when the user B has migrated or the user B invokes "user determined busy" event.

The definition of interactions between ANF-ISIIC and SS-CF will ensure that:

- no loop occurs in the call due to call forwarding;
- no undue ISI-IC or ISI-GC resources are assigned to calls that are in fact "local" within the same SwMI;
- the forwarded-to user is different from the original served user;
- the maximum number of allowed forward switching is not exceeded. While several successive call forwarding may occur for the same call, the description of the protocol interactions of SS-CF and ANF-ISIIC are given in terms of the three users involved in the call forwarding process for a single call forwarding. The extension to multiple call forwarding can be obtained by substitution of the successive roles of the served user and the forwarded-to user.

It is assumed in what follows (at least for clarity) in that clause that:

- each of the involved user has a stable condition e.g. is not migrating at the time a new call is started;
- each of the involved user has its subscription options stable and defined at the time of interaction, e.g. any involved user is not in the process of activation, deactivation, enabling, disabling, interrogation. A user may be defined as forwarded-to user for several different SS-CF invocations; in the same manner, a served-user for one invocation of SS-CF may be forwarded-to user for another invocation of SS-CF.

To try to clarify the requirements, the description of the interaction of SS-CF with ANF-ISIIC will be given in the cases of a network operating first in re-routeing only, second in forward switching only and third in forward switching followed by re-routeing.

The protocol interactions of SS-CF with ANF-ISIIC will be specified for each of the users involved in SS-CF, e.g.:

- the calling user;
- the called/served user;
- the forwarded-to user.

Two figures A.1 and A.2 illustrate a general case of call forwarding in the cases where each user is in its home SwMI (no mobility management) and each user is in a different SwMI.

NOTE 2: FORWARD and FORWARD ACK PDUs are basic call PDUs and will be sent only when the basic call requires information exchange. SS-CF specific information without basic call actions will use SS-CF PDUs without the FORWARD or FORWARD ACK PDU.

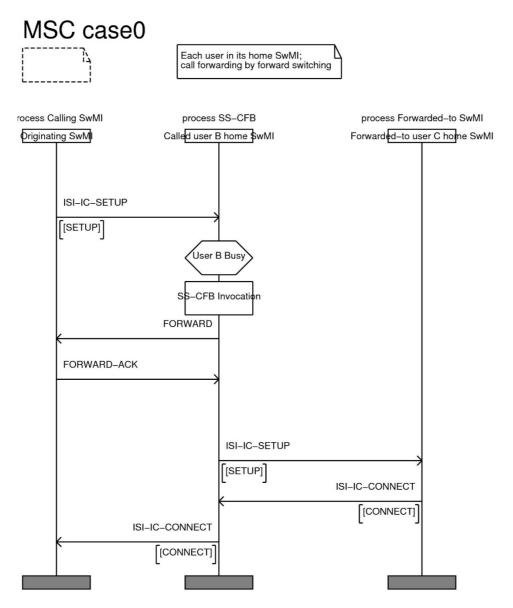


Figure A.1: Call forwarding busy by forward switching

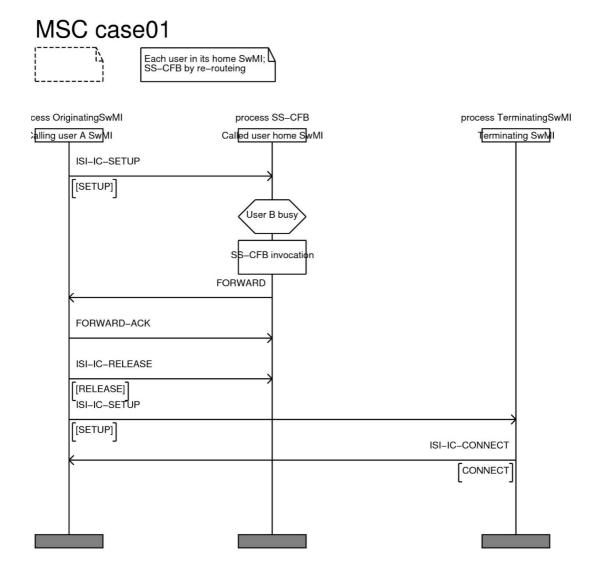


Figure A.2: Call forwarding busy by re routeing

The identified different cases are listed in table A.1.

**Table A.1: Different cases of interactions** 

Case #		Home SwN	AI .	Visited SwMI			
	Calling	Called/	Forwarded-to	Calling	Called/	Forwarded-to	
	User A	Served	User C	User A	Served	User C	
		User B			User B		
1	SwMI A	SwMI A	SwMI A	SwMI B	SwMI A	SwMI A	
2	SwMI A	SwMI A	SwMI A	SwMI A	SwMI B	SwMI A	
3	SwMI A	SwMI A	SwMI A	SwMI A	SwMI A	SwMI B	
4	SwMI A	SwMI B	SwMI A	SwMI A	SwMI A	SwMI A	
5	SwMI A	SwMI B	SwMI A	SwMI A	SwMI C	SwMI A	
6	SwMI A	SwMI B	SwMI B	SwMI A	SwMI B	SwMI C	
7	SwMI A	SwMI B	SwMI C	SwMI A	SwMI C	SwMI C	
8	SwMI A	SwMI B	SwMI C	SwMI A	SwMI B	SwMI B	
9	SwMI A	SwMI B	SwMI C	SwMI A	SwMI B	SwMI A	
10	SwMI A	SwMI B	SwMI C	SwMI B	SwMI B	SwMI C	
11	SwMI A	SwMI B	SwMI C	SwMI C	SwMI B	SwMI C	
12	SwMI A	SwMI A	SwMI A	SwMI A	SwMI B	SwMI C	

## A.2.2 Protocol interactions in cases 1, 10 and 11

## A.2.2.1 General on cases 1, 10 and 11

In those cases where the calling user is visiting a SwMI different from its home SwMI, no specific SS-CF profile needs to have been transferred since the calling user is not the served user of SS-CF.

#### A.2.2.2 Case 1

The calling user with home SwMI A is visiting SwMI B. When calling user A sets up a call to user B, SwMI B where user A has migrated will set-up an ISI-IC according to ETSI EN 300 392-3-2 [6] to SwMI A (user B visited SwMI). User B and user C are both in the same SwMI A and in their home SwMIs; the invocation of SS-CF will result in the originally invoked ISI-IC being still established between SwMI B and SwMI A (but possibly through another access in SwMI A).

In that case, the SwMI B (the calling user visited SwMI) does not need to support SS-CF; the notification indicator information element (call forwarded) and/or the INFORM2 to the calling user will be passed transparently by SwMI B to the calling user.

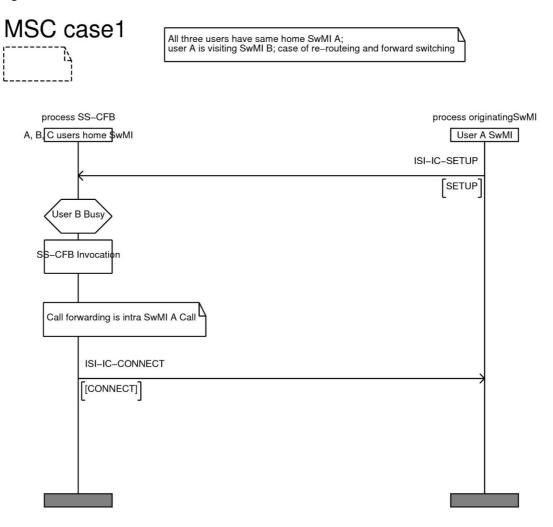


Figure A.3: Case 1

## A.2.2.3 Case 10

In the case where another call forwarding supplementary service would be invoked for the forwarded-to user (i.e. case of multiple call forwarding) and where the new forwarded-to user would be in SwMI B, SwMI C will identify the possible trombone connection that would result if it forward switched the invoked ISI-IC. It will inform SwMI B about it in the ISI-IC REDIRECT PDU which it sends to that SwMI (indicating to SwMI B that the call has been forwarded to a forwarded-to user which is in SwMI B). SwMI B will accept the ISI-IC, will clear the invoked ISI-IC (notably in clearing the ISI connection which it had started to establish with SwMI C) and will set-up the call internally.

The calling user with home SwMI A is visiting SwMI B which is both the home and the present SwMI of the served user B. At the time the calling user A in SwMI B sets-up a call to user B, SwMI B will recognize that user A is now located in the same SwMI as user B and that user A to user B call is a "local" call. As a result of SS-CF being activated and invoked for user B and that invocation leads to a call forwarding to a forwarded-to user C in SwMI C, SwMI B will invoke an ANF-ISIIC to SwMI C as specified in ETSI EN 300 392-3-2 [6], i.e. in sending the ISI-IC SETUP PDU. It will also send the INFORM4 PDU (indicating that the call has been forwarded from user B) together with that ISI-IC SETUP PDU. SwMI C will monitor the progress of the call within SwMI C and will keep a record of the initial forwarding user number (user B number) it obtained from SwMI B in the INFORM4 PDU.

In the case where another call forwarding supplementary service would be invoked for the forwarded-to user (in the case of multiple call forwarding) and where the home SwMI of new forwarded-to user would be SwMI C and that user would have migrated into SwMI C, SwMI C will identify the possible trombone connection that would result if it forward switched the invoked ISI-IC. It will inform SwMI B about it in the ISI-IC REDIRECT PDU which it sends to that SwMI indicating to SwMI B that the call has been forwarded to a forwarded-to user which is in SwMI B. SwMI B will clear the invoked ISI-IC (notably in clearing the ISI connection which it had started to establish with SwMI C) and will set-up the call internally.

Still in the case where another call forwarding supplementary service would be invoked for the first forwarded-to user (in the case of multiple call forwarding) but where the home SwMI of new forwarded-to user would be SwMI B, SwMI C will identify the possible trombone connection that would result if it forward switched the invoked ISI-IC. It will inform SwMI B about it in the ISI-IC REDIRECT PDU which it sends to that SwMI indicating to SwMI B that the call has been forwarded to a (new) forwarded-to user whose home SwMI is SwMI B. SwMI B will clear the invoked ISI-IC (notably in clearing the ISI connection which it had started to establish with SwMI C) and depending whether the new forwarded-to user has migrated or not will invoke a new ISI-IC or set-up the call internally.

In that case, by definition, SwMI B fully supports SS-CF; as to SwMI C it does not support SS-CF, except of course if another call forwarding supplementary service is activated for the forwarded-to user.



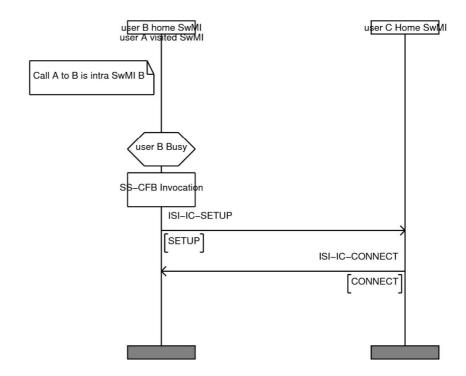


Figure A.4: Case 10

## A.2.2.4 Case 11

The calling user with home SwMI A is visiting SwMI C which is the same SwMI as the forwarded-to user SwMI. In the case where the calling user in SwMI C sets up a call to user B in SwMI B, SwMI C will set-up an ISI-IC call to SwMI B according to ETSI EN 300 392-3-2 [6]. In the case of invocation of SS-CF for that call, SwMI B will identify that the forwarded-to user home SwMI is SwMI C, thus it will identify the possible trombone connection that would result if forward switched the invoked ISI-IC. It will inform SwMI C about it in the ISI-IC REDIRECT PDU which it sends to that SwMI indicating to SwMI C that the call is forwarded to user C. SwMI C will recognize that the call has now become an internal "local" call to SwMI C, will clear the invoked ISI-IC (notably in clearing the ISI connection which it had started to establish with SwMI B) and will set up the call internally.

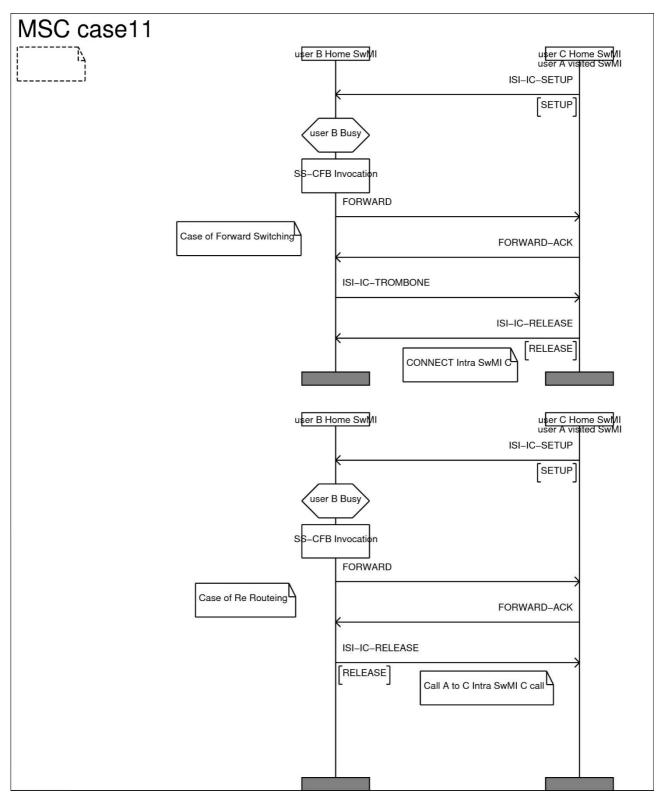


Figure A.5: Case 11

## A.2.3 Protocol interactions affecting the called/served user

## A.2.3.1 General

In those cases where the served user is visiting a SwMI different from its home SwMI, there will be the need to provide the user B visited SwMI with the profile of user B for SS-CF (see interaction with ANF-MM).

NOTE:

That profile transfer is done in two steps by ISI-MM; the first step is to request the visited SwMI to indicate its support of SS-CF; a second step is to provide the visited SwMI with all the profile information needed for that SwMI to support SS-CF in SwMI B for user B.

## A.2.3.2 Case 2

The called/served user is visiting a SwMI, SwMI B, different from its home SwMI: SwMI A, while both users A and C are located in SwMI A. In the case where the calling user sets up a call to the called/served user, the originating SwMI A will invoke an ISI-IC to SwMI B. When SS-CF is invoked for the called/served user, SwMI B will identify that the forwarded-to user home SwMI is SwMI A, thus it will identify the possible trombone connection that would result if it forward switched the invoked ISI-IC. It will inform SwMI A about it in the ISI-IC REDIRECT PDU which it sends to that SwMI, indicating that the call is forwarded to user C. SwMI A will recognize that both the calling user and the forwarded-to user are in the same SwMI, thus that the call has now become an internal "local" call in that SwMI; it will clear the invoked ISI-IC (notably in clearing the ISI connection which it had started to establish with SwMI B) and will set-up an internal "local" call within SwMI A.

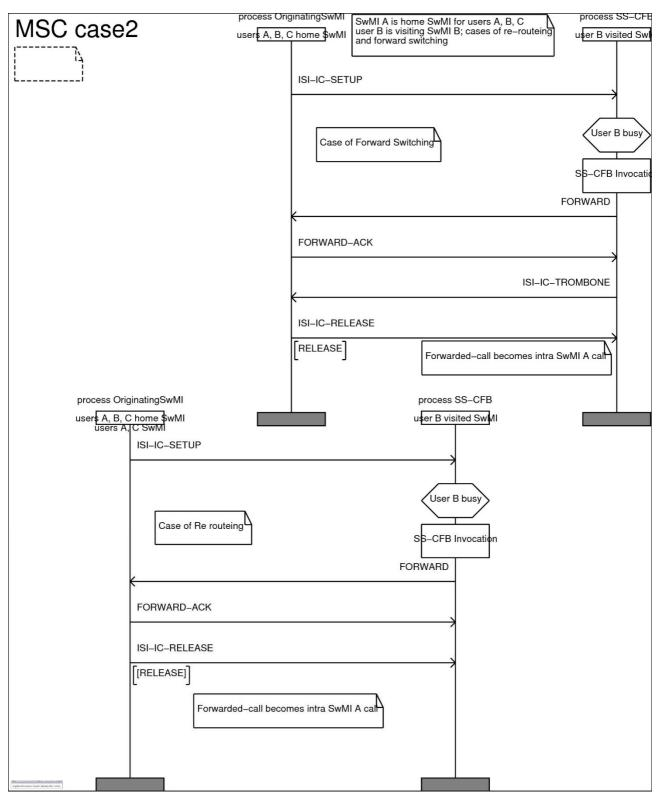


Figure A.6: Case 2

## A.2.3.3 Case 4

The called/served user with home SwMI B is visiting the calling user/forwarded-to user SwMI A. SwMI A will know that the called/served user is now in SwMI A and will have received his SS-CF profile. In the case the calling user (who is in SwMI A) sets up a call to the called user who is now in the same SwMI A, SwMI A may or may not recognize the call as an internal "local" call. If it does, it will not place an ISI-IC call to SwMI B. If it does not, it will invoke such an ISI-IC, which will then inform it that user B is registered in it; this will result in that ISI-IC being cleared. Upon invocation of SS-CF for the called/served user, SwMI A will forward internally the call to the forwarded-to user no ISI-IC needs to be established at this point. SwMI A may inform the called/served user home SwMI that SS-CF has been invoked for user B. The information flow corresponding to that case for individual call is provided in figure 13 of ETSI EN 300 392-3-2 [6] using the ISI-IC-TROMBONE flow.

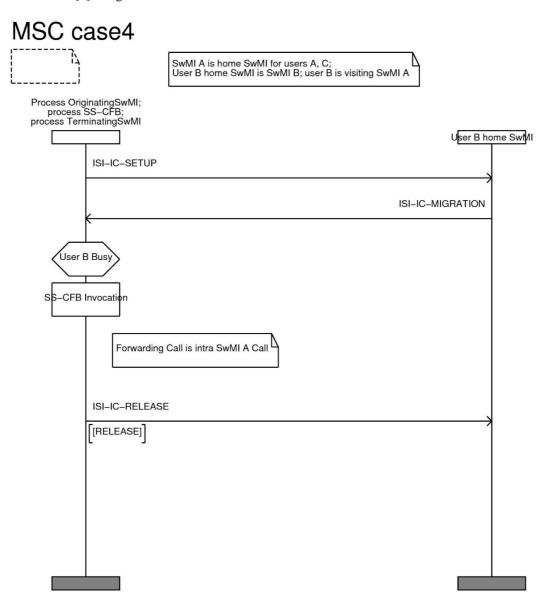


Figure A.7: Case 4

## A.2.3.4 Case 5

The called/served user with home SwMI B is visiting SwMI C different from the calling user and from the forwarded-to user SwMI A. SwMI C will have been informed of the SS-CF profile of user B. In the case where the calling user A sets up a call to the called/served user B, the process is as described in ETSI EN 300 392-3-2 [6]. The calling user SwMI A invokes an ISI-IC to the served user home SwMI B; user B home SwMI provides the served user visited SwMI C MNI from its (home SwMI) database. The call may either be re-routed from the originating SwMI A to SwMI C or be forward switched in the home SwMI B to the served user visited SwMI C. The information flow sequence is contained in figure 12 of ETSI EN 300 392-3-2 [6] in the case of re-routeing, in figure 11 of ETSI EN 300 392-3-2 [6] in the case of forward switching. Once the call reaches user B visited SwMI C, SS-CF will be invoked for user B in that SwMI (unless it does not support SS-CF). In the case described here, where the forwarded-to user home SwMI is SwMI A, SwMI A will recognize both that the calling user and the forwarded-to user are in the same SwMI, thus that the call has now become an internal "local" call in that SwMI; it will clear the invoked ISI-IC (notably in clearing the ISI connection which it had started to establish with SwMI B) and will set-up an internal "local" call within SwMI A.

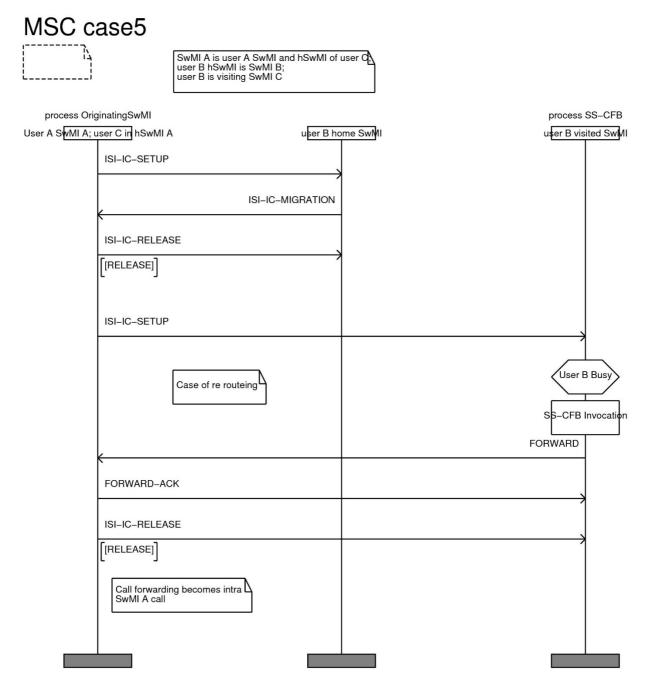


Figure A.8: Case 5-1

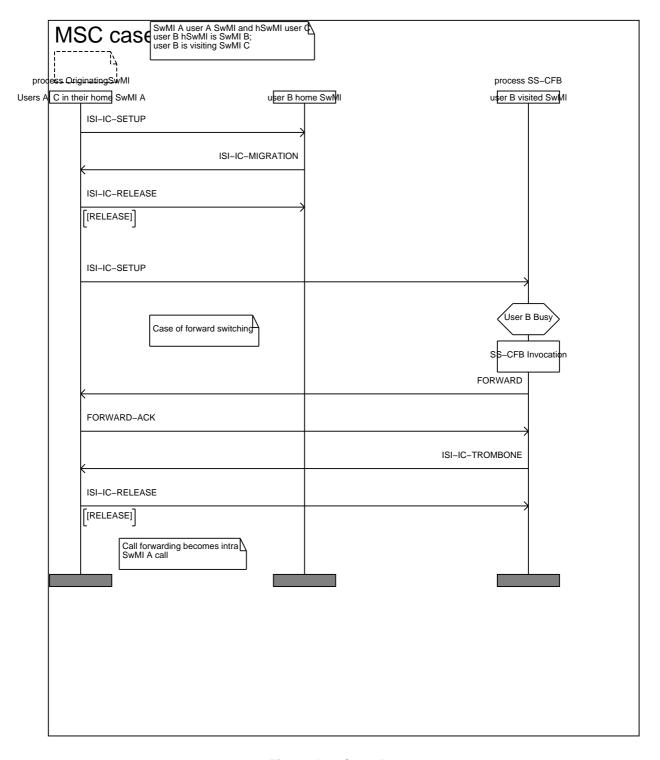


Figure A.9: Case 5-2

## A.2.3.5 Case 7

The called/served user with home SwMI B is registered in the home SwMI of the forwarded-to user: SwMI C. Both the calling user and the forwarded-to user are registered in their home SwMIs, SwMI A and SwMI C, respectively. In the case where the calling user sets-up a call to user B, the initial process is the same as described in case 5 i.e. establishment of the call by re-routeing or by forward switching to SwMI C after obtaining from user B home SwMI the new location of user B. Once the call has reached SwMI C, SS-CF will be invoked for user B in that SwMI (unless it does not support SS-CF); SwMI C will recognize that now both the served user and the forwarded-to user are both in that SwMI and will complete the establishment of the call to user C internally.

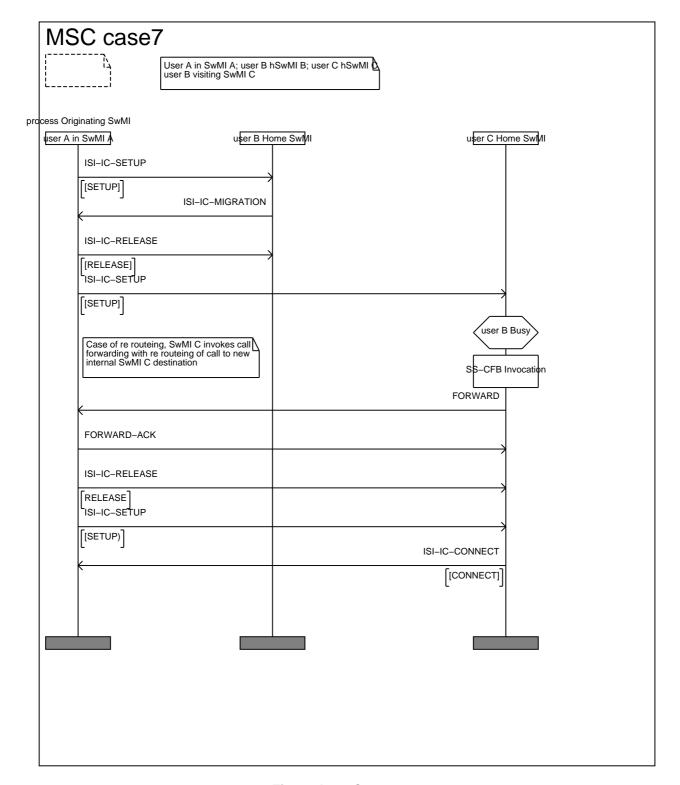


Figure A.10: Case 7-1

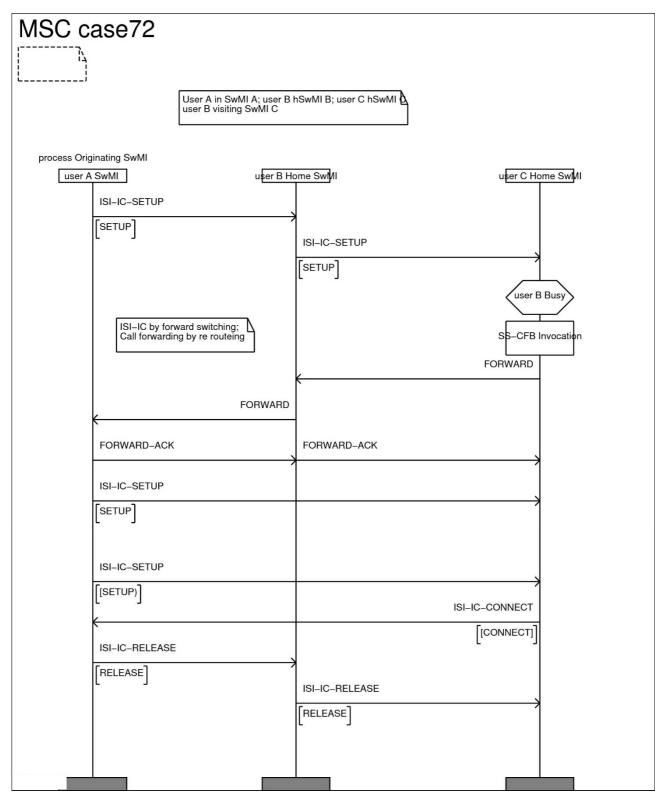


Figure A.11: Case 7-2

## A.2.4 Protocol interactions affecting the forwarded-to user

## A.2.4.1 General

Cases 3, 6, 8 and 9 are valid for this situation.

## A.2.4.2 Case 3

The forwarded-to user with home SwMI A is visiting SwMI C different from the originating SwMI and from the served user home SwMI, which coincide in this case. When user A sets up a call to user B, SwMI A will recognize that that call is an "intra SwMI A" "local" call and will start establishing it accordingly. When SS-CF is invoked for user B, SwMI A, which is also the forwarded-to user home SwMI will extract from its (home database) the new location of the forwarded-to user, user C. SwMI A will then invoke an ISI-IC to SwMI C which then will extend the call to user C.

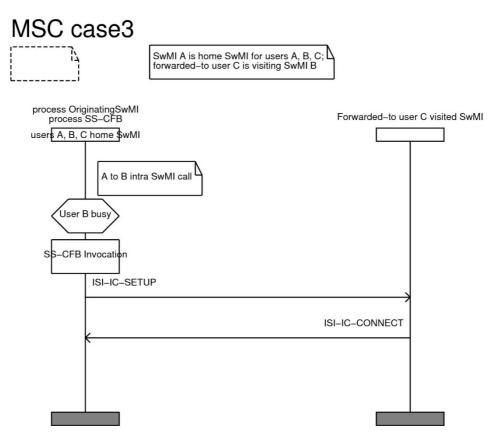


Figure A.12: Case 3

## A.2.4.3 Case 6

The forwarded-to user with home SwMI B is visiting SwMI C different from the calling user (home) SwMI A and from the served user (home) SwMI B. The forwarded-to user migration has not been accompanied by any SS-CF profile information unless it is designated itself as a served user when it becomes a called user. When the calling user A sets up a call to user B which is registered in its home SwMI B, SwMI A invokes an ISI-IC to SwMI B; when SS-CF is invoked for that call for user B, SwMI B as home SwMI of the forwarded-to user, user C, will extract from its (home database) the new location of that user. Depending on the result of the routeing negotiation, the invoked ANF-ISIIC will be either re-routed to SwMI C from SwMI A, the originating SwMI, or forward switched to SwMI C in SwMI B. In the case of re-routeing, SwMI B will indicate to SwMI A in the ISI-IC REDIRECT PDU both the identity of the forwarded-to user and SwMI C MNI; SwMI A will then re-route the call to SwMI C and clear its ISI-IC connection path to SwMI B. In the case of forward switching; SwMI B will extend the invoked ANF-ISIIC to SwMI C and will join the two ISI-IC resources, with SwMI A and SwMI B (both path and signalling connection), according to the specifications of the underlying PISN.

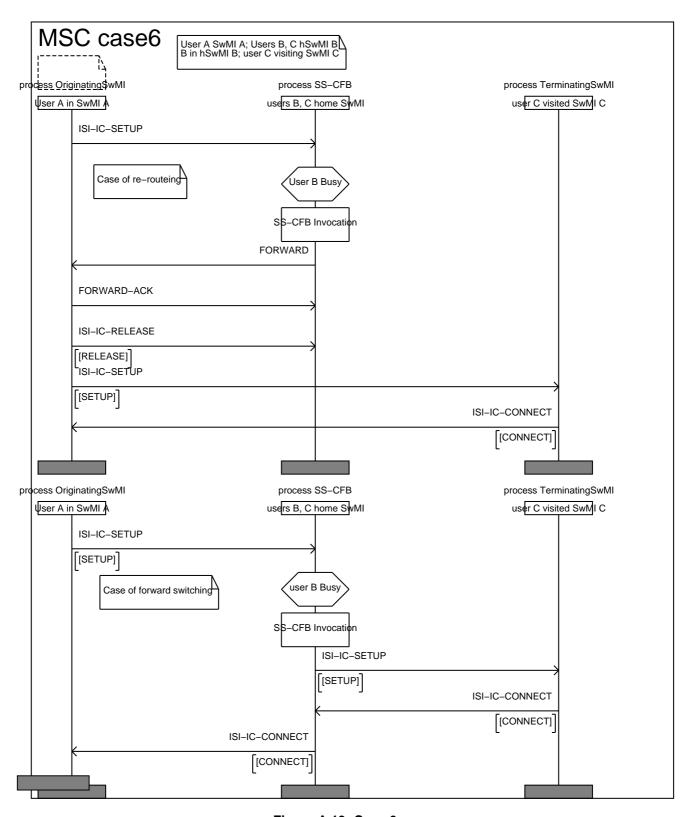


Figure A.13: Case 6

## A.2.4.4 Case 8

The forwarded-to user with SwMI C as home SwMI is visiting SwMI B different from the calling user SwMI A and identical to the served user home SwMI. The served user B is registered in its home SwMI B. When the calling user sets up a call to user B, the initial process is identical to case 6 until SS-CF is invoked. SwMI B may or may not then recognize that the forwarded-to user, user C, is registered in that SwMI. If it does, it will complete the call to user C internally. If it does not, depending on the result of the routeing negotiation for the invoked ANF-ISIIC between SwMI A and SwMI B either:

- it will send the ISI-IC REDIRECT PDU to SwMI A to have the invoked ANF-ISIIC re-routed (from SwMI A) to SwMI C the home SwMI of the forwarded-to user; SwMI A will then send the ISI-IC SETUP PDU to SwMI C, user C home SwMI and clear its ISI-IC connection path to SwMI B; SwMI C will then send the ISI-IC REDIRECT PDU to SwMI A informing that SwMI that user C, having migrated, is now registered in SwMI B. SwMI A will then send the ISI-IC SETUP PDU to SwMI B and clear its ISI-IC connection path to SwMI C. SwMI B will then complete the establishment of the call to user C; or
- it will send the ISI-IC SETUP PDU to SwMI C as if it was going to forward switch the invoked ANF-ISIIC. SwMI C will obtain the new location of user C from its (home SwMI) database, will recognize that user C is now in SwMI B, and will indicate this in the ISI-IC REDIRECT PDU which it sends to SwMI B. SwMI B will then complete the establishment of the call to user C and clear its ISI-IC connection path to SwMI C.

NOTE: In case 8, none of the requirements provided above for SwMI C are SS-CF protocol requirements - they are only ANF-ISIIC requirements. In other words, SwMI C does not have to support any requirement of the SS-CF protocol in this case.

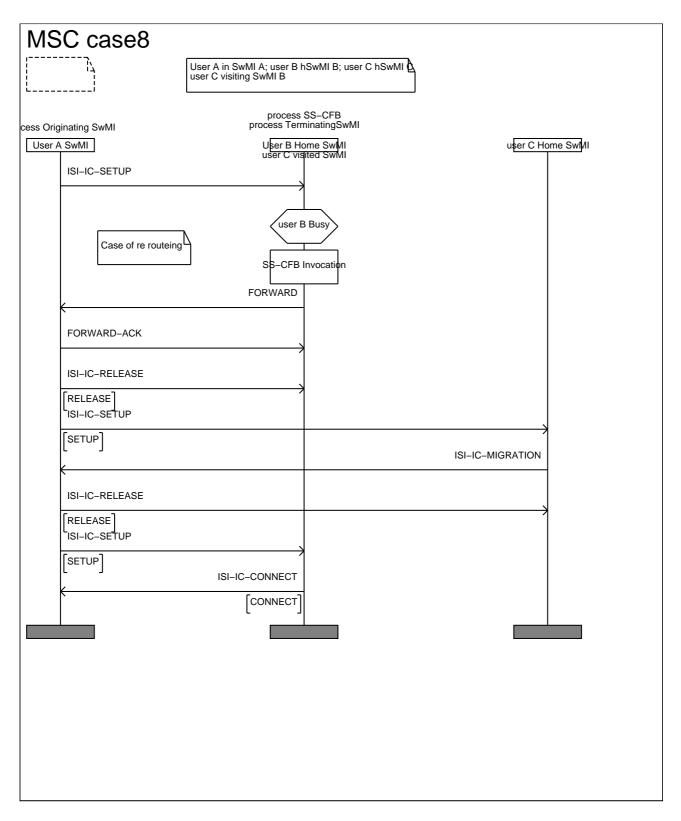


Figure A.14: Case 8-1

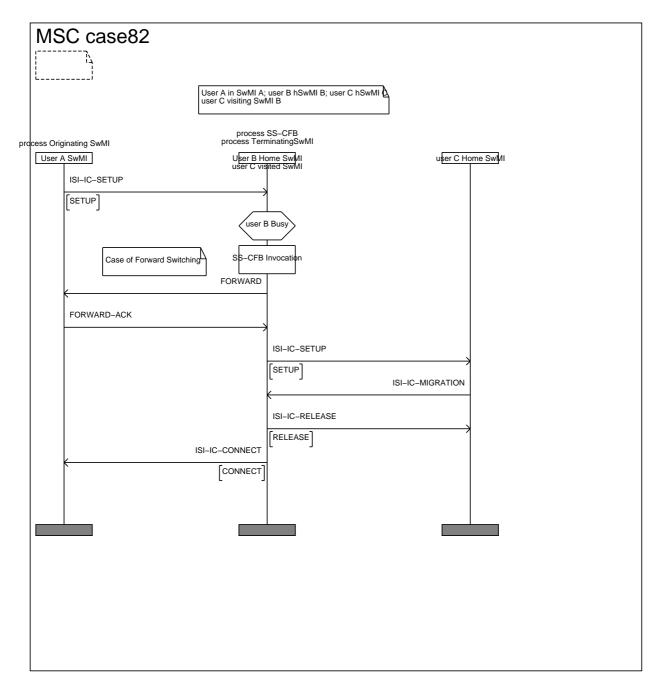


Figure A.15: Case 8-2

## A.2.4.5 Case 9

The forwarded-to user with home SwMI, SwMI C is visiting SwMI A, different from the served user home SwMI, SwMI B. Both the calling user A and the served user, user B, are registered in their home SwMIs, SwMI C and SwMI B, respectively. When the calling user sets-up a call to user B, the initial process is similar to the process in case 6 until SS-CF is invoked for user B (in SwMI B). Depending on the routeing negotiation for the invoked ANF-ISIIC between SwMI A and SwMI B either:

- SwMI B will send the ISI-IC REDIRECT PDU to SwMI A to have the invoked ANF-ISIIC re-routed (from SwMI A) to SwMI C the home SwMI of the forwarded-to user. SwMI A will then send the ISI-IC SETUP PDU to SwMI C, user C home SwMI and clear its ISI-IC connection path to SwMI B. SwMI C will then identify that user C is registered in SwMI A, and will send the ISI-IC REDIRECT PDU to SwMI A informing that SwMI that user C, having migrated, is now registered in that SwMI. SwMI A will complete the establishment of the call to user C internally and clear the invoked ANF-ISIIC (notably in clearing the ISI connection which it had started to establish with SwMI C); or

- SwMI B will send the ISI-IC SETUP PDU to SwMI C as if it was going to forward switch the invoked ANF-ISIIC SwMI C will obtain user C new location from its (home SwMI) database, will recognize that user C is now in SwMI A, and will indicate this in the ISI-IC REDIRECT PDU which it sends directly to SwMI A. SwMI A will complete the establishment of the call internally and clear the invoked ANF-ISIIC (notably in clearing the ISI connection started to be established with SwMI C through SwMI B); SwMI A will keep a record of the served user number as well as the original forwarded-to user number; this record may be used in case of further invocation of a call forwarding supplementary service.

NOTE: As in case 8, there is no need for SwMI C to support any SS-CF protocol requirement in case 9.

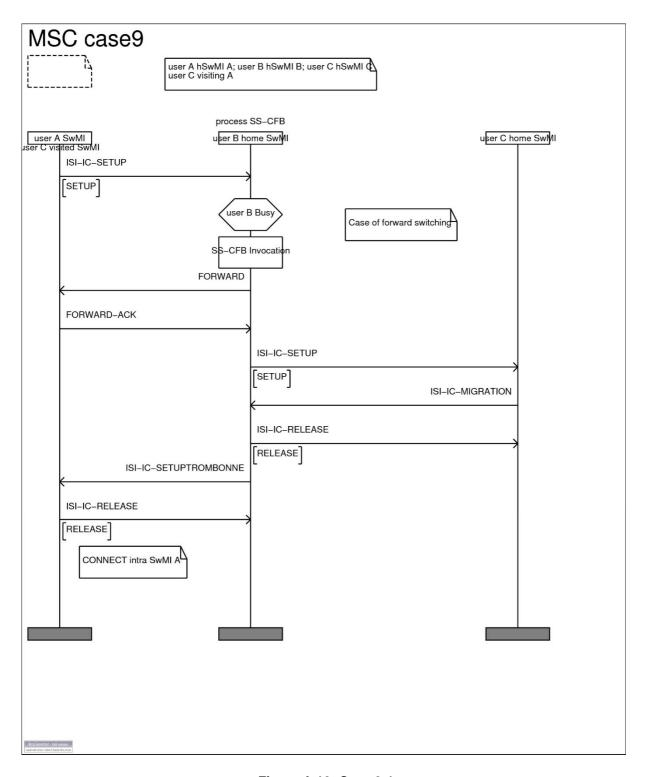



Figure A.16: Case 9-1



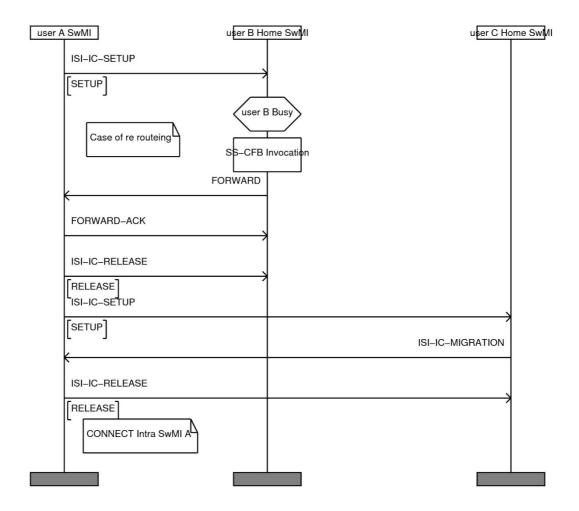


Figure A.17: Case 9-2

## A.2.4.6 Case 12

This case is equivalent to a single (home) SwMI case on the SS-CF point of view. The forwarded-to SwMIs just need to support information exchange to the forwarded-to user in addition to the ISI basic call.

# Annex B (normative): Interworking with other networks

## B.1 Procedures for interworking with public ISDNs

## B.1.1 Actions at an incoming gateway SwMI

When routeing a call entering the TETRA network, an incoming gateway SwMI shall set the value of the SS-CF invocation counter information element to an initial value. This initial value shall be zero unless knowledge of the history of the call enables a higher value to be chosen.

## B.1.2 Actions at an outgoing gateway SwMI

An outgoing gateway SwMI may make use of a SS-CF invocation counter value received in an ISI-IC-SETUP message for interworking with another network that supports an equivalent feature. That outgoing gateway will convert the TETRA SS-CF invocation counter value into an ISDN compatible format.

# B.1.3 Procedures where a call from the public ISDN is forwarded within or beyond TETRA

## B.1.3.1 Normal operation

Where a call offered by the public network to the TETRA network is forwarded within or beyond the TETRA network, the TETRA network shall send a ForwardingLegInformation1 invoke component, to the public network in a FACILITY, PROGRESS or ALERTING message using the procedure described in clause 8.3.1.1 of ETSI EN 300 196-1 [14]. The ForwardingLegInformation1 invoke component shall contain:

- the Forwarding Reason parameter indicating the reason for forwarding;
- the Subscription option parameter indicating the value of the subscription option "calling user is notified of forwarding" of the forwarding user;

NOTE: This option is the only one valid in the TETRA network.

- the Forwarded-to user Number parameter indicating the forwarded-to number, if provided.

This information is used by the public network to provide notification to the calling user.

In addition, when the TETRA network has determined whether presentation of the forwarded-to number is allowed or not, the TETRA network shall send a ForwardingLegInformation3 invoke component in a FACILITY, ALERTING or CONNECT message in order to convey the Presentation allowed indicator parameter.

If the public network receives a correctly encoded ForwardingLegInformation1 invoke component, the public network will forward the information towards the calling network and not respond to the TETRA network.

If the public network receives a correctly encoded ForwardingLegInformation3 invoke component, the public network will forward the information towards the calling network and not respond to the TETRA network.

## B.1.3.2 Exceptional procedures

If a ForwardingLegInformation1 invoke component has been received and if the public network receives a CONNECT message and has not yet received a ForwardingLegInformation3 invoke component, then the public network will assume that presentation of the forwarded-to number is not allowed and indicate that presentation is not allowed towards the calling network and continue call establishment.

If the TETRA network receives a reject component, the TETRA network shall accept this information and continue with call establishment.

## B.1.3.3 Presentation of a forwarded call from a public ISDN to the TETRA network

#### B.1.3.3.1 Normal operation

If a forwarded call is presented from a public ISDN to the TETRA network, then the SETUP message sent from the public network to the TETRA network shall contain a Facility information element including a ForwardingLegInformation2 invoke component using the procedure described in clause 8.3.1.1 of ETSI EN 300 196-1 [14]. This invoke component shall indicate:

- in the Forwarding counter parameter, the number of forwarding that the call has experienced so far;
- in the Forwarding reason parameter, the reason for the last forwarding;
- in the Forwarding user number parameter, the ISDN number of the last forwarding user; and
- in the Original called user number parameter, the ISDN number of the first forwarding user if multiple forwarding occurred. This parameter shall not be included if only one forwarding occurred.

The Forwarding user number parameter and Original called user number parameter shall be one of the following choices:

- "presentation allowed number", if the presentation is allowed according to the presentation indicator supplied together with the number information; or
- "presentation restricted", if the presentation is restricted according to the presentation indicator supplied together with the number information; or
- "number not available due to inter working", if the number is not available due to inter working.

In response to the ForwardingLegInformation2 invoke component, and when the TETRA network has determined whether presentation of the forwarded-to number is allowed or not, the TETRA network shall include a ForwardingLegInformation3 invoke component in the FACILITY, ALERTING or CONNECT message sent to the public network. The Presentation Allowed Indicator parameter shall indicate whether or not presentation of the forwarded-to user's ISDN number is allowed to the calling user.

If the public network receives a correctly encoded ForwardingLegInformation3 invoke component, the public network shall forward the information towards the calling network and not respond to the TETRA network.

## B.1.3.3.2 Exceptional procedures

If the public network receives a CONNECT message and has not yet received a ForwardingLegInformation3 invoke component, the public network shall assume that presentation of the forwarded-to number is not allowed and indicate that presentation is not allowed towards the calling network and continue call establishment.

If the TETRA network receives a reject component, the TETRA network shall accept this information and continue with call establishment.

# B.1.4 Procedures where a call from the TETRA network is forwarded within or beyond the public ISDN

The procedures as stated in clause B.1.5 shall apply.

# B.1.5 Presentation of a forwarded call from a TETRA network to the public ISDN

## B.1.5.1 Normal operation

If a forwarded call is presented from a TETRA network to the public ISDN, then the SETUP message sent from the TETRA network to the public network shall contain a Facility information element including a ForwardingLegInformation2 invoke component using the procedure described in clause 8.3.1.1 of ETSI EN 300 196-1 [14]. This invoke component shall indicate:

- in the Forwarding counter parameter, the number of forwarding that the call has experienced so far;
- in the Forwarding reason parameter, the reason for the last forwarding;
- in the Forwarding user number parameter, the (TETRA in the ISDN format) number of the last forwarding user; and
- in the Original called user number parameter, the (TETRA in the ISDN format) number of the first forwarding user if multiple forwarding occurred. This parameter shall not be included if only one forwarding occurred.

The Forwarding user number parameter and Original called user number parameter shall be one of the following choices:

- "presentation allowed number", when the TETRA network allows to release the forwarding number to the forwarded-to user;
- "presentation restricted", when the TETRA network restricts the release the forwarding number to the forwarded-to user;

NOTE: The condition "when the TETRA network allows to release the forwarding number to the forwarded-to user" is controlled by the equivalent within the public ISDN of the subscription option "forwarding number is released to forwarded-to user".

- "number not available due to interworking", if the number is not available due to interworking.

In response to the ForwardingLegInformation2 invoke component, and when it receives from the forwarded-to network the presentation indicator (in accordance with the COLR supplementary service of the forwarded-to user), the public network shall include a ForwardingLegInformation3 invoke component in the FACILITY, ALERTING or CONNECT message sent to the TETRA network. The Presentation allowed indicator parameter shall indicate whether or not presentation of the forwarded-to user's ISDN number is allowed to the TETRA calling user.

If the TETRA network receives a correctly encoded ForwardingLegInformation3 invoke component, the TETRA network shall accept the information and not respond to the public network.

## B.1.5.2 Exceptional procedures

If the TETRA network does not receive a ForwardingLegInformation3 invoke component, the TETRA network shall assume that presentation of the forwarded-to number is not allowed and continue with call establishment.

If the TETRA network receives a reject component, the TETRA network shall accept this information and continue with call establishment.

# B.1.6 Procedures where a call from the public ISDN is forwarded within or beyond the TETRA network and partial re-routeing takes place in the public ISDN

## B.1.6.1 Normal operation

If a SETUP message is sent from a public network to a TETRA network, and a subsequent partial re-routeing request can be allowed for that call, then the public network will:

- store any information that is not included in the SETUP message but which is available to the network at that time, (e.g. a restricted calling party sub-address);
- store any information that is guaranteed by the public network for regulatory purposes and which is available to the network at that time, (i.e. calling party number, original called number);
- store the progress information that is included in the SETUP message (i.e. information corresponding to the content of the Progress indicator information element).

The public network will retain this information until a CONNECT message, or a clearing message is received for this call reference.

To request forwarding by partial re-routeing, for a call presented from the public network to the TETRA network, the TETRA network shall send a Call re-routeing invoke component to the public network in a FACILITY message using the procedure described in clause 8.3.1 of ETSI EN 300 196-1 [14]. The TETRA network shall send the Facility information element in a FACILITY message to the public network while in the Call received call state (U7), in the Incoming call proceeding call state (U9) or in the Overlap receiving call state (U25).

The Call re-routeing invoke component shall contain:

- a) in the re-routeing Reason parameter, the call re-routeing reason. If multiple forwardings have occurred, the re-routeing Reason parameter shall contain the reason of the last forwarding;
- b) in the Forwarded-to user number parameter, the forwarded-to address;
- in the Forwarding counter parameter, the number of forwarding which shall be the sum of the number of
  forwarding indicated in the SETUP message, if any, and the number of forwarding recognized by the TETRA
  network in the SS-CF invocation counter information element;
- d) in the q931InfoElement parameter, the Bearer capability information element with contents compatible with the SETUP message that established the call reference;
- e) in the q931InfoElement parameter, Low layer compatibility and High layer compatibility information elements, if available and with contents compatible with the SETUP message that established the call reference;
- f) in the q931InfoElement parameter, the User-user information element for the implicit service 1 request of the user-to-user signalling supplementary service, if available and with contents compatible with the SETUP message that established the call reference. For the explicit request of the user-to-user signalling supplementary service, see ETSI EN 300 195-1 [13];
- g) in the Last forwarding number parameter, the last forwarding number parameter.

The Last forwarding number parameter shall be one of the following choices:

- 1) "presentation allowed number", when the TETRA network allows to release the forwarding number to the forwarded-to user in which case the following information is included:
  - unknown party number parameter, if the numbering plan is unknown and where the last forwarding user number information is included within this parameter; or
  - public party number parameter, if the numbering plan is according to the ISDN numbering plan (Recommendation ITU-T E.164 [17]), indicating in the public type of number parameter either "international Number", "national number", or as a network provider option the value "unknown". The public number digits parameter shall contain the last forwarding number information.
- 2) "presentation Restricted", when the TETRA network does not allow to release the forwarding number to the forwarded-to user; or
- 3) "number not available due to interworking", if the number is not available due to interworking; or
- 4) "presentation restricted number", when the TETRA network does not allow to release the forwarding number to the forwarded-to user, in which case the following information is included:
  - unknown party number parameter, if the numbering plan is unknown and where the last forwarding number information is included within this parameter; or
  - public party number parameter, if the numbering plan is according to the ISDN numbering plan (Recommendation ITU-T E.164 [17]), indicating in the public type of number parameter either "international number", "national number", or as a network provider option the value "unknown". The public number digits parameter shall contain the last forwarding number information.
- NOTE 1: The condition "when the TETRA network allows to release the forwarding number to the forwarded-to user" is controlled by the equivalent within the TETRA network of the subscription option "forwarding number is released to the forwarded-to user".
- NOTE 2: "Compatible" in the above text means that the contents are identical, unless a DSS1 protocol procedure has occurred that alters this information, e.g. fallback within either the bearer capability or high layer compatibility selection.

In addition, the Call Forwarding invoke component may contain in the subscription Option parameter, the value of subscription option "calling user is notified of forwarding". If this parameter is not included the network will assume "no notification".

The public network should act immediately on the call forwarding invocation request and should perform call forwarding towards the indicated address.

The public network will use the information received in the Call Forwarding invoke component, and the information stored in the network in order to generate the forwarding call.

Depending on a network provider option, two cases exist:

- the public network shall retain the call to the TETRA network until the forwarded-to user is alerting or has answered (i.e. alerting has not been indicated). The network shall inform the served user that call forwarding is being invoked by sending a FACILITY message containing a Facility information element with the Call Forwarding return result component and shall continue to offer the call to the served user. When an alerting or answer indication has been received from the forwarded-to network, the public network shall clear the call towards the TETRA network by sending a DISCONNECT message with the Cause information element indicating cause #31 "normal, unspecified";
- NOTE 3: The forwarding network will send the notification information to the calling network when it receives an alerting indication from the forwarded-to network.
- the public network shall clear the call towards the TETRA network on acceptance of the forward request by sending a DISCONNECT message containing a Facility information element with a Call forwarding return result component and with the Cause information element indicating cause #31 "normal, unspecified".
- NOTE 4: The forwarding network will send the notification information to the calling network when the forwarding operation to the forwarded-to network is invoked.

## B.1.6.2 Exceptional procedures

If the public network cannot accept the call forwarding invocation request from the TETRA network, it should use a rejection cause:

- "not subscribed", if (for a given ISDN number or for the whole access) the requested call forwarding supplementary service has not been subscribed to for the indicated basic service;
- "not available", if the requested call forwarding supplementary service is not available for the indicated basic service:
- "supplementary service interaction not allowed", if the provision of the call forwarding supplementary service activation is precluded by a procedure within clause 5 of ETSI EN 300 195-1 [13];
- "resource unavailable", if the resources required to perform adequately the requested call forwarding supplementary service are not available;
- "invalid forwarded-to user number", if the indicated forwarded-to number cannot be accepted;
- "special service number", if the indicated forwarded-to number identifies a special service number (e.g. police, emergency, operator) and forwarding is prohibited to this special service number;
- "forwarding to served user number", if the indicated forwarded-to number is identical to the ISDN number identifying the served user;
- "number of forwarding exceeded", if the limit on the number of forwarding has already been reached.

Subsequent procedures for the public and TETRA network are according to normal call handling procedures as described in clause 5 of ETSI EN 300 403-1 [12] for public ISDN and ETSI EN 300 392-3-2 [6] for TETRA network.

The TETRA network, on receiving a reject component, shall take no action, and remain in the same state as before the Call Forwarding invoke component was sent and wait further signalling.

If the public network receives a reject component from the TETRA network, it shall take no protocol action but wait for further signalling.

If the public network provider option "served user call retention on invocation of forwarding" is "retain call until alerting begins at the forwarded-to user" and if the call to the forwarded-to user fails (e.g. due to NDUB), no specific protocol action shall be taken towards the TETRA network. Normal call clearing procedures towards the forwarded-to user shall continue to apply.

## B.1.7 Procedures where a call from the public ISDN to the TETRA network is forwarded by the public ISDN

These procedures are applied where the TETRA network wishes to forward all incoming calls, or all incoming calls for a specific basic service, for that TETRA network user to an alternative destination in the public ISDN.

For activation, deactivation and interrogation of the call forwarding supplementary services at the T reference point, the procedures of clause 9.1 of ETSI EN 300 207-1 [16] shall apply except that the activation and deactivation shall only be applicable for the whole TETRA network. All activation and deactivation requests not containing the indication "for all numbers" shall be rejected by sending an appropriate return error component to the TETRA network as specified in clause 10.2.2.2 of ETSI EN 300 196-1 [14].

For invocation and operation of the forwarding supplementary services at the T reference point, the procedures of clause 9.2.4 of ETSI EN 300 207-1 [16] shall apply except that, if the forwarding user has subscribed to the direct dialling in supplementary service the forwarding network shall include the Called party number information element containing the called user's number in the FACILITY message. In the Called party number information element the type of number shall be set to "international", "national", "subscriber" or "unknown", and the numbering plan identification shall be set to "ISDN numbering plan (Recommendation ITU-T E.164 [17])" or "unknown". The called party number information shall be indicated in the number digits field.

# B.2 SS-CF Impact of interworking with non-ISDNs

# B.2.1 Impact of interworking on incoming calls

When interworking with another network which supports equivalent supplementary services, the Incoming gateway SwMI may provide conversion between the signalling specified in the present document and the signalling protocol of the other network.

# B.2.2 Impact of interworking on outgoing calls

When interworking with another network which supports equivalent supplementary services, the outgoing gateway SwMI may provide conversion between the signalling specified in the present document and the signalling protocol of the other network.

# Annex C (normative): SS-CF profile for mobility management

# C.1 Profile exchange

The SS-CF profile exchanges shall take place as defined in ETSI EN 300 392-3-5 [15].

### C.2 Profile definitions

# C.2.1 General on SS-CF profiles

This annex defines ISI profiles for SS-CF. If there is any conflict between this annex and ANF-ISIMM ETSI EN 300 392-3-5 [15], then the latter shall apply.

#### C.2.2 PDU definitions

#### C.2.2.1 SS-PROFILE REJECT PDU

The SS-PROFILE REJECT PDU shall be used to reject the invoked SS-profile update service. It shall be encoded as specified in table C.1.

Direction: visited SwMI MM to home SwMI MM.

Response to: SS-PROFILE UPDATE.

Response expected: none.

Table C.1: Contents of SS-PROFILE REJECT PDU

Information element	Length	Туре	C/O/M	Remark
PDU type	6	1	M	
ANF-ISIMM invoke id	16	1	M	
SSI (ISSI or GSSI)	24	1	M	
Profile rejection cause	4	1	M	
Recovery	1	1	M	
Proprietary		3	0	

#### C.2.2.2 SS-PROFILE UPDATE PDU

The SS-PROFILE UPDATE PDU shall be used to invoke the SS-profile update service across the ISI. It shall be encoded as specified in table C.2.

Direction: home SwMI MM to visited SwMI MM.

Response to: none.

Response expected: PROFILE UPDATE RESPONSE.

Table C.2: Contents of SS-PROFILE UPDATE PDU

Information element	Length	Туре	C/O/M	Remark
PDU type	6	1	М	
ANF-ISIMM invoke id	16	1	М	
SSI (ISSI or GSSI)	24	1	М	
Following conditional element(s) present	1	1	М	
MNI (of the individual subscriber or of the group)	24	1	С	Note 1
MNI (of the visited SwMI MM)	24	1	С	Note 1
Profile type (individual/group)	1	1	М	
Recovery	1	1	М	
Number of SS-migration profiles	6	1	М	
SS-migration profiles (original)	variable		С	Note 2
Proprietary		3	0	

NOTE 1: The element shall be present if the value of preceding "Following conditional element(s) present" is "Present", otherwise the element shall be omitted.

NOTE 2: The element shall be repeated as indicated by the Number of SS-migration profiles information element. Each element shall contain the information of one original SS-migration profile.

#### C.2.2.3 SS-PROFILE UPDATE RESPONSE PDU

The SS-PROFILE UPDATE RESPONSE PDU shall be used to report the successful outcome of the SS-profile update service and it shall be encoded as specified in table C.3.

Direction: visited SwMI MM to home SwMI MM.

Response to: PROFILE UPDATE.

Response expected: none.

Table C.3: Contents of SS-PROFILE UPDATE RESPONSE PDU

Information element	Length	Туре	C/O/M	Remark
PDU type	6	1	М	
ANF-ISIMM invoke id	16	1	М	
SSI (ISSI or GSSI)	24	1	М	
Profile type	1	1	М	
Recovery	1	1	М	
Number of not supported SSs	6	1	М	
Not supported SS	6	1	С	Note 1
Number of SS-migration profiles	6	1	М	
SS-migration profile (temporary)	variable		0	Note 2
Proprietary		3	0	

NOTE 1: The element shall be present as many times as indicated by the element "Number of not supported SSs".

NOTE 2: The element shall be repeated as indicated by the Number of SS-migration profiles information element. Each element shall contain information on one temporary SS-migration profile.

### C.2.3 Information element definitions

# C.2.3.1 Basic migration profile info

The Basic migration profile info information element shall indicate whether the visited SwMI MM has accepted the original basic migration profile as received or whether the visited SwMI MM has created a new temporary migration profile.

NOTE: If created, the temporary migration profile will be sent to the home SwMI MM.

The basic migration profile information element shall be encoded as specified in table C.4.

Table C.4: Basic migration profile info information element contents

Information element	Length	Value	Remark
Basic migration profile info	1	0	Accepted as received
		1	Redefined by the visited SwMI MM

### C.2.3.2 Individual basic migration profile (original and temporary)

The encoding of the individual basic migration profile (original and temporary) information element shall be as defined in table C.5.

Table C.5: Individual basic migration profile (original and temporary) contents

Information element	Length	Type	C/O/M	Remark
Profile status	2	1	М	
Point-to-point call service	2	1	М	
Point-to-multipoint call service	2	1	М	
Point-to-multipoint acknowledged call service	2	1	М	
Point-to-multipoint broadcast service	2	1	М	
Speech service	5	1	М	
Circuit mode unprotected data service	2	1	М	
Circuit mode protected (low) data service	2	1	М	
Circuit mode protected (high) data service	2	1	М	
Interleaving depth	5	1	М	
Duplex service	2	1	М	
IP service	2	1	М	
Authentication service	2	1	М	
OTAR SCK generation service	2	1	М	
OTAR SCK delivery service	2	1	M	
Al encryption state list	5	1	С	Note 1
End-to-end encryption service	2	1	М	
Number of SS-information	6	1	M	
SS-information SS-information	8	1	С	Note 2
SS-information response	8	1	С	Note 3
Default SS-information	2	2	0	
SDS profile	6	2	0	
Advanced link service	2	2	0	
Maximum number of time slots	3	2	0	
Call time-out timer (T310)	4	2	0	
Call time-out set-up phase timer (T301)	3	2	0	
Group information	variable		С	Note 4
Proprietary		3	0	

- NOTE 1: The information element shall indicate:
  - all supported states when the Profile status is "Profile update" or "Profile replacement";
  - the selected state when the Profile status is "Profile Response".
- NOTE 2: The information element shall be conditional on Profile status as follows:
  - "Profile Response": element shall be present;
  - "Profile update" or "Profile replacement": element shall not be present.
- NOTE 3: The element shall appear as many times as indicated by the element "Number of SS-information".
- NOTE 4: The "group information" information element may be repeated inside the type 3 element up to the length of the type 3 information element as sets as defined in clause 33.2.87 of ETSI EN 300 392-3-5 [15]. There may be also multiple type 3 information elements, if the maximum length of type 3 elements would otherwise be exceeded.

#### C.2.3.3 Profile type

The Profile type information element shall indicate whether the migration or SS-migration profile is for an individual subscriber or for a group. It shall be encoded as specified in table C.6.

Table C.6: Profile type information element contents

Information element	Length	Value	Remark
Profile type	1	02	Individual subscriber
		12	Group

#### C.2.3.4 Profile status

The Profile status information element shall specify the type of the basic migration profile or that of the original SS-migration profile (given in one SS-migration profile request element). If the original or the temporary migration profile is part of the migration service or the first group attachment service, the value shall be "Replacement". It shall be encoded as specified in table C.7.

Table C.7: Profile status information element contents

Information element	Length	Value	Remark
Profile status	2	002	Profile Replacement
		012	Profile Update
		102	Profile Response
		112	Reserved

#### C.2.3.5 SS-information

The SS-information information element shall indicate if a supplementary service should be supported for the individual subscriber or for the group in the visited SwMI. The SS-information element shall refer to a given supplementary service as indicated by the SS-type information sub-element. It shall be encoded as specified in table C.8.

Table C.8: SS-information information element contents

Information sub-element	Length	Type	C/O/M	Remark
SS-type	6	1	M	SS-CF (see note)
SS-status	2	1	М	
NOTE: At this point, a generic SS-CF is used and not a specific SS-CF instance.				

## C.2.3.6 SS-information response

The SS-information response information element shall indicate if a supplementary service is supported or not for the individual subscriber or for the group in the visited SwMI MM. The SS-information element shall refer to a given supplementary service as indicated by the SS-type information sub-element. It shall be encoded as specified in table C.9.

Table C.9: SS-information response information element contents

Information sub-element	Length	Туре	C/O/M	Remark
SS-type	6	1	М	SS-CF
SS-response status	2	1	М	

#### C.2.3.7 SS-migration profile (original)

The SS-migration profile (original) information element shall define one original migration profile of a supplementary service for an individual subscriber or for a group. The element shall be sent from the home SwMI MM to the visited SwMI MM. It shall indicate the home SwMI MM's preference contents for the profile. It shall be encoded as specified in table C.10.

Table C.10: SS-migration profile (original) information element contents

Informa	tion sub-element	Length	Туре	C/O/M	Remark
SS-type		6	1	M	SS-CF (see note 1)
Profile sta	atus	2	1	M	
SS-ISI-PF	ROFILE		3	0	Note 2
NOTE 1: If the receiving SwMI MM does not understand the SS-type then it shall ignore the SS-ISI-PROFILE.					
NOTE 2: The contents of SS-ISI-PROFILE shall be as defined, if applicable, for the supplementary service.					

#### C.2.3.8 SS-migration profile response (temporary)

The SS-migration profile (temporary) information element shall define one original migration profile of a supplementary service for an individual subscriber or for a group. The element shall be sent from the visited SwMI MM to the home SwMI MM. It shall indicate the profile that shall be used for the individual subscriber or for the group in the visited SwMI. It shall be encoded as specified in table C.11.

Table C.11: SS-migration profile (temporary) information element contents

Information sub-element	Length	Туре	C/O/M	Remark
SS-type	6	1	M	SS-CF (see note 1)
SS-profile response status	2	1	M	
SS-ISI-PROFILE		3	0	Note 2

NOTE 1: If the receiving SwMI MM does not understand the SS-type then it shall ignore the SS-ISI-PROFILE.

NOTE 2: The contents of SS-ISI-PROFILE shall be defined, if applicable, for the supplementary service in each supplementary service subpart of ETSI EN 300 392-2 [1].

## C.2.3.9 SS-profile response status

The SS-profile response information element shall specify the relationship between the original SS-migration profile (received in the SS-profile update\_ind) and the created SS-migration profile. It shall be encoded as specified in table C.12.

Table C.12: SS-profile response status information element contents

Information element	Length	Value	Remark
SS-profile response status	2	002	Original SS-migration profile accepted as received
		012	Original SS-migration profile redefined, contents not sent to the home SwMI MM
		102	Original SS-migration profile redefined, contents sent to the home SwMI MM
		112	Creation of the SS-migration profile failed

## C.2.3.10 SS-profile update indicator

The SS-profile update indicator information element shall indicate whether the SS-migration profiles are exchanged as part of the migration or group attachment service. If sent as part of the migration service, the parameter shall also indicate if they are sent before or after the final migration approval (MIGRATION RESPONSE PDU). It shall be encoded as specified in table C.13.

Table C.13: SS-profile update indicator information element contents

Information sub-element	Length	Value	Remark		
SS-profile update indicator	2	002	Not applicable		
		O1 <sub>2</sub> Sent before final migration approval or			
			Sent as part of group attachment		
		102	Sent after final migration approval (see note)		
		112	Reserved		
NOTE: The value "10 <sub>2</sub> " is not applicable for groups.					

#### C.2.3.11 SS-response status

The SS-response status information element shall indicate whether a supplementary service is supported or not in the visited SwMI MM. It shall be encoded as specified in table C.14.

Table C.14: SS-response status information element contents

Information sub-element	Length	Value	Remark
SS-response status	2	002	Not supported
		012	Supported
		102	Reserved
		112	Reserved

#### C.2.3.12 SS-status

The SS-status information element shall indicate whether a supplementary service should or should not be supported in the visited SwMI MM. It shall be encoded as specified in table C.15.

Table C.15: SS-status information element contents

Information sub-element	Length	Value	Remark	
SS-status	2	002	Not supported	
		012	Supported, with original SS-migration profile	
		102	Supported, without original SS-migration profile	
		112	Reserved	

## C.2.3.13 SS-type

SS-type information element shall specify the TETRA supplementary service as defined in ETSI EN 300 392-9 [4], clause 8.1.

## C.2.3.14 SS-CF profiles

#### C.2.3.14.1 SS-CF migration original profile

SS-CF original migration profile information element is actually an ANF-ISIMM information element, sent by the SS-CF served user home SwMI to the served user visited SwMI.

SS-CF original migration profile shall contain the information elements as specified in table C.16.

Table C.16: SS-CF original migration profile information element content

Information element	Length	Type	C/O/M	Value	Remarks
SS-Type	6	1	М		SS-CF
SS-CF provided	1	1	М	1	Not provided
				0	Provided, note 1
Forwarding types for voice calls	4	1	С		Note 2
					Defined in clause 5.2.2.11
Forwarding types for circuit mode data	4	1	С		Note 2
					Defined in clause 5.2.2.11
Forwarding types for	4	1	С		Note 2
					Defined in clause 5.2.2.11
Forwarding types for STATUS	4	1	С		Note 2
					Defined in clause 5.2.2.11

NOTE 1: If SS-CF is provided, at least one forwarding type shall be provided.

NOTE 2: This information element shall be present only if the SS-CF provided information element is set to "provided".

#### C.2.3.14.2 SS-CF served user migration information PDU

The SS-CF served user migration information PDU is sent by the served user home SwMI to the served user visited SwMI to provide all parameters needed to activate SS-CF in the served user visited SwMI. Since it is assumed that migration happens while the served user is not involved in a call, there is no need to provide the states of the SS-CF procedure in the SS-CF migration information.

For each served user, there is at most eight different combinations of call forwarding types and basic service since for a given forwarding type e.g. CFB, there is the need to define at most two set of numbers, one for speech and one for data, both sets could be identical in which case, only one set of number will be used for all basic services.

At the time of the migration, the SS-CF invocation counter is not involved since there is no call in progress.

The fact that the served user may also be either a potential forwarded-to user or a potential calling user needs not be reported in the migration profile.

SS-CF Served user migration information PDU shall contain the SS-CF information elements described in table C.17.

Table C.17: SS-CF Served user migration information PDU contents

Information element	Length	Туре	C/O/M	Remark
SS type	6	1	М	SS-CF
Number of call forwarding types	2	1	М	
Call forwarding type	2	1	М	Note 6
SS-CF status	5	1	М	Activated/deactivated, note 5
Basic service information	2	1	М	Note 5
Forwarded-to user short number address	8	1	С	Notes 2 and 5
Forwarded-to user SSI	24	1	С	Notes 2 and 5
Forwarded-to user extension	24	1	С	Notes 2 and 5
External number length indicator	5	1	С	Notes 2 and 5
External subscriber number	variable	1	С	Notes 2 and 5
Address type of served user	2	1	М	Note 5
Served user short number address	8	1	С	Notes 1 and 5
Served user SSI	24	1	С	Notes 1 and 5
Served user extension	24	1	С	Notes 1 and 5
Activation by served user	1	1	М	Note 5
Authorization of activation by served user when outside his home SwMI	1	1	М	Notes 5 and 7
Address type of authorized user	2	1	С	Notes 4 and 5
Authorized user short number address	8	1	С	Notes 3 and 5
Authorized user SSI	24	1	С	Notes 3 and 5
Authorized user extension	24	1	С	Notes 3 and 5
Authorized user status	1	1	С	0 disabled
				1 enabled

- NOTE 1: Shall be selected as defined by the information element address type of served user.
- NOTE 2: Shall be selected as defined by the information element address type of the forwarded-to user.
- NOTE 3: Shall be selected as defined by the information element address type of the authorized user.
- NOTE 4: Shall be present in case of activation by user different from served user.
- NOTE 5: May be repeated for each call type.
- NOTE 6: Only one type at a time.
- NOTE 7: Home SwMI of served user allows served user to modify his profile while outside his home SwMI.

#### C.2.3.14.3 Number of Call forwarding types information element content

The Number of Call forwarding types information element shall indicate the number of different call forwarding types associated to the served user. It shall be encoded as specified in table C.18.

Table C.18: Number of Call forwarding Types information element

Information sub-element	Length	Value	Remark			
Number of Call forwarding Types	2	002	1 (see note)			
		012	2			
		102	3			
		112	4			
NOTE: At least one type is associ	OTE: At least one type is associated; if none no migration profile for SS-CF needs to be used.					

# Annex D (informative): Specification and Description Language (SDL) representation of procedures

This annex is reserved for presenting procedures using SDL. Currently the protocols are using only a single state and the SDL presentation would add only little value.

# Annex E (informative): Bibliography

- ETSI EN 300 392-1: "Terrestrial Trunked Radio (TETRA); Voice plus Data (V+D); Part 1: General network design".
- Recommendation ITU-T Q.931: "SDN user-network interface layer 3 specification for basic call control".
- ISO 11572: "Information technology Telecommunications and information exchange between systems Private Integrated Services Network Circuit mode bearer services Inter-exchange signalling procedures and protocol".
- ECMA-225: "Private Integrated Services Network (PISN) Inter-Exchange Signalling Protocol Transit Counter Additional Network Feature (QSIG-TC)".

# Annex F (informative): Change Requests

The present document implements change requests as defined in table F.1.

NOTE: The standards version indicates the baseline version.

**Table F.1: Change requests** 

No	CR version	Standard Version	Clauses affected	Title	CR Status
001	10	V1.1.1	4.2	Missing option in the served user service primitives	WG3 approved 090507
002	11	V1.1.1	4.3, 5.2.2.16, 5.4.1.2.1, 5.4.3.2.2	Reject cause values	WG3 approved 090507
003	10	V1.2.0	5.8	SDS and CFU interaction	WG3 approved 110908
004	10	V1.2.0	5.2.2.6	SS-LE PDU type for INTERROGATE2 ACK	WG3 approved 110407
005	10	V1.2.0	5.2.1.3	DEACTIVATE PDU Note 1 double negation correction	WG3 approved 110908
006	10	V1.3.1	4.2, 4.2.3, 4.2.4, 4.2.17, 4.2.18, 4.2.19, 4.2.20, 4.2.21, 4.2.22, 4.3, 5.2.1.1, 5.2.1.2, 5.2.1.3, 5.2.1.4, 5.2.1.19, 5.2.1.20, 5.2.1.21, 5.2.1.22, 5.2.1.23, 5.2.1.24, 5.2.2.10a, 5.2.2.10, 5.2.2.10a, 5.2.2.10b, 5.2.2.10c, 5.2.2.11, 5.2.2.11a, 5.2.2.15a, 5.2.2.11a, 5.2.2.15a, 5.2.2.11a, 5.2.2.15a, 5.2.2.15, 5.4.1.1, 5.4.1.2, 5.4.1.2, 5.4.1.2.1, 5.4.1.2, 5.4.1.2.1, 5.4.1.2.2, 5.4.1.3.1, 5.4.1.3.2, 5.4.1.8.1, 5.4.1.8.1, 5.4.1.8.2, 5.4.1.9, 5.4.1.9.1, 5.4.1.9.2, 5.4.3.1.1, 5.4.3.1.2, 5.4.3.1.3, 5.4.3.1.6, 5.4.3.1.7, 5.4.3.2.1, 5.4.3.2.2, 5.4.3.2.3, 5.4.3.2.5, 5.4.3.2.6	Addition of parameterise	WG3 approved 140401
007	01	V1.3.1		Removal of unused information elements	REJECTED (merged to CR006)

No	CR version	Standard Version	Clauses affected	Title	CR Status
008	02	V1.3.5	3.1, 4.2, 4.2.3, 4.2.5, 4.2.6, 4.2.7, 4.2.8, 4.2.11, 4.2.12, 4.2.14, 4.2.16, 4.2.22, 4.3, 5.2.1.1, 5.2.1.2, 5.2.1.3, 5.2.1.4, 5.2.1.5, 5.2.1.6, 5.2.1.7, 5.2.1.8, 5.2.1.10, 5.2.1.16, 5.2.1.7, 5.2.1.19, 5.2.1.21, 5.2.1.22, 5.2.1.24, 5.2.2.2, 5.2.2.2a (new), (new), 5.2.2.10, 5.2.2.2.10, 5.2.2.10, 5.2.2.10, 5.2.2.10, 5.2.2.10, 5.2.2.10, 5.2.2.10, 5.2.2.10, 5.2.2.10, 5.2.2.10, 5.2.2.10, 5.2.2.10, 5.2.2.10, 5	Corrections	WG3 approved 26.1.2015
009	01	V1.3.5		Combining management of SDS and Status	REJECTED
010	01	V1.3.5	4.1, 4.2, 4.3, 5.2.1.3, 5.2.1.4, 5.2.1.5, 5.2.1.6, 5.2.1.7, 5.2.1.8, 5.2.1.12, 5.2.1.13, 5.2.1.16, 5.2.1.18, 5.2.2.5, 5.2.2.7, 5.2.2.10, 5.2.2.10b, 5.2.2.11, 5.2.2.16, 5.2.2.17, 5.4.3.1.5, 5.6.9, 5.8, C.2.3.14.1	Split management of SDS and STATUS	WG3 approved 20.1.2016

# History

Document history					
V1.1.1	July 2003	Publication			
V1.2.1	July 2010	Publication			
V1.3.1	April 2012	Publication			
V1.4.0	April 2016	EN Approval Procedure	AP 20160712:	2016-04-13 to 2016-07-12	
V1.4.1	July 2016	Publication			